FUND UPDATE YOUR INVESTMENT PERFORMANCE







CONTENTS



🖫 Market Outlook 🔓 Fund Performance 📲 Contents 🗳 Individual Funds 🗳 Group Funds 🚮 < 🔪 🖂

INDIVIDUAL FUNDS

Click on the Fund Name for details

MARKET OUTLOOK	2	KOTAK GUARANTEED GROWTH FUND (ULIF-013-27/06/03-GRTGWTFND-107)	26
FUND PERFORMANCE OF ULIP FUNDS	7	KOTAK GUARANTEED BALANCED FUND (ULIF-010-27/06/03-GRTBALFND-107)	27
PRODUCT - FUND MATRIX	10	PENSION CLASSIC OPPORTUNITIES FUND (ULIF-042-07/01/10-PNCLAOPFND-107)	28
CLASSIC OPPORTUNITIES FUND (ULIF-033-16/12/09-CLAOPPFND-107)	12	KOTAK PENSION OPPORTUNITIES FUND (ULIF-032-17/07/09-PNOPPFND-107)	29
FRONTLINE EQUITY FUND (ULIF-034-17/12/09-FRLEQUFND-107)	13	PENSION FRONTLINE EQUITY FUND (ULIF-044-11/01/10-PNFRLEQFND-107)	30
DYNAMIC FLOOR FUND II (ULIF-035-17/12/09-DYFLRFND2-107)	14	PENSION GUARANTEE FUND (ULIF-038-21/12/09-PNGRTFND-107)	31
BALANCED FUND (ULIF-037-21/12/09-BALKFND-107)	15	KOTAK PENSION GROWTH FUND (ULIF-030-07/01/09-PNGWTFND-107)	32
KOTAK OPPORTUNITIES FUND (ULIF-029-02/10/08-0PPFND-107)	16	KOTAK PENSION FLOOR FUND (ULIF-031-13/07/09-PNFLRFND-107)	33
KOTAK AGGRESSIVE GROWTH FUND (ULIF-018-13/09/04-AGRGWTFND-107)	17	PENSION FLOOR FUND II (ULIF-043-08/01/10-PNFLRKFND2-107)	34
GUARANTEE FUND (ULIF-048-05/02/10-GRTFND-107)	18	KOTAK PENSION BALANCED FUND (ULIF-011-27/06/03-PNBALFND-107)	35
MONEY MARKET FUND (ULIF-041-05/01/10-MNMKKFND-107)	19	PENSION BALANCED FUND II (ULIF-046-24/01/10-PNBALFND2-107)	36
KOTAK DYNAMIC GROWTH FUND (ULIF-012-27/06/03-DYGWTFND-107)	20	KOTAK PENSION BOND FUND (ULIF-017-15/04/04-PNBNDFND-107)	37
DYNAMIC FLOOR FUND (ULIF-028-14/11/06-DYFLRFND-107)	21	KOTAK PENSION GILT FUND (ULIF-008-27/06/03-PNGLTFND-107)	38
KOTAK DYNAMIC BALANCED FUND (ULIF-009-27/06/03-DYBALFND-107)	22	KOTAK PENSION FLOATING RATE FUND (ULIF-022-07/12/04-PNFLTRFND-107)	39
KOTAK DYNAMIC BOND FUND (ULIF-015-15/04/04-DYBNDFND-107)	23	PENSION MONEY MARKET FUND II (ULIF-039-28/12/09-PNMNMKFND-107)	40
KOTAK DYNAMIC GILT FUND (ULIF-006-27/06/03-DYGLTFND-107)	24	KOTAK ADVANTAGE MULTIPLIER FUND II (ULIF-026-21/04/06-ADVMULFND2-107)	41
KOTAK DYNAMIC FLOATING RATE FUND (ULIF-020-07/12/04-DYFLTRFND-107)	25	DISCONTINUED POLICY FUND (ULIF-050-23/03/11-DISPOLFND-107)	42

GROUP FUNDS

Click on the Fund Name for details

KOTAK GROUP DYNAMIC FLOOR FUNE (ULGF-015-07/01/10-DYFLRFND-107)	44	KOTAK GROUP SECURE CAPITAL FUND (ULGF-016-12/04/11-SECCAPFND-107)	50
KOTAK GROUP BALANCED FUND (ULGF-003-27/06/03-BALFND-107)	45	KOTAK GROUP SHORT TERM BOND FUND (ULGF-018-18/12/13-SHTRMBND-107)	51
KOTAK GROUP BOND FUND (ULGF-004-15/04/04-BNDFND-107)	46	KOTAK GROUP PRUDENT FUND (ULGF-019-04/07/17-KGPFFND-107)	52
KOTAK GROUP GILT FUND (ULGF-002-27/06/03-GLTFND-107)	47	ANNEXURE	53
KOTAK GROUP FLOATING RATE FUND (ULGF-005-07/12/04-FLTRFND-107)	48	DISCLAIMER	57
KOTAK GROUP MONEY MARKET FUND (ULGF-001-27/06/03-MNMKFND-107)	⁹ 49		

MARKET OUTLOOK

🖺 Market Outlook 🔓 Fund Performance 🔓 Contents 🗳 Individual Funds 🗳 Group Funds 🚮 🔇 🔪 🖂



Month Gone By - Markets

Month Gone By – Markets (period ended September 30, 2022)

Indian markets corrected by 3.7% m-o-m tracking global cues but remain the best performer globally. All sectors barring Pharma and FMCG ended the month in the red. 0&G and Real Estate were the worst-performing sectors. The INR continued to depreciate against the USD due to aggressive rate hikes in the US. INR depreciated by 2.5% m-o-m, reaching 81.76/USD in September. The 10y benchmark traded in a range of 7.1%-7.4% and eventually ending the month 22ps higher m-o-m at 7.4%. The 10y benchmark averaged 7.23% in August.

Inflation in US and UK remained elevated at 8.3% and 9.9% respectively in August, while EU registered 10% inflation in September. The US Fed undertook another 75bps rate hike as fed fund rate ranges between 3-3.25% currently. This was the third consecutive 75bps rate hike and 5th rate increase in 2022. US economy is now technically in recession with two consecutive quarters of contraction in GDP growth. However, labour market continues to remain tight with lowest unemployment in 50 years. Hence the Fed would continue to prioritize price stability-"Our overarching focus is using our tools to bring inflation back down to our 2 percent goal and to keep longer-term inflation expectations well anchored. Reducing inflation is likely to require a sustained period of below-trend growth, and there will very likely be some softening of labor market conditions".

On the domestic front, the RBI raised rates by 50bps at its September meeting, with the repo rate now at 5.9%. GDP forecast has been revised downwards by 30bps to 7% for FY23 while the MPC retained its average FY2023 headline projection at 6.7%.

Fear of recession in developed markets put downward pressure on crude oil prices as it touched USD 86/bbl as on end of September vs USD 93/bbl in August end. Tight supply conditions due to the on-going war and shift among European countries from gas to crude oil provides floor for oil prices. Gold ended September lower at USD 1,671/oz compared to USD 1,730/oz at the end of August.

	1 Month	1 Year	5 Year (CAGR)
Nifty	-3.7%	-3.0%	11.8%
NSE Midcap 50	-2.6%	0.7%	12.2%
Crisil Composite Bond Index	-0.4%	1.0%	6.4%
Gold(USD/oz)	-2.9%	-5.5%	5.3%
Brent Crude(USD/bbl)	-8.8%	12.0%	8.9%

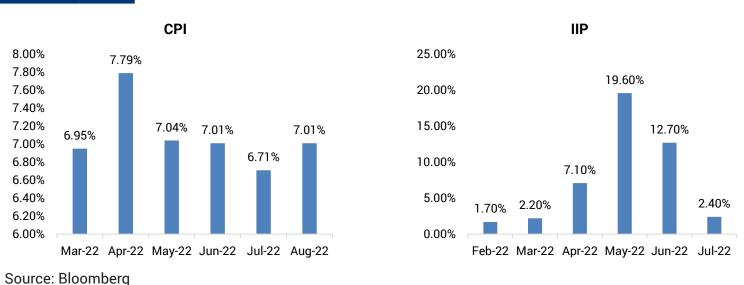
Source: Bloomberg

MARKET OUTLOOK



🖺 Market Outlook 🔓 Fund Performance 🔓 Contents 🗳 Individual Funds 🗳 Group Funds 🚮 🔇 🔪 🖂

Economy



Monetary Policy: The MPC voted with a 5-1 majority (Dr. Goyal voted for a 35 bps hike) to raise the repo rate by 50 bps to 5.9% while continuing to remain focused on the withdrawal of accommodation (Prof. Varma voted against this stance). Consequently, SDF and MSF rates increased to 5.65% and 6.15%, respectively. The MPC continued to express comfort with domestic growth while highlighting downside risks emanating from global factors, such as (1) the ongoing geopolitical tensions; (2) tightening global financial conditions; and (3) slowing external demand. Accordingly, the MPC revised down FY2023 real GDP growth to 7% (7.2% earlier). The MPC alluded to risks to inflation from the ongoing geopolitical tensions, but also expressed comfort with the recent moderation in commodity prices amid increasing recession risks. Taking into account the positive outlook for kharif output given the recent recovery in sowing, the risk of crop damage from excessive/unseasonal rains, uncertain outlook for crude oil prices and the incomplete pass-through of input costs to prices, the MPC retained its average FY2023 headline projection at 6.7%.

Borrowing Calendar: The central government has decided to borrow Rs 5.92tn (including Rs160 bn of sovereign green bonds) in H2FY23, marginally lower than the expected Rs 6.02 tn (H1FY23 gross borrowing was at Rs 8.29tn compared with the indicated amount of Rs 8.45tn). The net issuance for H2FY23 is expected to be around Rs 4.9tn versus Rs 3tn in H2FY22. The weekly dated securities auction size will be in the tranches of Rs 280-300bn (Rs 320-330bn in H1FY23), distributed across 20 weeks. The supply in the 10-year and 14-year segments, combined, is at 40% of the total H2FY23 compared with 37% in H1FY23.

CPI: August CPI inflation rose to 7.01% (July: 6.71%) led mainly by rising food prices. Sequentially, headline inflation increased by 0.5% (broadly at the same pace as July). Food and beverages inflation increased by 7.6% (July: 6.7%) led by vegetable prices, milk, cereals, fruits, and spices. Meanwhile, fuel and light inflation moderated to 10.8% (July: 11.8%) while it declined sequentially by 0.4% (July: +2% mom). August core inflation (CPI excluding food, fuel, pan, and tobacco)



Survey Contents Survey Contents Survey Contents Survey Contents Survey Contents Survey Contents Survey Contents

moderated marginally by 8 bps to 6.17% while increasing sequentially by 0.5% (July: 0.7% mom). Clothing and footwear remained broadly sticky at 9.91% (July: 9.85%) followed by household goods and services also broadly sticky at 7.53% (7.45%), and personal care and effects category increasing by 7% (6%).

IIP: July IIP growth moderated sharply by 2.4% (June: 12.7%) while declining sequentially by 2.7% (June: +0.5% mom). On a sectoral basis, manufacturing activity increased by 3.2% (June: 13%), and electricity production by 2.3% (16.4%), while mining activity fell by 3.3% (+7.8%). As per the use-based classification, most categories registered positive growths led by capital goods increasing by 5.8%, infrastructure goods by 3.9%, and intermediate goods by 3.6%. Only consumer non-durables segment declined by 2%.

CAD/BoP: CAD in Q1FY23 widened to US\$ 23.9bn (2.8% of GDP) (Q4FY22: US\$ 13.4bn), mainly due to the widening of the trade deficit to US \$68.6bn (Q4FY22: US\$ 54.5bn). However, CAD came in better than expected due to the upside surprise in services at US\$ 31bn. Net invisible inflows, accordingly, increased to a record quarterly high of US\$ 45bn (Q4FY22: US\$ 41bn). Capital account in Q1FY23 registered a surplus of US\$ 28bn (Q4FY22: (-) US\$ 2bn), mainly due to a sharp increase in banking capital to US\$ 19bn (Q4FY22: (-) US\$ 6bn), while ECBs flows turned negative. Consequently, BOP in Q1FY23 saw a surplus of US\$ 4.6bn (4QFY22: (-) US\$ 16bn).

CY Ending	Net FII Flows (\$ Billion)	Net FII Debt (\$ Billion)	Net DII Flows (\$ Billion)
CY 16	3.2	(6.4)	5.4
CY 17	7.8	23.0	14.1
CY 18	(4.4)	(6.9)	15.9
CY 19	14.4	3.7	6.0
CY 20	23.0	(14.1)	(4.8)
CY21	3.8	3.1	12.7
CY22YTD	(22.4)	(0.9)	32.1

FLOWS

Source: Bloomberg

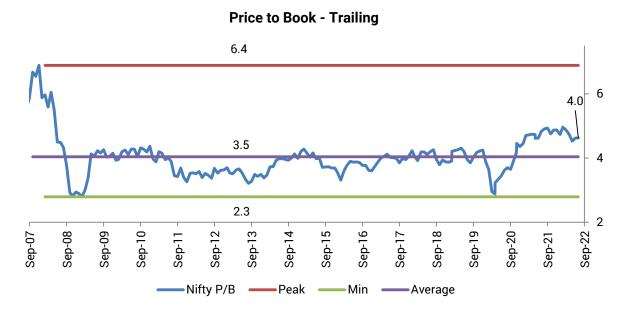
Deal flow picked up in September with 33 deals worth ~\$1.7bn executed. Key deals included Embassy Office Parks REIT (\$325mn) and HDFC Life Insurance (\$311mn).

FIIs were net sellers in the month of September 2022 to the tune of \$1.6bn while DIIs turned buyers at \$1.7bn. MFs have bought \$847mn till 23rd September 2022.



🖺 Market Outlook 📲 Fund Performance 🗳 Contents 🗳 Individual Funds 🗳 Group Funds 🚮 < 🔪 🖂

Equity Market Outlook



Source: NSE

- Economic recovery: India's economic recovery appears relatively better than developed and major developing economies. However, major economic parameters reveals a slow economic recovery on 3 year absolute CAGR basis. India's Q1FY23 GDP grew at 1.3% CAGR over last three years, despite growing 13.5% YoY basis. We believe this is due to weaker recovery in low-income household.
- Interest rate and Inflation: RBI has hiked repo rate by 50bps to 5.9% in recently concluded meeting in order to keep inflation under control. RBI has kept inflation expectation at 7.3% for Q2FY23 with moderation thereafter for subsequent quarters. However, GDP forecast has been revised downwards by 30bps to 7% for FY23. Government continue to thrust on supporting growth with keeping inflation under control.
- GST collections: Collection continues to inch higher on m-o-m basis with September month collection remains robust at Rs 1.48tn. GST collection for 6MFY23 grew at 13.8% on three year CAGR basis as collection has been robust in recent months and running at a rate higher than the government budgeted. Robust collection does provide room to government to cut down GST rate in case of demand slowdown due to high inflation.
- Volatile crude and energy prices: We believe volatility in crude oil prices are likely to remain for some more time. Recent decline in crude oil prices is positive for Indian economy as India is net importer. On the other hand, energy crises due to higher gas prices in Europe is opening up a lot of opportunities for Indian manufacturers in energy intensive sectors where European players are present.

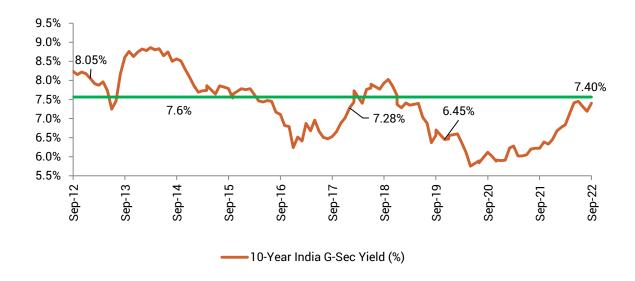
MARKET OUTLOOK



Survey Contents Survey Content

 Monsoon update: Rainfall at pan-India level is 7% more than normal level. However, uneven distribution of rains means several regions received deficient rainfall while others have seen normal-to-surplus overall showers during the season.





Source: Bloomberg

Movement in domestic market yields has been largely influenced by the seasonal flavour of index inclusion. The prospect of possible index inclusion provided strong support to domestic yields and to a large extent insulated them from the global volatilities. However, hopeful market participants have been left disappointed till now and the prospect of inclusion in this year appears incrementally fainter. This uncertainty has been weighing on yields.

On the global front, central banks continued with the hawkish rhetoric led by the US Fed. The Fed hiked policy rates by 75bps as it clearly spelt out that it is squarely focussed on bringing down inflation on a durable basis even if it means sacrificing growth and cooling the labour market. The firmly hawkish stance of the Fed has put immense pressure on global yields and currencies including the INR.

On the domestic front too, the RBI hiked policy rates by 50bps as it kept up its vigil on inflation and also help prop up the INR. The action of the RBI had been broadly anticipated by the market. Going forward, yields can be expected to trend lower as global narrative may turn soft with incremental macroeconomic data weakening. Sources of upside risks emanate from prolonged hawkish stance of Fed, adverse action of the OPEC+, and escalation of geopolitical conflicts.

FUND PERFORMANCE OF ULIP FUNDS



🔓 Market Outlook 🦉 Fund Performance 🦉 Contents 🔮 Individual Funds 🗳 Group Funds 🚮 🔇 🔪 🖂

Funds available with insurance plans launched on & post Sept. 1, 2010.

Returns As On 30th September 2022	Classic Opportunities Fund (AUM: ₹ 9,44,395.45 Lakhs)	Frontline Equity Fund (AUM: ₹ 1,51,126.80 Lakhs)	Dynamic Floor Fund II (AUM: ₹ 33,927.59 Lakhs)	Balanced Fund (AUM: ₹ 27,870.13 Lakhs)	Guarantee Fund (AUM: ₹ 526.46 Lakhs)	Kotak Dynamic Bond Fund (AUM: ₹ 1,60,651.43 Lakhs)	Kotak Dynamic Gilt Fund (AUM: ₹ 20,178.99 Lakhs)	Kotak Dynamic Floating Rate Fund (AUM: ₹ 2,120.72 Lakhs)	Money Market Fund (AUM: ₹ 61,188.24 Lakhs)	Discontinued Policy Fund (AUM: ₹ 61,145.28 Lakhs)
1 month	-2.7	-2.5	-0.9	-1.7	-1.6	-0.4	-0.4	0.3	0.4	0.4
3 months	10.5	10.8	3.3	6.9	3.2	1.5	1.6	1.2	1.2	1.1
6 months	-1.1	-1.0	-0.3	-0.3	-0.5	0.0	0.2	1.1	2.1	1.8
1 year	-2.3	-1.2	0.0	-0.3	-0.6	-0.1	0.1	2.1	3.7	2.5
2 years	23.7	26.0	5.9	15.2	12.6	2.6	2.4	2.8	3.5	3.3
3 years	14.9	16.6	1.9	10.9	8.1	5.3	4.9	3.9	4.0	3.7
4 years	13.3	14.2	4.3	10.7	7.4	7.8	7.6	5.2	4.7	4.4
5 years	10.9	12.2	3.7	9.1	7.2	6.1	6.0	4.7	5.1	4.7
6 years	11.7	12.6	4.6	9.3	7.5	6.2	6.1	5.0	5.3	4.9
7 years	12.1	12.7	5.6	9.7	7.7	7.0	7.0	5.4	5.6	5.2
10 years	13.9	14.0	6.1	10.9	7.6	7.7	7.7	6.8	6.5	6.2
Inception	12.3	11.9	6.0	9.9	7.6	8.1	7.2	6.8	6.6	6.5

Funds available with insurance plans launched Prior to Sept. 1, 2010.

Returns As On 30th September 2022	Kotak Opportunities Fund (AUM: ₹ 97,889.79 Lakhs)	Kotak Aggressive Growth Fund (AUM: ₹ 27,711.58 Lakhs)	Kotak Dynamic Growth Fund (AUM: ₹ 6,196.58 Lakhs)	Dynamic Floor Fund (AUM: ₹ 63,655.55 Lakhs)	Kotak Dynamic Balanced Fund (AUM: ₹ 1,797.18 Lakhs)
1 month	-2.8	-3.1	-2.0	-0.9	-2.0
3 months	10.3	10.9	8.5	3.0	6.0
6 months	-1.7	0.4	-0.8	-0.4	0.6
1 year	-3.3	-0.5	-0.2	-0.7	-0.6
2 years	22.9	24.2	20.2	5.1	12.2
3 years	14.2	15.0	13.1	1.5	8.6
4 years	12.5	12.7	12.3	4.0	9.1
5 years	10.1	11.2	10.3	3.4	7.8
6 years	11.0	11.6	10.7	4.3	8.2
7 years	11.3	11.7	10.9	5.4	8.8
10 years	13.2	13.3	12.3	5.8	10.3
Inception	15.5	15.1	13.8	7.6	12.1

Returns As On 30th September 2022	Kotak Guaranteed Growth Fund (AUM: ₹ 32,025.61 Lakhs)	Kotak Guaranteed Balanced Fund (AUM: ₹ 3,144.21 Lakhs)	Pension Classic Opportunities Fund (AUM: ₹ 2,026.59 Lakhs)	Kotak Pension Opportunities Fund (AUM: ₹133.02 Lakhs)	Pension Frontline Equity Fund (AUM: ₹ 591.43 Lakhs)	Pension Guarantee Fund (AUM: ₹1,998.14 Lakhs)
1 month	-0.7	-0.7	-2.6	-2.7	-2.0	-1.7
3 months	3.3	2.8	9.3	8.6	9.7	3.5
6 months	0.1	-0.1	2.7	0.7	2.0	-0.5
1 year	0.6	0.6	1.4	-1.3	1.1	-1.6
2 years	5.6	5.3	20.2	18.6	22.0	12.6
3 years	-0.6	0.8	12.4	12.2	14.1	8.5
4 years	2.1	3.5	11.4	11.0	12.5	7.7
5 years	2.1	3.1	9.4	9.0	10.9	7.5
6 years	3.5	4.2	10.5	10.0	11.4	7.7
7 years	4.7	5.4	11.0	10.4	11.7	7.9
10 years	6.9	7.1	13.2	12.5	13.4	7.7
Inception	10.5	10.0	12.0	11.2	11.9	7.3

FUND PERFORMANCE OF ULIP FUNDS



🔓 Market Outlook 🔓 Fund Performance 🔓 Contents 🔓 Individual Funds 🔓 Group Funds 🚮 < 🔪 🖂

Funds available with insurance plans launched Prior to Sept. 1, 2010.

Returns As On 30th September 2022	Kotak Pension Growth Fund (AUM: ₹ 226.86 Lakhs)	Kotak Pension Floor Fund (AUM: ₹ 228.93 Lakhs)	Pension Floor Fund II (AUM: ₹865.20 Lakhs)	Kotak Pension Balanced Fund (AUM: ₹ 4,051.03 Lakhs)	Pension Balanced Fund II (AUM: ₹ 64.11 Lakhs)	Kotak Pension Bond Fund (AUM: ₹ 714.39 Lakhs)	Kotak Pension Gilt Fund (AUM: ₹ 181.30 Lakhs)	Kotak Pension Floating Rate Fund (AUM: ₹68.97 Lakhs)	Pension Money Market Fund II (AUM: ₹ 237.71 Lakhs)
1 month	-0.4	-0.1	-0.2	-0.7	-1.2	-0.2	0.0	0.2	0.4
3 months	2.5	4.2	3.2	2.4	5.2	1.8	1.8	0.9	1.1
6 months	0.7	1.5	1.1	0.0	0.7	-0.2	0.5	0.6	1.9
1 year	1.8	4.1	2.8	0.4	2.1	1.1	1.8	1.8	3.3
2 years	4.7	7.2	6.2	4.1	10.9	3.4	3.5	2.7	2.9
3 years	-1.5	2.3	1.7	0.1	9.0	5.8	5.2	3.8	3.5
4 years	1.5	4.5	4.3	2.9	9.1	8.1	7.8	5.1	4.3
5 years	1.6	3.8	3.7	2.6	7.8	6.3	6.2	4.7	4.7
6 years	3.0	4.7	4.6	3.8	8.3	6.4	6.2	5.0	5.1
7 years	4.3	5.7	5.6	5.0	8.9	7.2	7.1	5.4	5.4
10 years	6.5	6.1	6.1	6.8	10.3	7.8	7.8	6.8	6.4
Inception	7.9	5.8	6.0	9.9	9.4	8.1	7.4	6.8	6.5

FUND PERFORMANCE OF ULIP FUNDS



🖺 Market Outlook 🔓 Fund Performance 🔓 Contents 🔓 Individual Funds 🔓 Group Funds 🚮 < 🔪 🖂

KOTAK GROUP PLANS

Returns As On 30th September 2022	Kotak Group Dynamic Floor Fund (AUM: ₹ 428.61 Lakhs)	Kotak Group Balanced Fund (AUM: ₹ 1,45,555.86 Lakhs)	Kotak Group Bond Fund (AUM: ₹ 2,45,568.97 Lakhs)	Kotak Group Gilt Fund (AUM: ₹12,048.02 Lakhs)	Kotak Group Floating Rate Fund (AUM: ₹ 10,180.50 Lakhs)	Kotak Group Money Market Fund (AUM:₹3.57 Lakhs)	Kotak Group Secure Capital Fund (AUM: ₹ 56,469.13 Lakhs)	Kotak Group Prudent Fund (AUM: ₹ 23,139.62 Lakhs)
1 month	-0.3	-1.6	-0.4	-0.3	0.4	-0.1	-0.4	-0.8
3 months	1.8	7.1	1.6	1.9	1.3	-0.2	1.6	3.2
6 months	0.1	-0.1	0.3	0.5	1.3	0.4	0.2	0.5
1 year	1.0	0.1	0.4	0.6	2.6	0.6	0.2	0.3
2 years	3.6	16.0	3.1	2.7	3.3	6.0	2.9	6.7
3 years	1.4	12.1	5.9	5.2	4.3	9.0	5.7	7.3
4 years	4.0	11.9	8.3	7.9	5.6	7.4	8.1	n.a
5 years	3.5	10.1	6.6	6.2	5.2	6.9	6.4	n.a
6 years	4.3	10.3	6.7	6.3	5.5	6.5	6.6	n.a
7 years	5.3	10.6	7.5	7.2	5.9	6.4	7.3	n.a
10 years	6.0	11.7	8.2	8.0	7.3	n.a	8.0	n.a
Inception	5.8	12.8	8.6	7.5	7.2	6.9	8.4	8.8

KOTAK FIXED MATURITY PLANS

Returns As On 30th September 2022	Kotak Group Short Term Bond Fund (AUM:₹46,024.53 Lakhs)
1 month	0.0
3 months	1.2
6 months	0.6
1 year	1.6
2 years	3.1
3 years	4.6
4 years	6.1
5 years	5.5
6 years	5.8
7 years	n.a
10 years	n.a
Inception	6.2

KOTAK PRIVILEDEGE ASSURANCE PLANS

Returns As On 30th September 2022	Kotak Advantage Multiplier Fund II (AUM: ₹ 0.44 Lakhs)
1 month	-0.7
3 months	0.7
6 months	-1.7
1 year	-2.7
2 years	-0.7
3 years	0.6
4 years	2.2
5 years	1.8
6 years	2.1
7 years	2.3
10 years	3.3
Inception	4.1

Returns less than or equal to a year are absolute. Returns greater than a year are compounded annualised.

NO. OF FUNDS MANAGED BY FUND MANAGER								
Sr No.	Fund Manager	Equity	Debt	Balanced				
1	Manoj Bharadwaj	7	15	18				
2	Hemant Kanawala	5	NA	9				
3	Rohit Agarwal	2	NA	9				

Mr. Manoj Bharadwaj – Debt Fund Manager

Mr. Manoj Bharadwaj has over 18 years of experience in financial markets. Prior to joining Kotak Life in March 2022, he worked with ICICI Bank for over 15 years. Over the past decade, he was involved in trading various instruments in the fixed income space. At Kotak Life, his key responsibilities include management of fixed income portfolios in Unit Linked portfolios. He has completed his B.Com from Mumbai University and MMS in Finance from SIES College of Management Studies.

Mr. Hemant Kanawala – Head Equities

Mr. Kanawala has over 24 years of experience in capital markets, of which 19 years has been with Kotak Group. While in Kotak he has managed Funds in PMS, Offshore and Life Insurance

Mr. Kanawala has done PGDBM, IIM Lucknow (1995) and BE, Mumbai University (1993)

Mr. Rohit Agarwal – Equity Fund Manager

Mr. Rohit Agarwal has over 10 years of experience in capital markets, looks at the Unit Linked Equity funds at Kotak Life Insurance. Before joining Kotak in 2011, Mr. Agarwal was associated with JP Morgan for about 6 years. Rohit is a Bachelor of Commerce (2001) and has done PGDBM, Symbiosis Pune (2005).

PRODUCT - FUND MATRIX*



🖺 Market Outlook 🔓 Fund Performance 🔓 Contents 🔓 Individual Funds 🔓 Group Funds 🚮 < 🔪 🖂

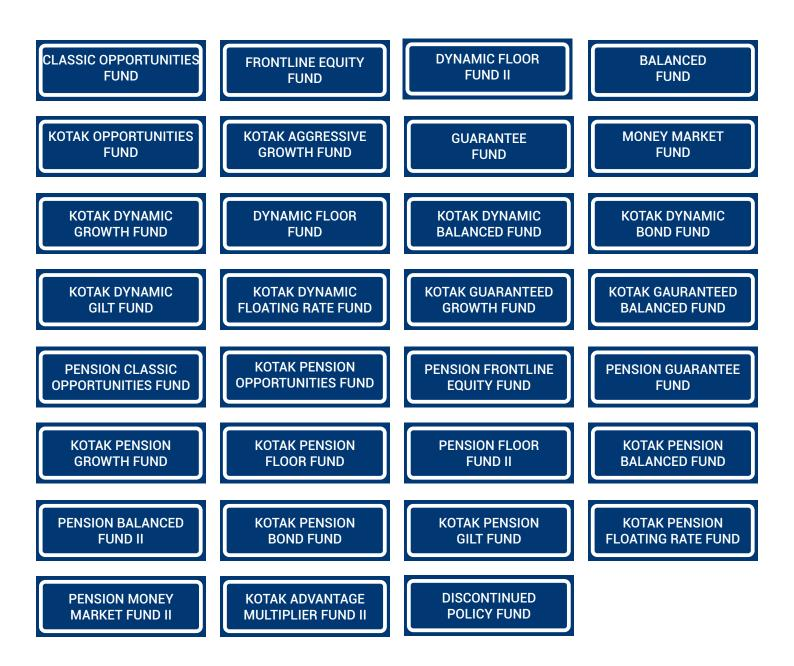
		Kotak Wealth Insurance	Kotak Ace Investment	Kotak Single Invest Advantage	Kotak Headstart Child Assure	Kotak Platinum	Kotak Invest Maxima
	Classic Opportunities Fund	\checkmark	\checkmark	\checkmark	✓	\checkmark	\checkmark
	Frontline Equity Fund	\checkmark	\checkmark	\checkmark	✓	\checkmark	\checkmark
	Balanced Fund	\checkmark	\checkmark	×	✓	\checkmark	\checkmark
spi	Dynamic Bond Fund	\checkmark	\checkmark	\checkmark	\checkmark	\checkmark	\checkmark
Funds	Dynamic Floating Rate Fund	\checkmark	\checkmark	×	\checkmark	\checkmark	×
	Money Market Fund	\checkmark	\checkmark	\checkmark	\checkmark	\checkmark	\checkmark
	Dynamic Gilt Fund	\checkmark	\checkmark	\checkmark	\checkmark	\checkmark	×
	Discontinued Policy Fund	\checkmark	\checkmark	\checkmark	✓	\checkmark	\checkmark

*currently active plans

INDIVIDUAL FUNDS



Survey Outlook Survey Fund Performance Contents Survey Individual Funds Survey Group Funds A Survey Survey



INDIVIDUAL FUND CLASSIC OPPORTUNITIES FUND

(ULIF-033-16/12/09-CLAOPPFND-107)

📱 Market Outlook 🔓 Fund Performance 🔓 Contents 🔓 Individual Funds 🔓 Group Funds 🚮 < 🔪 🖂

Investment Objective

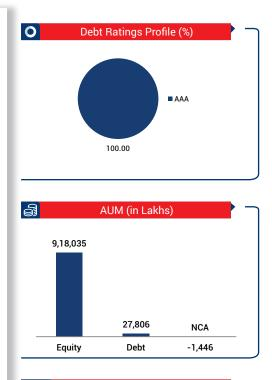
Aims to maximize opportunity for you through long-term capital growth, by holding a significant portion in a diversified and flexible mix of large / medium sized company equities

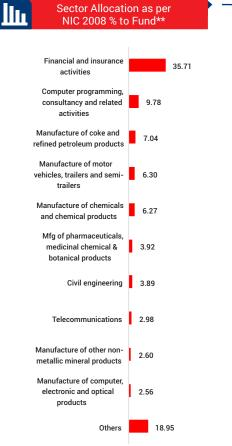
Date of Inception	
16 th December 2009	
AUM (in Lakhs)	
9,44,395.45	
44.2395	
😃 Fund Manager	
Equity : Hemant Kanawala	
Equity : Hemant Kanawala Debt : Manoj Bharadwaj	
Equity : Hemant Kanawala Debt : Manoj Bharadwaj Benchmark Details	
Equity : Hemant Kanawala Debt : Manoj Bharadwaj	
Equity : Hemant Kanawala Debt : Manoj Bharadwaj Benchmark Details	
Equity : Hemant Kanawala Debt : Manoj Bharadwaj Benchmark Details	
Equity : Hemant Kanawala Debt : Manoj Bharadwaj Benchmark Details Equity - 100% (BSE 200)	

œ	Asset Allocation		
	Approved (%)	Actual (%)	
Equity	75 - 100	97	
Gsec / Debt	00 - 25	0	
MMI / Others	00 - 25	3	

A F	Performance Meter		
	Classic Opportunities Fund (%)	Benchmark (%)	
1 month	-2.7	-3.6	
3 months	10.5	10.4	
6 months	-1.1	-0.2	
1 year	-2.3	-1.2	
2 years	23.7	25.4	
3 years	14.9	16.2	
4 years	13.3	12.9	
5 years	10.9	11.9	
6 years	11.7	12.5	
7 years	12.1	12.2	
10 years	13.9	12.5	
Inception	12.3	10.4	
Past performance is not necessarily indicative of future performance			

Portfolio	
Holdings	% to Fund
Equity	97.21
ICICI Bank Ltd.	7.79
Reliance Industries Ltd	7.04
HDFC Bank Ltd.	5.33
Infosys Ltd.	5.21
State Bank of India.	4.54
Larsen And Toubro Ltd.	3.19
Kotak Banking ETF - Dividend Payout Option	3.11
Bharti Airtel Ltd.	2.98
Axis Bank Ltd.	2.96
Mahindra & Mahindra Ltd	2.68
Maruti Suzuki India Ltd	2.41
UltraTech Cement Ltd.	2.40
Bajaj Finance Ltd	2.40
Hindustan Unilever Ltd	2.34
Tata Consultancy Services Ltd.	2.19
I T C Ltd.	2.13
SBI Life Insurance Company Ltd.	2.02
S R F Ltd.	1.56
Titan Industries Ltd	1.51
Hindalco Industries Ltd.	1.49
Others	31.93
ММІ	2.94
NCA	-0.15





INDIVIDUAL FUND FRONTLINE EQUITY FUND

(ULIF-034-17/12/09-FRLEQUFND-107)

🚡 Market Outlook 🔓 Fund Performance 🔓 Contents 🔓 Individual Funds 🔓 Group Funds 🚮 🔇 🔪 🖂

Investment Objective

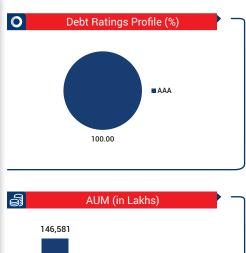
Aims for a high level of capital growth for you, by holding a significant portion in large sized company equities

	Date of Inception	-
	mber 2009	
X	ALINA (in Lokho)	
1,51,126.	AUM (in Lakhs) 80	
₹	NAV	ר 🛑
42.1941		
Ж	Fund Manager	ر
Equity : Debt :	Rohit Agarwal Manoj Bharadwaj	i
<u>в</u>	enchmark Details	ر
Equity - 1	00% (BSE 100)	
	Modified Duration	
Debt & M	oney istruments : 0.0	1

\bigcirc	Asset Allocation		
	Approved (%)	Actual (%)	
Equity	60 - 100	97	
Gsec / Debt	00 - 40	0	
MMI / Others	00 - 40	3	

F 🔝	Performance Meter		
	Frontline Equity Fund (%)	Benchmark (%)	
1 month	-2.5	-3.6	
3 months	10.8	9.7	
6 months	-1.0	-0.8	
1 year	-1.2	-1.7	
2 years	26.0	24.2	
3 years	16.6	14.9	
4 years	14.2	12.1	
5 years	12.2	11.6	
6 years	12.6	12.1	
7 years	12.7	11.7	
10 years	14.0	11.9	
Inception	11.9	9.9	
Past performance is not necessarily indicative of future performance			

📋 Portfolio	
Holdings	% to Fund
Equity	96.99
ICICI Bank Ltd.	8.02
Reliance Industries Ltd	6.50
Infosys Ltd.	5.80
Axis Bank Ltd.	4.05
Maruti Suzuki India Ltd	3.52
State Bank of India.	3.47
I T C Ltd.	3.37
HDFC Bank Ltd.	3.12
Bajaj Finance Ltd	2.96
SBI ETF Nifty Bank	2.95
Kotak Banking ETF - Dividend Payout Option	2.88
Hindustan Unilever Ltd	2.87
ICICI Prudential Bank ETF Nifty Bank Index	2.69
UltraTech Cement Ltd.	2.55
Larsen And Toubro Ltd.	2.50
Mahindra & Mahindra Ltd	2.40
Tata Consultancy Services Ltd.	2.14
SBI Life Insurance Company Ltd.	2.01
S R F Ltd.	1.87
Bharti Airtel Ltd.	1.72
Others	29.60
MMI	3.08
NCA	-0.07







INDIVIDUAL FUND DYNAMIC FLOOR FUND II

(ULIF-035-17/12/09-DYFLRFND2-107)

🚡 Market Outlook 🔓 Fund Performance 🔓 Contents 🔓 Individual Funds 🔓 Group Funds 🚮 🔇 🔪 🖂

Investment Objective

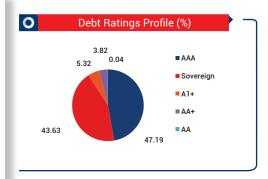
Aims to provide you with stable long-term inflation beating growth over medium to long-term and defend your capital against short-term capital shocks.

	Date of Ince	ption			
17 th December 2009					
ě	AUM (in La	khs)			
33,927	.59				
_					
₹	NAV				
21.085	2				
	E. J.M.				
Equity	Fund Mana	<u> </u>			
Debt :	5	Rohit Agarwal Manoj Bharadwaj			
ন্ত	Benchmark I	Details			
	- 37.5% (Nifty); 52.5% (Crisil Co	mnosite Bond			
DEDU	52.0% (011311 00	inposite boild,			
\oplus	Modified Du	ration			
	Money				
Market	Instruments :	3.34			
	Asset Alloc	ation			
	Approved (%)				
Equity	00 - 75	19			

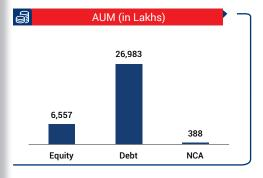
	Approved (%)	Actual (%)
Equity	00 - 75	19
Gsec / Debt	00 - 100	67
MMI / Others	00 - 40	14


1	Performance Meter		
	Dynamic Floor Fund II (%)	Benchmark (%)	
1 month	-0.9	-1.6	
3 months	3.3	4.4	
6 months	-0.3	-0.6	
1 year	0.0	-0.1	
2 years	5.9	10.8	
3 years	1.9	9.6	
4 years	4.3	9.9	
5 years	3.7	8.8	
6 years	4.6	9.1	
7 years	5.6	9.3	
10 years	6.1	9.6	
Inception	6.0	8.9	
Past performance is not necessarily indicative of future performance			

Portfolio	
Holdings	% to Fund
Equity	19.33
CICI Bank Ltd.	1.75
Infosys Ltd.	1.26
Reliance Industries Ltd	1.24
Axis Bank Ltd.	0.80
State Bank of India.	0.74
Maruti Suzuki India Ltd	0.70
T C Ltd.	0.65
Hindustan Unilever Ltd	0.64
Bajaj Finance Ltd	0.59
Kotak Banking ETF - Dividend Payout Option	0.56
SBI ETF Nifty Bank	0.55
Mahindra & Mahindra Ltd	0.55
HDFC Bank Ltd.	0.54
UltraTech Cement Ltd.	0.53
Larsen And Toubro Ltd.	0.51
Tata Consultancy Services Ltd.	0.48
SBI Life Insurance Company Ltd.	0.42
ICICI Prudential Bank ETF Nifty Bank Index	0.42
S R F Ltd.	0.40
Bharti Airtel Ltd.	0.39
Others	5.62
G-Sec	40.37
7.10% GOI - 18.04.2029	5.69
6.54% GOI - 17.01.2032	5.46
7.26% GOI - 22.08.2032	4.13
7.38% GOI - 20.06.2027	3.98
1.44% INFLATION INDEX GS 2023	3.05
3.54% REC - 15.11.2028	2.57
6.24% MH SDL - 11.08.2026	1.54
6.79% GOI - 15.05.2027	0.89
7.08% MP SDL - 09.03.2029	0.74
7.65% RJ SDL - 29.11.2027	0.68
Others	11.65
Corporate Debt	27.03
8.56% REC - 29.11.2028	2.36
7.25% HDFC - 17.06.2030	1.55
8.55% HDFC - 27.03.2029	1.53
7.85% PFC - 03.04.2028	1.52
7.38% Cholamandalam Invest and Fin co Ltd - 31.07.2024	1.34
7.34% NHB - 07.08.2025	0.94
7.05% Embassy Office Parks REIT - 18.10.2026	0.92
6.25% Cholamandalam Invest and Fin co ltd - 21.02.2024	0.92
7.09% HDB Financial services Ltd - 17.04.2023	0.83
9.39% LIC Housing Finance - 23.08.2024 - P - 26.08.15	0.79
Others	14.34
ММІ	12.13
NCA	1.14



kotak life





INDIVIDUAL FUND BALANCED FUND

(ULIF-037-21/12/09-BALKFND-107)

🖫 Market Outlook 🔓 Fund Performance 📲 Contents 🔓 Individual Funds 🗳 Group Funds 🚮 🔇 🔪 🖂

Investment Objective

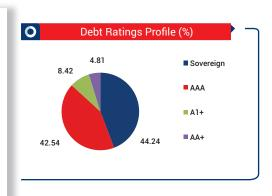
Aims for moderate growth for you by holding a diversified mix of equities and fixed interest instruments.

	Date of Ince	ption
21 st D	ecember 2009	
₹	AUM (in La	khs) 💦
27,870).13	
₹	NAV	
33.62	13	
Щ	Fund Mana	nger 💦
Equity	5	
Debt :	Manoj Bha	radwaj
ন্দ্	Benchmark [Details
Equity	- 60% (BSE 100));
Debt -	40% (Crisil Com	posite Bond)
\bigcirc	Modified Du	ration
	Money	
Marke	t Instruments :	3.13
Ð	Asset Alloc	ation
	Approved (%)	Actual (%)

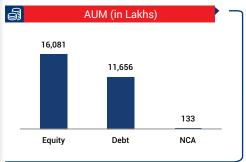
Asset Allocation		
	Approved (%)	Actual (%)
Equity	30 - 60	58
Gsec / Debt	20 - 70	30
MMI / Others	00 - 40	12

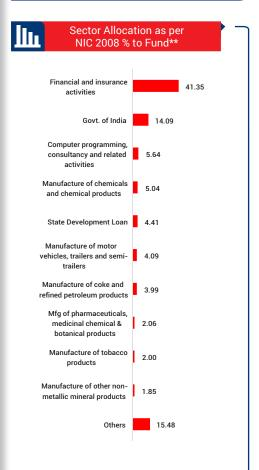
Performance Meter		
	Balanced Fund (%)	Benchmark (%)
1 month	-1.7	-2.3
3 months	6.9	6.6
6 months	-0.3	-0.3
1 year	-0.3	-0.2
2 years	15.2	15.8
3 years	10.9	11.9
4 years	10.7	10.9
5 years	9.1	9.9
6 years	9.3	10.3
7 years	9.7	10.4
10 years	10.9	10.6
Inception	9.9	9.4

Holdings	% to Fund
Equity	57.70
ICICI Bank Ltd.	4.99
Reliance Industries Ltd	3.70
Infosys Ltd.	3.56
Axis Bank Ltd.	2.38
Maruti Suzuki India Ltd	2.09
State Bank of India.	2.08
I T C Ltd.	2.00
Hindustan Unilever Ltd	1.83
Kotak Banking ETF - Dividend Payout Option	1.73
Bajaj Finance Ltd	1.69
SBI ETF Nifty Bank	1.63
UltraTech Cement Ltd.	1.55
HDFC Bank Ltd.	1.53
Larsen And Toubro Ltd.	1.55
Mahindra & Mahindra Ltd	1.49
	1.47
Tata Consultancy Services Ltd. ICICI Prudential Bank ETF Nifty Bank Index	1.38
SBI Life Insurance Company Ltd.	1.21
S R F Ltd.	1.15
Bharti Airtel Ltd.	1.10
Others G-Sec	17.93 21.19
7.26% GOI - 22.08.2032	3.51
6.54% GOI - 17.01.2032	3.01
7.10% GOI - 18.04.2029	2.44
7.38% GOI - 20.06.2027	1.98
6.42% NABARD - 25.11.2030	1.14
6.24% MH SDL - 11.08.2026	1.08
8.15% GOI FCI Bonds - 16.10.22	0.90
8.54% REC - 15.11.2028	0.60
6.45% REC - 07.01.2031	0.50
1.44% INFLATION INDEX GS 2023	0.48
Others Corporate Debt	5.55
7.38% Cholamandalam Invest and Fin co Ltd - 31.07.2024	9.08 0.92
7.34% NHB - 07.08.2025	0.61
7.05% Embassy Office Parks REIT - 18.10.2026	0.56
6.25% Cholamandalam Invest and Fin co ltd - 21.02.2024	0.56
5.65% Bajaj Finance Ltd - 10.05.2024	0.55
8.56% REC - 29.11.2028	0.53
7.09% HDB Financial services Ltd - 17.04.2023	0.47
5.78% HDFC - 25.11.2025	0.41
7.40% Muthoot Finance Ltd - 05.01.2024	0.39
7.85% PFC - 03.04.2028	0.36
Others	3.71
MMI	11.55
NCA	0.48



kotak life





INDIVIDUAL FUND KOTAK OPPORTUNITIES FUND

(ULIF-029-02/10/08-OPPFND-107)

📱 Market Outlook 🔓 Fund Performance 🗳 Contents 🗳 Individual Funds 🗳 Group Funds 🚮 🔇 🔪 🖂

Investment Objective

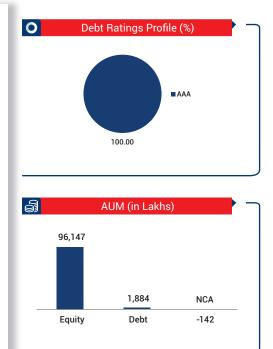
Aims to maximize opportunity for long term capital growth, by holding a significant portion in a diversified and flexible mix of large/medium sized company equities.

🛗 Date of Inception 🚽 🗕	۱
02 nd October 2008	J
者 🛛 AUM (in Lakhs)	١
97,889.79	J
₹ NAV -	١
75.4157	J
👭 Fund Manager	١
Equity : Hemant Kanawala	l
Debt : Manoj Bharadwaj	J
🕰 Benchmark Details –	
	L
	Т
Equity - 100% (BSE 200)	J
Equity - 100% (BSE 200)	J
Equity - 100% (BSE 200) Omega Modified Duration))


C	Asset Allocation	
	Approved (%)	Actual (%)
Equity	75 - 100	98
Gsec / Debt	00 - 25	0
MMI / Others	00 - 25	2

Performance Meter		
	Opportunities Fund (%)	Benchmark (%)
1 month	-2.8	-3.6
3 months	10.3	10.4
6 months	-1.7	-0.2
1 year	-3.3	-1.2
2 years	22.9	25.4
3 years	14.2	16.2
4 years	12.5	12.9
5 years	10.1	11.9
6 years	11.0	12.5
7 years	11.3	12.2
10 years	13.2	12.5
Inception	15.5	11.7
Past performance is not necessarily indicative of future performance		

🗐 Portfolio	
Holdings	% to Fund
Equity	98.22
ICICI Bank Ltd.	7.84
Reliance Industries Ltd	7.09
HDFC Bank Ltd.	5.40
Infosys Ltd.	5.26
State Bank of India.	4.57
Larsen And Toubro Ltd.	3.22
Kotak Banking ETF - Dividend Payout Option	3.18
Axis Bank Ltd.	3.01
Bharti Airtel Ltd.	3.00
Mahindra & Mahindra Ltd	2.70
UltraTech Cement Ltd.	2.44
Maruti Suzuki India Ltd	2.43
Bajaj Finance Ltd	2.41
Hindustan Unilever Ltd	2.35
Tata Consultancy Services Ltd.	2.17
I T C Ltd.	2.13
SBI Life Insurance Company Ltd.	2.02
S R F Ltd.	1.59
Titan Industries Ltd	1.51
Hindalco Industries Ltd.	1.50
Others	32.39
ММІ	1.92
NCA	-0.14



kotak life



INDIVIDUAL FUND KOTAK AGGRESSIVE GROWTH FUND

(ULIF-018-13/09/04-AGRGWTFND-107)

🚡 Market Outlook 🔓 Fund Performance 🗳 Contents 🔓 Individual Funds 🗳 Group Funds 🚮 < 🔪 🖂

Investment Objective

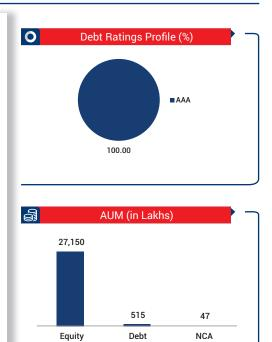
Aims for a high level of capital growth by holding a significant portion in large sized company equities.

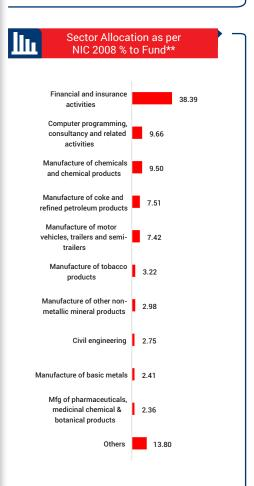
🛗 C	Date of Incep	tion
13 th Septe	ember 2004	
	AUM (in Lakl	hs)
27,711.58	1	J
₹	NAV	ך 🖊
126.1723		
Ш	Fund Manag	er 💦
Equity :	Fund Manag Rohit Agarw	
		al
Equity : Debt :	Rohit Agarw Manoj Bhara	al adwaj
Equity : Debt :	Rohit Agarw	al adwaj
Equity : Debt :	Rohit Agarw Manoj Bhara	al adwaj etails
Equity : Debt :	Rohit Agarw Manoj Bhara enchmark De	al adwaj etails
Equity : Debt : Equity - 10	Rohit Agarw Manoj Bhara enchmark De	al adwaj
Equity : Debt : Equity - 10	Rohit Agarw Manoj Bhara enchmark De 00% (BSE 100) Aodified Dura	al adwaj

C	Asset Allocation	
	Approved (%)	Actual (%)
Equity	60 - 100	98
Gsec / Debt	00 - 40	0
MMI / Others	00 - 40	2

A Performance Meter		
	Aggressive Growth Fund (%)	Benchmark (%)
1 month	-3.1	-3.6
3 months	10.9	9.7
6 months	0.4	-0.8
1 year	-0.5	-1.7
2 years	24.2	24.2
3 years	15.0	14.9
4 years	12.7	12.1
5 years	11.2	11.6
6 years	11.6	12.1
7 years	11.7	11.7
10 years	13.3	11.9
Inception	15.1	13.0
Past performance is not necessarily indicative of future performance		

📄 Portfolio	
Holdings	% to Fund
Equity	97.97
ICICI Bank Ltd.	8.88
Reliance Industries Ltd	7.51
Infosys Ltd.	6.16
Kotak Banking ETF - Dividend Payout Option	4.09
Axis Bank Ltd.	3.99
State Bank of India.	3.67
Maruti Suzuki India Ltd	3.43
I T C Ltd.	3.22
Hindustan Unilever Ltd	3.20
SBI ETF Nifty Bank	3.03
ICICI Prudential Bank ETF Nifty Bank Index	3.02
Larsen And Toubro Ltd.	2.75
Mahindra & Mahindra Ltd	2.70
UltraTech Cement Ltd.	2.68
Bajaj Finance Ltd	2.61
HDFC Bank Ltd.	2.52
Tata Consultancy Services Ltd.	2.18
Bharti Airtel Ltd.	2.15
S R F Ltd.	2.13
Titan Industries Ltd	2.07
Others	26.00
MMI	1.86
NCA	0.17





INDIVIDUAL FUND

GUARANTEE FUND

(ULIF-048-05/02/10-GRTFND-107)

🚡 Market Outlook 🔓 Fund Performance 🔓 Contents 🔓 Individual Funds 🔓 Group Funds 🚮 🔇 🔪 🖂

Investment Objective

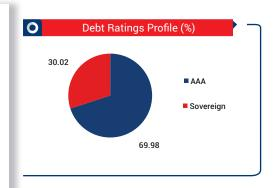
Aims to provide stable, long-term inflation beating growth over medium to long-term and defend capital against short-term capital shocks

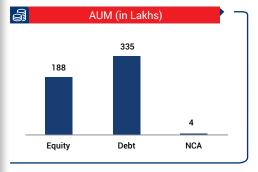
*	Date of Inception	1 ·
05 th Febr	uary 2010	
₹	AUM (in Lakhs)	
526.46		
₹	NAV	
25.3848		
<u>111</u>	Fund Manager	•
Equity :	Hemant Kanawa	
Debt :	Manoj Bharadw	ај
а <u>т</u> а в	enchmark Detai	
	7.5% (Nifty);	15
	5% (Crisil Composit	e Bond)
	Aodified Duratio	n 📩
Debt & M	,	
Market Ir	struments :	1.44
(5 (5	Asset Allocatior	1


Asset Allocation		
	Approved (%)	Actual (%)
Equity	00 - 75	36
Gsec / Debt	00 - 100	39
MMI / Others	00 - 100	25

F F	Performance Meter		
	Guarantee Fund (%)	Benchmark (%)	
1 month	-1.6	-1.6	
3 months	3.2	4.4	
6 months	-0.5	-0.6	
1 year	-0.6	-0.1	
2 years	12.6	10.8	
3 years	8.1	9.6	
4 years	7.4	9.9	
5 years	7.2	8.8	
6 years	7.5	9.1	
7 years	7.7	9.3	
10 years	7.6	9.6	
Inception	7.6	9.2	

📋 Portfolio	
Holdings	% to Fund
Equity	35.73
Reliance Industries Ltd	3.21
HDFC Bank Ltd.	2.53
Infosys Ltd.	2.50
ICICI Bank Ltd.	2.43
Housing Development Finance Corp. Ltd.	1.68
I T C Ltd.	1.58
Tata Consultancy Services Ltd.	1.50
Hindustan Unilever Ltd	1.37
Larsen And Toubro Ltd.	1.31
Bharti Airtel Ltd.	1.21
Asian Paints Ltd	0.86
State Bank of India.	0.83
Axis Bank Ltd.	0.79
Bajaj Finance Ltd	0.78
Maruti Suzuki India Ltd	0.77
Mahindra & Mahindra Ltd	0.77
Sun Pharmaceuticals Ltd	0.69
Titan Industries Ltd	0.57
National Thermal Power Corporation Ltd	0.51
Power Grid Corporation of India Ltd	0.49
Others	9.33
G-Sec	19.09
1.44% INFLATION INDEX GS 2023	8.97
9.72% PN SDL - 28.08.2023	0.80
8.90% KA SDL - 19.12.2022	0.67
8.30% Fertilizer Co GOI - 07.12.23	0.62
8.58% GJ SDL - 23.01.2023	0.31
8.72% TN SDL -19.09.2026	0.30
8.84% PN SDL - 11.06.2024	0.29
6.65% Fertilizer Co GOI - 29.01.23	0.23
7.04% GJ SDL - 07.08.2026	0.28
9.87% PN SDL - 14.08.2023	0.23
Others	
Corporate Debt	6.31 19.81
7.85% PFC - 03.04.2028	5.77
9.30% PGC - 28.06.2024	2.45
9.39% LIC Housing Finance - 23.08.2024 - P -	
26.08.15	1.95
9.24% LIC Housing Finance - 30.09.2024	1.95
8.57% REC - 21.12.2024	1.94
7.95% REC - 12.03.2027	1.93
7.63% PFC - 14.08.2026	1.90
7.83% LIC Housing Finance - 25.09.2026 P 26.11.2020	1.87
8.49% NTPC - 25.03.2025	0.05
5.50% Britannia Industries Ltd - 03.06.2024	0.01
ММІ	24.69
NCA	0.68







INDIVIDUAL FUND

MONEY MARKET FUND

(ULIF-041-05/01/10-MNMKKFND-107)

٦

🔓 Market Outlook 🔓 Fund Performance 🔓 Contents 🔓 Individual Funds 🗳 Group Funds 🚮 🗶 🗩 🖂



Investment Objective

05 th Janua	ate of Ince ary 2010	eption	Portfolio Ioldings % to Fund		gs Profile (%)
			1MI 99.99 ICA 0.01	2.83	Sovereign
€ 61,188.24	AUM (in La	ikhs)		41.77	■ A1+
₹	NAV				■ AAA 55.39
22.6712					33.39
<u>III</u>	Fund Mana	ager			
Debt :	Manoj Bha			AUM (ii	n Lakhs)
				61,184	
Equity - 09	enchmark I % (NA);	Details			
	% (CRISIL L	iquid)			
(d) N	lodified Du	ration			4
Debt & Mo		0.49		Debt	NCA
			-		
ر ب	Asset Alloc	ation		Sector Alloo NIC 2008	cation as per
Α	pproved (%)	Actual (%)		NIC 2008	% to Fund [*] *
MMI / Others	100	100			
A Pe	erformance	Meter		Govt. of India	55.3
	Noney Market Fund (%)				
1 month	0.4	0.5			
3 months	1.2	1.4		Financial and insurance	
6 months	2.1	2.4		activities	40.53
1 year	3.7	4.3			
2 years	3.5	4.0			
3 years	4.0	4.4			
4 years	4.7	5.1		Manufacture of coke and refined petroleum	4.07
5 years	5.1	5.5		products	•
6 years	5.3	5.7			
7.40.000	5.6	6.0			
ryears	6 F	6.9			
7 years 10 years	6.5	0.5		Others	0.01

INDIVIDUAL FUND KOTAK DYNAMIC GROWTH FUND

(ULIF-012-27/06/03-DYGWTFND-107)

🖫 Market Outlook 🔓 Fund Performance 🗳 Contents 🗳 Individual Funds 🗳 Group Funds 🚮 < 🔪 🖂

Investment Objective

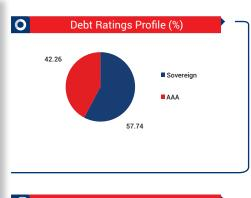
Aims for a high level of capital growth by holding a significant portion in large sized company equities.

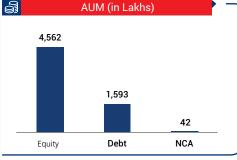
	Date of Incept	ion
27 th June	2003	
ě	AUM (in Lakh	ns)
6,196.58		
₹	NAV	-
119.7966		
	F 114	-
Equity :	Fund Manage Rohit Agarwa	
Debt :	Manoj Bhara	
<u>له</u>	Benchmark De	tails
	80% (BSE 100); % (Crisil Compo	site Bond)
		-
	Modified Dura	tion
Debt & N Market Ir	ioney istruments :	3.63
	Asset Allocat	_

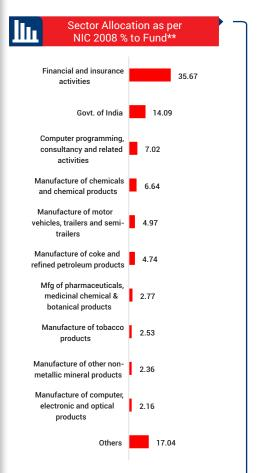
G	Asset Allocation	
	Approved (%)	Actual (%)
Equity	40 - 80	74
Gsec / Debt	20 - 60	23
MMI / Others	00 - 40	3

A F	Performance Meter		
	Kotak Dynamic Growth Fund (%)	Benchmark (%)	
1 month	-2.0	-2.9	
3 months	8.5	8.2	
6 months	-0.8	-0.6	
1 year	-0.2	-0.9	
2 years	20.2	20.0	
3 years	13.1	13.5	
4 years	12.3	11.6	
5 years	10.3	10.8	
6 years	10.7	11.3	
7 years	10.9	11.1	
10 years	12.3	11.3	
Inception	13.8	12.9	
Past performance is not necessarily indicative of future performance			

Portfolio		
Holdings	% to Fund	
Equity	73.62	
ICICI Bank Ltd.	6.52	
Reliance Industries Ltd	4.74	
Infosys Ltd.	4.60	
Axis Bank Ltd.	3.06	
State Bank of India.	2.81	
Maruti Suzuki India Ltd	2.70	
I T C Ltd.	2.53	
Hindustan Unilever Ltd	2.35	
Bajaj Finance Ltd	2.24	
HDFC Bank Ltd.	2.22	
SBI ETF Nifty Bank	2.10	
Mahindra & Mahindra Ltd	2.03	
UltraTech Cement Ltd.	1.98	
Larsen And Toubro Ltd.	1.88	
Tata Consultancy Services Ltd.	1.78	
ICICI Prudential Bank ETF Nifty Bank Index	1.63	
SBI Life Insurance Company Ltd.	1.61	
Bharti Airtel Ltd.	1.52	
S R F Ltd.	1.49	
P I Industries Ltd	1.12	
Others	22.70	
G-Sec	15.52	
7.59% GOI - 11.01.2026	1.63	
6.67% GOI - 15.12.2035	1.51	
7.16% GOI - 20.09.2050	1.39	
5.74% GOI - 15.11.2026	0.96	
8.17% GOI - 01.12.2044	0.94	
6.79% GOI - 15.05.2027	0.85	
6.65% Fertilizer Co GOI - 29.01.23	0.81	
8.30% GOI - 02.07.2040	0.70	
8.70% REC - 28.09.2028	0.68	
7.38% GOI - 20.06.2027	0.65	
Others	5.40	
Corporate Debt	7.27	
7.20% HDFC - 13.04.2023	5.94	
8.56% REC - 29.11.2028	0.51	
8.65% PFC - 28.12.2024	0.50	
9.02% REC - 19.11.2022	0.32	
MMI	2.90	
NCA	0.68	







INDIVIDUAL FUND DYNAMIC FLOOR FUND

(ULIF-028-14/11/06-DYFLRFND-107)

🖺 Market Outlook 📲 Fund Performance 🖺 Contents 📲 Individual Funds 🕞 Group Funds 🚮 🔇 🔪 🖂

Investment Objective


Aims to provide you with stable long-term inflation beating growth over medium to long-term and defend your capital against short-term capital shocks.

🛗 D	ate of Ince	ption
14 th Nover	nber 2006	
<u>ن</u> (AUM (in La	khs)
63,655.55		
₹	NAV	· · ·
32.2118		
	Fund Mana	2
Equity : Debt :	Rohit Agar Manoj Bha	
2001		laarraj
J B€ B€	enchmark [Details
	'.5% (Nifty);	
Debt - 62.5	5% (Crisil Co	mposite Bond)
	lodified Du	ration
Debt & Mo Market Ins	struments :	3.32
4	Asset Alloc	ation
A	pproved (%)	Actual (%)

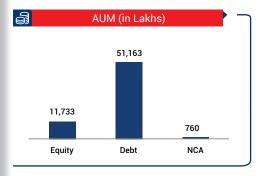
	Approved (%)	Actual (%)
Equity	00 - 75	18
Gsec / Debt	00 - 100	62
MMI / Others	00 - 40	20


A Performance Meter		
	Dynamic Floor Fund (%)	Benchmark (%)
1 month	-0.9	-1.6
3 months	3.0	4.4
6 months	-0.4	-0.6
1 year	-0.7	-0.1
2 years	5.1	10.8
3 years	1.5	9.6
4 years	4.0	9.9
5 years	3.4	8.8
6 years	4.3	9.1
7 years	5.4	9.3
10 years	5.8	9.6
Inception	7.6	8.9
Past performance is not necessarily indicative of future performance		

🛑 Portfolio	
Holdings	% to Fund
Equity	18.43
ICICI Bank Ltd.	1.67
Infosys Ltd.	1.19
Reliance Industries Ltd	1.18
Axis Bank Ltd.	0.76
State Bank of India.	0.70
Maruti Suzuki India Ltd	0.66
I T C Ltd.	0.64
Hindustan Unilever Ltd	0.61
Mahindra & Mahindra Ltd	0.58
SBI ETF Nifty Bank	0.52
Kotak Banking ETF - Dividend Payout Option	0.52
HDFC Bank Ltd.	0.51
Bajaj Finance Ltd	0.49
UltraTech Cement Ltd.	0.48
Larsen And Toubro Ltd.	0.48
Tata Consultancy Services Ltd.	0.46
SBI Life Insurance Company Ltd.	0.40
ICICI Prudential Bank ETF Nifty Bank Index	0.40
· · · · · · · · · · · · · · · · · · ·	
S R F Ltd.	0.38
Bharti Airtel Ltd.	0.36
Others G-Sec	5.43 35.94
	7.32
7.10% GOI - 18.04.2029	4.67
6.54% GOI - 17.01.2032	
7.26% GOI - 22.08.2032	4.28
7.38% GOI - 20.06.2027	4.14
8.54% REC - 15.11.2028	1.97
1.44% INFLATION INDEX GS 2023	1.53
6.99% UP SDL - 27.10.2031	1.13
6.45% REC - 07.01.2031	0.96
7.05% AP SDL 01.09.2035	0.64
6.42% NABARD - 25.11.2030	0.50
Others	8.80
Corporate Debt	26.39
6.99% IRFC - 04.06.2041	2.15
5.78% HDFC - 25.11.2025	1.90
8.56% REC - 29.11.2028	1.80
8.55% HDFC - 27.03.2029	1.72
6.25% Cholamandalam Invest and Fin co ltd - 21.02.2024	1.59
7.85% PFC - 03.04.2028	1.32
5.65% Bajaj Finance Ltd - 10.05.2024	1.02
7.34% NHB - 07.08.2025	0.94
7.05% Embassy Office Parks REIT - 18.10.2026	0.92
7.09% HDB Financial services Ltd - 17.04.2023	0.74
Others	12.30
ММІ	18.04
NCA	1.19



kotak life







INDIVIDUAL FUND KOTAK DYNAMIC BALANCED FUND

(ULIF-009-27/06/03-DYBALFND-107)

🖺 Market Outlook 🔓 Fund Performance 🔓 Contents 🔓 Individual Funds 🔓 Group Funds 🚮 🔇 🔪 🖂

kotak life

Investment Objective

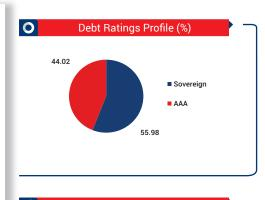
Aims for moderate growth by holding a diversified mix of equities and fixed interest instruments.

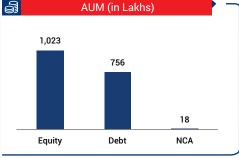
🛗 [Date of Inception
27 th June	2003
	AUM (in Lakhs)
1,797.18	
₹	NAV
89.8288	
Hr.	Fund Manager
Equity :	Hemant Kanawala
Debt :	Manoj Bharadwaj
б В	enchmark Details
	0% (BSE 100);
	% (Crisil Composite Bond)
	Iodified Duration
Debt & M	
iviarket in	struments : 1.48
G	Asset Allocation 💦 📩

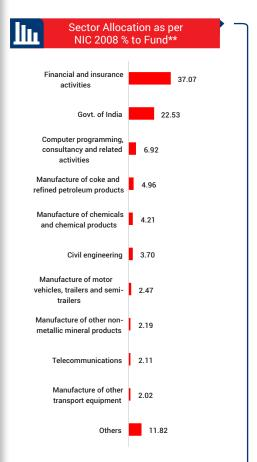
œ	Asset Allocation	
	Approved (%)	Actual (%)
Equity	30 - 60	57
Gsec / Debt	20 - 70	33
MMI / Others	00 - 40	10

Performance Meter		
	Dynamic Balanced Fund (%)	Benchmark (%)
1 month	-2.0	-2.3
3 months	6.0	6.6
6 months	0.6	-0.3
1 year	-0.6	-0.2
2 years	12.2	15.8
3 years	8.6	11.9
4 years	9.1	10.9
5 years	7.8	9.9
6 years	8.2	10.3
7 years	8.8	10.4
10 years	10.3	10.6
Inception	12.1	11.5

Reliance Industries Ltd 4.25 Infosys Ltd. 3.91 HDFC Bank Ltd. 3.89 Larsen And Toubro Ltd. 3.23 SBI ETF Nifty Bank 3.11 Tata Consultancy Services Ltd. 2.26 Bharti Airtel Ltd. 2.11 Asian Paints Ltd 2.04 Hindustan Unilever Ltd 1.96 I T C Ltd. 1.91 Kotak Banking ETF - Dividend Payout Option 1.75 UltraTech Cement Ltd. 1.38 Titan Industries Ltd 1.28 Mahindra & Mahindra Ltd 1.21 Housing Development Finance Corp. Ltd. 1.19 Bajaj Finance Ltd 1.03 Axis Bank Ltd. 1.03 Others 11.79 G-Sec 23.55 6.18% GOI - 04.11.2024 1.914 8.15% GOI FCI Bonds - 16.10.22 1.39 1.44% INFLATION INDEX GS 2023 0.05 8.7% GOI - 06.09.2026 0.06 6.65% Fertilizer Co GOI - 07.12.23 0.01 8.7% NSDL - 19.09.2026 0.06 0.65% Fertilizer	Portfolio	
CICIC Bank Ltd. 5.20 Reliance Industries Ltd 4.25 Infosys Ltd. 3.91 HDFC Bank Ltd. 3.89 Larsen And Toubro Ltd. 3.23 SBI ETF Nifty Bank 3.11 Tata Consultancy Services Ltd. 2.26 Bharti Airtel Ltd. 2.04 Hindustan Unilever Ltd 1.96 I T C Ltd. 1.91 Kotak Banking ETF - Dividend Payout Option 1.75 UltraTech Cement Ltd. 1.38 Titan Industries Ltd 1.28 Mahindra & Mahindra Ltd 1.21 Housing Development Finance Corp. Ltd. 1.19 Bajaj Finance Ltd 1.03 Axis Bank Ltd. 1.03 Others 11.79 G-Sec 23.55 6.18% GOI - 04.11.2024 19.14 8.15% GOI FCI Bonds - 16.10.22 1.39 1.44% INFLATION INDEX GS 2023 0.05 8.44% RJ SDL - 27.06.2028 0.05 9.72% PN SDL - 28.08.2023 0.05 9.72% PN SDL - 28.08.2023 0.05 9.72% PN SDL -	Holdings	% to Fund
Reliance Industries Ltd 4.25 Infosys Ltd. 3.91 HDFC Bank Ltd. 3.89 Larsen And Toubro Ltd. 3.23 SBI ETF Nifty Bank 3.11 Tata Consultancy Services Ltd. 2.26 Bharti Airtel Ltd. 2.11 Asian Paints Ltd 2.04 Hindustan Unilever Ltd 1.96 I T C Ltd. 1.91 Kotak Banking ETF - Dividend Payout Option 1.75 UltraTech Cement Ltd. 1.38 Titan Industries Ltd 1.28 Mahindra & Mahindra Ltd 1.26 Maruti Suzuki India Ltd 1.21 Housing Development Finance Corp. Ltd. 1.19 Bajaj Finance Ltd 1.03 Axis Bank Ltd. 1.03 Others 11.79 G-Sec 23.55 6.18% GOI FCI Bonds - 16.10.22 1.39 1.44% INFLATION INDEX GS 2023 1.08 6.67% GOI - 07.12.23 0.11 6.97% GOI - 06.9.2026 0.05 8.15% GOI FCI Bonds - 16.10.22 1.39 1.44% INFLATION INDEX	Equity	56.92
Infosys Ltd. 3.91 HDFC Bank Ltd. 3.89 Larsen And Toubro Ltd. 3.23 SBI ETF Nifty Bank 3.11 Tata Consultancy Services Ltd. 2.26 Bharti Airtel Ltd. 2.11 Asian Paints Ltd 2.04 Hindustan Unilever Ltd 1.96 I T C Ltd. 1.91 Kotak Banking ETF - Dividend Payout Option 1.75 UltraTech Cement Ltd. 1.38 Titan Industries Ltd 1.28 Mahindra & Mahindra Ltd 1.21 Housing Development Finance Corp. Ltd. 1.19 Bajaj Finance Ltd 1.03 Axis Bank Ltd. 1.03 Others 11.79 G-Sec 23.55 6.18% GOI - 04.11.2024 19.14 8.15% GOI FCI Bonds - 16.10.22 1.39 1.44% INFLATION INDEX GS 2023 1.08 6.67% GOI - 06.0.9.2026 0.06 6.65% Fertilizer Co GOI - 07.12.23 0.11 6.97% GOI - 06.0.9.2026 0.05 9.72% PN SDL - 28.0.2023 0.05 9.72% PN SDL	ICICI Bank Ltd.	5.20
HDFC Bank Ltd. 3.89 Larsen And Toubro Ltd. 3.23 SBI ETF Nifty Bank 3.11 Tata Consultancy Services Ltd. 2.26 Bharti Airtel Ltd. 2.11 Asian Paints Ltd 2.04 Hindustan Unilever Ltd 1.96 I T C Ltd. 1.91 Kotak Banking ETF - Dividend Payout Option 1.75 UltraTech Cement Ltd. 1.38 Titan Industries Ltd 1.28 Mahindra & Mahindra Ltd 1.21 Housing Development Finance Corp. Ltd. 1.19 Bajaj Finance Ltd 1.03 Axis Bank Ltd. 1.03 Others 11.79 G-Sec 23.55 6.18% GOI - 04.11.2024 1.91 8.15% GOI FCI Bonds - 16.10.22 1.39 1.44% INFLATION INDEX GS 2023 0.05 6.67% GOI - 17.12.2050 0.29 8.30% Fertilizer Co GOI - 07.12.23 0.01 8.72% TN SDL - 19.09.2026 0.06 6.65% Fertilizer Co GOI - 29.01.23 0.05 9.72% PN SDL - 28.08.2023 0.05	Reliance Industries Ltd	4.25
Larsen And Toubro Ltd. 3.23 SBI ETF Nifty Bank 3.11 Tata Consultancy Services Ltd. 2.26 Bharti Airtel Ltd. 2.11 Asian Paints Ltd 2.04 Hindustan Unilever Ltd 1.96 I T C Ltd. 1.91 Kotak Banking ETF - Dividend Payout Option 1.75 UltraTech Cement Ltd. 1.38 Titan Industries Ltd 1.28 Mahindra & Mahindra Ltd 1.21 Housing Development Finance Corp. Ltd. 1.19 Bajaj Finance Ltd 1.03 Axis Bank Ltd. 1.03 Others 11.79 G-Sec 23.55 6.18% GOI - 04.11.2024 1.91 8.15% GOI FCI Bonds - 16.10.22 1.39 1.44% INFLATION INDEX GS 2023 0.05 6.67% GOI - 17.12.2050 0.29 8.30% Fertilizer Co GOI - 07.12.23 0.11 6.97% GOI - 06.09.2026 0.06 6.65% Fertilizer Co GOI - 29.01.23 0.05 9.72% PN SDL - 28.08.2023 0.05 9.72% PN SDL - 28.08.2023 0.05	Infosys Ltd.	3.91
SBI ETF Nifty Bank 3.11 Tata Consultancy Services Ltd. 2.26 Bharti Airtel Ltd. 2.11 Asian Paints Ltd 2.04 Hindustan Unilever Ltd 1.96 I T C Ltd. 1.91 Kotak Banking ETF - Dividend Payout Option 1.75 UltraTech Cement Ltd. 1.38 Titan Industries Ltd 1.28 Mahindra & Mahindra Ltd 1.26 Maruti Suzuki India Ltd 1.21 Housing Development Finance Corp. Ltd. 1.19 Bajaj Finance Ltd 1.03 Axis Bank Ltd. 1.03 Others 11.79 G-Sec 23.55 6.18% GOI - 04.11.2024 19.14 8.15% GOI FCI Bonds - 16.10.22 1.39 1.44% INFLATION INDEX GS 2023 1.08 6.67% GOI - 17.12.2050 0.29 8.30% Fertilizer Co GOI - 07.12.23 0.11 6.97% GOI - 06.09.2026 0.06 6.65% Fertilizer Co GOI - 29.01.23 0.05 9.72% PN SDL - 28.08.2023 0.05 9.72% PN SDL - 28.08.2023 0.05	HDFC Bank Ltd.	3.89
Tata Consultancy Services Ltd. 2.26 Bharti Airtel Ltd. 2.11 Asian Paints Ltd 2.04 Hindustan Unilever Ltd 1.96 I T C Ltd. 1.91 Kotak Banking ETF - Dividend Payout Option 1.75 UltraTech Cement Ltd. 1.38 Titan Industries Ltd 1.28 Mahindra & Mahindra Ltd 1.21 Housing Development Finance Corp. Ltd. 1.19 Bajaj Finance Ltd 1.03 Axis Bank Ltd. 1.03 Others 11.79 G-Sec 23.55 6.18% GOI - 04.11.2024 19.14 8.15% GOI FCI Bonds - 16.10.22 1.39 1.44% INFLATION INDEX GS 2023 1.08 6.67% GOI - 17.12.2050 0.29 8.30% Fertilizer Co GOI - 07.12.23 0.01 8.72% TN SDL -19.09.2026 0.06 6.65% Fertilizer Co GOI - 29.01.23 0.05 9.72% PN SDL - 28.08.2023 0.05 9.72% PN SDL - 28.08.2023 0.05 9.72% PN SDL - 28.08.2023 0.57 9.064 7.20% HDFC - 13.04.2028 1.13 9.39% LIC Housing Finance - 23.08.2024 -	Larsen And Toubro Ltd.	3.23
Bharti Airtel Ltd. 2.11 Asian Paints Ltd 2.04 Hindustan Unilever Ltd 1.96 I T C Ltd. 1.91 Kotak Banking ETF - Dividend Payout Option 1.75 UltraTech Cement Ltd. 1.38 Titan Industries Ltd 1.28 Mahindra & Mahindra Ltd 1.26 Maruti Suzuki India Ltd 1.21 Housing Development Finance Corp. Ltd. 1.19 Bajaj Finance Ltd 1.03 Axis Bank Ltd. 1.03 Others 11.79 G-Sec 23.55 6.18% GOI - 04.11.2024 19.14 8.15% GOI FCI Bonds - 16.10.22 1.39 1.44% INFLATION INDEX GS 2023 1.08 6.67% GOI - 07.12.23 0.11 6.97% GOI - 06.09.2026 0.06 6.65% Fertilizer Co GOI - 29.01.23 0.05 9.72% PN SDL - 28.08.2023 0.05 9.72% PN SDL - 28.08.2023 0.05 0.72% HDFC - 13.04.2028 1.13 9.39% LIC Housing Finance - 23.08.2024 - P - 0.57 20.03.2025 0.35	SBI ETF Nifty Bank	3.11
Asian Paints Ltd 2.04 Hindustan Unilever Ltd 1.96 I T C Ltd. 1.91 Kotak Banking ETF - Dividend Payout Option 1.75 UltraTech Cement Ltd. 1.38 Titan Industries Ltd 1.28 Mahindra & Mahindra Ltd 1.26 Maruti Suzuki India Ltd 1.21 Housing Development Finance Corp. Ltd. 1.19 Bajaj Finance Ltd 1.03 Axis Bank Ltd. 1.03 Others 11.79 G-Sec 23.55 6.18% GOI - 04.11.2024 19.14 8.15% GOI FCI Bonds - 16.10.22 1.39 1.44% INFLATION INDEX GS 2023 1.08 6.67% GOI - 07.12.23 0.11 6.97% GOI - 06.09.2026 0.06 6.65% Fertilizer Co GOI - 29.01.23 0.05 8.74% RJ SDL - 27.06.2028 0.05 9.72% PN SDL - 28.08.2023 0.05 0.72% HDFC - 13.04.2023 4.43 8.56% REC - 29.11.2028 1.13 9.39% LIC Housing Finance - 23.08.2024 - P - 0.57 20.03.2025 0.35 9.39% LIC Housing Finance - 23.08.2024 - P - 0.57	Tata Consultancy Services Ltd.	2.26
Hindustan Unilever Ltd 1.96 I T C Ltd. 1.91 Kotak Banking ETF - Dividend Payout Option 1.75 UltraTech Cement Ltd. 1.38 Titan Industries Ltd 1.28 Mahindra & Mahindra Ltd 1.26 Maruti Suzuki India Ltd 1.21 Housing Development Finance Corp. Ltd. 1.19 Bajaj Finance Ltd 1.03 Axis Bank Ltd. 1.03 Others 11.79 G-Sec 23.55 6.18% GOI - 04.11.2024 19.14 8.15% GOI FCI Bonds - 16.10.22 1.39 1.44% INFLATION INDEX GS 2023 1.08 6.67% GOI - 17.12.2050 0.29 8.30% Fertilizer Co GOI - 07.12.23 0.01 8.72% TN SDL -19.09.2026 0.06 6.65% Fertilizer Co GOI - 29.01.23 0.05 8.44% RJ SDL - 27.06.2028 0.05 9.72% PN SDL - 28.08.2023 0.05 0thers 1.23 Corporate Debt 9.06 7.20% HDFC - 13.04.2028 1.17 7.55% PFC - 03.04.2028 1.13 9.39% LIC Housing Finance - 23.08.2024 - P - 26.08.15 0.57	Bharti Airtel Ltd.	2.11
IT C Ltd. 1.91 Kotak Banking ETF - Dividend Payout Option 1.75 UltraTech Cement Ltd. 1.38 Titan Industries Ltd 1.28 Mahindra & Mahindra Ltd 1.26 Maruti Suzuki India Ltd 1.21 Housing Development Finance Corp. Ltd. 1.19 Bajaj Finance Ltd 1.03 Axis Bank Ltd. 1.03 Others 11.79 G-Sec 23.55 6.18% GOI - 04.11.2024 19.14 8.15% GOI FCI Bonds - 16.10.22 1.39 1.44% INFLATION INDEX GS 2023 1.08 6.67% GOI - 17.12.2050 0.29 8.30% Fertilizer Co GOI - 07.12.23 0.11 6.97% GOI - 06.09.2026 0.06 6.65% Fertilizer Co GOI - 29.01.23 0.05 8.44% RJ SDL - 27.06.2028 0.05 9.72% PN SDL - 28.08.2023 0.05 0.72% PDFC - 13.04.2023 4.43 8.56% REC - 29.11.2028 1.17 7.85% PFC - 03.04.2028 1.13 9.39% LIC Housing Finance - 23.08.2024 - P - 26.08.15 0.57 8.05% IOT Utkal Energy	Asian Paints Ltd	2.04
Kotak Banking ETF - Dividend Payout Option 1.75 Kotak Banking ETF - Dividend Payout Option 1.75 Ultra Tech Cement Ltd. 1.38 Titan Industries Ltd 1.28 Mahindra & Mahindra Ltd 1.26 Maruti Suzuki India Ltd 1.21 Housing Development Finance Corp. Ltd. 1.19 Bajaj Finance Ltd 1.03 Axis Bank Ltd. 1.03 Others 11.79 G-Sec 23.55 6.18% GOI - 04.11.2024 19.14 8.15% GOI FCI Bonds - 16.10.22 1.39 1.44% INFLATION INDEX GS 2023 1.08 6.67% GOI - 17.12.2050 0.29 8.30% Fertilizer Co GOI - 07.12.23 0.11 6.97% GOI - 06.09.2026 0.06 6.65% Fertilizer Co GOI - 29.01.23 0.05 8.44% RJ SDL - 27.06.2028 0.05 9.72% PN SDL - 28.08.2023 0.05 0thers 1.23 Corporate Debt 9.06 7.20% HDFC - 13.04.2023 4.43 8.56% REC - 29.11.2028 1.17 7.85% PFC - 03.04.2028	Hindustan Unilever Ltd	1.96
UltraTech Cement Ltd. 1.38 Titan Industries Ltd 1.28 Mahindra & Mahindra Ltd 1.26 Maruti Suzuki India Ltd 1.21 Housing Development Finance Corp. Ltd. 1.19 Bajaj Finance Ltd 1.14 Sun Pharmaceuticals Ltd 1.03 Axis Bank Ltd. 1.03 Others 11.79 G-Sec 23.55 6.18% GOI - 04.11.2024 19.14 8.15% GOI FCI Bonds - 16.10.22 1.39 1.44% INFLATION INDEX GS 2023 1.08 6.67% GOI - 17.12.2050 0.29 8.30% Fertilizer Co GOI - 07.12.23 0.11 6.97% GOI - 06.09.2026 0.06 8.65% Fertilizer Co GOI - 29.01.23 0.05 9.72% PN SDL - 28.08.2023 0.05 9.72% PN SDL - 28.08.2023 0.05 00thers 1.23 Corporate Debt 9.06 7.20% HDFC - 13.04.2023 4.43 8.56% REC - 29.11.2028 1.13 9.39% LIC Housing Finance - 23.08.2024 - P - 20.57 0.57 20.03.2026 0.29 10.08% IOT Utkal Energy Services Limited - 20.03.2025 0.29	I T C Ltd.	1.91
UltraTech Cement Ltd. 1.38 Titan Industries Ltd 1.28 Mahindra & Mahindra Ltd 1.26 Maruti Suzuki India Ltd 1.21 Housing Development Finance Corp. Ltd. 1.19 Bajaj Finance Ltd 1.14 Sun Pharmaceuticals Ltd 1.03 Axis Bank Ltd. 1.03 Others 11.79 G-Sec 23.55 6.18% GOI - 04.11.2024 19.14 8.15% GOI FCI Bonds - 16.10.22 1.39 1.44% INFLATION INDEX GS 2023 1.08 6.67% GOI - 17.12.2050 0.29 8.30% Fertilizer Co GOI - 07.12.23 0.11 6.97% GOI - 06.09.2026 0.06 8.65% Fertilizer Co GOI - 29.01.23 0.05 9.72% PN SDL - 28.08.2023 0.05 9.72% PN SDL - 28.08.2023 0.05 00thers 1.23 Corporate Debt 9.06 7.20% HDFC - 13.04.2023 4.43 8.56% REC - 29.11.2028 1.13 9.39% LIC Housing Finance - 23.08.2024 - P - 20.57 0.57 20.03.2026 0.29 10.08% IOT Utkal Energy Services Limited - 20.03.2025 0.29	Kotak Banking ETF - Dividend Payout Option	1.75
Mahindra & Mahindra Ltd 1.26 Maruti Suzuki India Ltd 1.21 Housing Development Finance Corp. Ltd. 1.19 Bajaj Finance Ltd 1.14 Sun Pharmaceuticals Ltd 1.03 Axis Bank Ltd. 1.03 Others 11.79 G-Sec 23.55 6.18% GOI - 04.11.2024 19.14 8.15% GOI FCI Bonds - 16.10.22 1.39 1.44% INFLATION INDEX GS 2023 1.08 6.67% GOI - 17.12.2050 0.29 8.30% Fertilizer Co GOI - 07.12.23 0.11 6.97% GOI - 06.09.2026 0.06 6.65% Fertilizer Co GOI - 29.01.23 0.05 8.44% RJ SDL - 27.06.2028 0.05 9.72% PN SDL - 28.08.2023 0.05 0.72% HDFC - 13.04.2023 4.43 8.56% REC - 29.11.2028 1.17 7.85% PFC - 03.04.2028 1.13 9.39% LIC Housing Finance - 23.08.2024 - P - 26.08.15 0.57 10.08% IOT Utkal Energy Services Limited - 20.03.2025 0.29 10.08% IOT Utkal Energy Services Limited - 20.29 0.29 10.08% IOT Utkal Energy Services Limited - 20.29 0.14 10.08% IOT Utkal Energy Ser	UltraTech Cement Ltd.	1.38
Mahindra & Mahindra Ltd 1.26 Maruti Suzuki India Ltd 1.21 Housing Development Finance Corp. Ltd. 1.19 Bajaj Finance Ltd 1.14 Sun Pharmaceuticals Ltd 1.03 Axis Bank Ltd. 1.03 Others 11.79 G-Sec 23.55 6.18% GOI - 04.11.2024 19.14 8.15% GOI FCI Bonds - 16.10.22 1.39 1.44% INFLATION INDEX GS 2023 1.08 6.67% GOI - 17.12.2050 0.29 8.30% Fertilizer Co GOI - 07.12.23 0.11 6.97% GOI - 06.09.2026 0.06 6.65% Fertilizer Co GOI - 29.01.23 0.05 8.44% RJ SDL - 27.06.2028 0.05 9.72% PN SDL - 28.08.2023 0.05 0.72% HDFC - 13.04.2023 4.43 8.56% REC - 29.11.2028 1.17 7.85% PFC - 03.04.2028 1.13 9.39% LIC Housing Finance - 23.08.2024 - P - 26.08.15 0.57 10.08% IOT Utkal Energy Services Limited - 20.03.2025 0.29 10.08% IOT Utkal Energy Services Limited - 20.29 0.29 10.08% IOT Utkal Energy Services Limited - 20.29 0.14 10.08% IOT Utkal Energy Ser	Titan Industries Ltd	
Maruti Suzuki India Ltd 1.21 Housing Development Finance Corp. Ltd. 1.19 Bajaj Finance Ltd 1.14 Sun Pharmaceuticals Ltd 1.03 Axis Bank Ltd. 1.03 Others 11.79 G-Sec 23.55 6.18% GOI - 04.11.2024 19.14 8.15% GOI FCI Bonds - 16.10.22 1.39 1.44% INFLATION INDEX GS 2023 1.08 6.67% GOI - 17.12.2050 0.29 8.30% Fertilizer Co GOI - 07.12.23 0.11 6.97% GOI - 06.09.2026 0.06 6.65% Fertilizer Co GOI - 29.01.23 0.05 8.44% RJ SDL - 27.06.2028 0.05 9.72% PN SDL - 28.08.2023 0.05 0.72% PN SDL - 28.08.2023 0.05 0.72% PN SDL - 28.08.2023 0.05 7.20% HDFC - 13.04.2028 1.17 7.85% PFC - 03.04.2028 1.13 9.39% LIC Housing Finance - 23.08.2024 - P - 26.08.15 0.57 10.08% IOT Utkal Energy Services Limited - 0.29 0.35 10.08% IOT Utkal Energy Services Limited - 0.29 0.29 10.08% IOT Utkal Energy Services Limited - 0.29<	Mahindra & Mahindra Ltd	
Housing Development Finance Corp. Ltd. 1.19 Bajaj Finance Ltd 1.14 Sun Pharmaceuticals Ltd 1.03 Axis Bank Ltd. 1.03 Others 11.79 G-Sec 23.55 6.18% GOI - 04.11.2024 19.14 8.15% GOI FCI Bonds - 16.10.22 1.39 1.44% INFLATION INDEX GS 2023 1.08 6.67% GOI - 17.12.2050 0.29 8.30% Fertilizer Co GOI - 07.12.23 0.11 6.97% GOI - 06.09.2026 0.06 6.65% Fertilizer Co GOI - 29.01.23 0.05 8.44% RJ SDL - 27.06.2028 0.05 9.72% PN SDL - 28.08.2023 0.05 Others 1.23 Corporate Debt 9.06 7.20% HDFC - 13.04.2023 4.43 8.56% REC - 29.11.2028 1.17 7.85% PFC - 03.04.2028 1.13 9.39% LIC Housing Finance - 23.08.2024 - P - 26.08.15 0.57 10.08% IOT Utkal Energy Services Limited - 0.29 0.29 10.08% IOT Utkal Energy Services Limited - 0.29 0.29 10.08% IOT Utkal Energy Services Limited - 0.29 0.14 <td>Maruti Suzuki India Ltd</td> <td></td>	Maruti Suzuki India Ltd	
Bajaj Finance Ltd 1.14 Bajaj Finance Ltd 1.03 Axis Bank Ltd. 1.03 Axis Bank Ltd. 1.03 Others 11.79 G-Sec 23.55 6.18% GOI - 04.11.2024 19.14 8.15% GOI FCI Bonds - 16.10.22 1.39 1.44% INFLATION INDEX GS 2023 1.08 6.67% GOI - 17.12.2050 0.29 8.30% Fertilizer Co GOI - 07.12.23 0.11 6.97% GOI - 06.09.2026 0.10 8.72% TN SDL -19.09.2026 0.06 6.65% Fertilizer Co GOI - 29.01.23 0.05 8.44% RJ SDL - 27.06.2028 0.05 9.72% PN SDL - 28.08.2023 0.05 Others 1.23 Corporate Debt 9.06 7.20% HDFC - 13.04.2023 4.43 8.56% REC - 29.11.2028 1.17 7.85% PFC - 03.04.2028 1.13 9.39% LIC Housing Finance - 23.08.2024 - P - 26.08.15 0.57 10.08% IOT Utkal Energy Services Limited - 0.29 0.35 10.08% IOT Utkal Energy Services Limited - 0.29 0.29 10.08% IOT Utkal Energy Servic		
Sun Pharmaceuticals Ltd 1.03 Axis Bank Ltd. 1.03 Others 11.79 G-Sec 23.55 6.18% GOI - 04.11.2024 19.14 8.15% GOI FCI Bonds - 16.10.22 1.39 1.44% INFLATION INDEX GS 2023 1.08 6.67% GOI - 17.12.2050 0.29 8.30% Fertilizer Co GOI - 07.12.23 0.11 6.97% GOI - 06.09.2026 0.06 8.65% Fertilizer Co GOI - 29.01.23 0.05 8.44% RJ SDL - 27.06.2028 0.05 9.72% PN SDL - 28.08.2023 0.05 Others 1.23 Corporate Debt 9.06 7.20% HDFC - 13.04.2023 4.43 8.56% REC - 29.11.2028 1.13 9.39% LIC Housing Finance - 23.08.2024 - P - 26.08.15 0.57 8.57% REC - 21.12.2024 0.57 10.08% IOT Utkal Energy Services Limited - 20.03.2025 0.29 10.08% IOT Utkal Energy Services Limited - 20.03.2024 0.14 10.08% IOT Utkal Energy Services Limited - 20.03.2024 0.14 10.08% IOT Utkal Energy Services Limited - 20.03.2024 0.12		-
Axis Bank Ltd. 1.03 Others 11.79 G-Sec 23.55 6.18% GOI - 04.11.2024 19.14 8.15% GOI FCI Bonds - 16.10.22 1.39 1.44% INFLATION INDEX GS 2023 1.08 6.67% GOI - 17.12.2050 0.29 8.30% Fertilizer Co GOI - 07.12.23 0.11 6.97% GOI - 06.09.2026 0.10 8.72% TN SDL -19.09.2026 0.06 6.65% Fertilizer Co GOI - 29.01.23 0.05 8.44% RJ SDL - 27.06.2028 0.05 9.72% PN SDL - 28.08.2023 0.05 Others 1.23 Corporate Debt 9.06 7.20% HDFC - 13.04.2023 4.43 8.56% REC - 29.11.2028 1.17 7.85% PFC - 03.04.2028 1.13 9.39% LIC Housing Finance - 23.08.2024 - P - 26.08.15 0.57 8.57% REC - 21.12.2024 0.57 10.08% IOT Utkal Energy Services Limited - 20.03.2025 0.29 10.08% IOT Utkal Energy Services Limited - 20.03.2024 0.14 10.08% IOT Utkal Energy Services Limited - 20.03.2024 0.14 10.08% IOT Utkal Energy Services Limited - 20.03.2027 0.12 MMI 9.46 <td></td> <td></td>		
Others 11.79 G-Sec 23.55 6.18% GOI - 04.11.2024 19.14 8.15% GOI FCI Bonds - 16.10.22 1.39 1.44% INFLATION INDEX GS 2023 1.08 6.67% GOI - 17.12.2050 0.29 8.30% Fertilizer Co GOI - 07.12.23 0.11 6.97% GOI - 06.09.2026 0.06 6.65% Fertilizer Co GOI - 29.01.23 0.05 8.44% RJ SDL - 19.09.2026 0.05 9.72% PN SDL - 28.08.2023 0.05 Others 1.23 Corporate Debt 9.06 7.20% HDFC - 13.04.2023 4.43 8.56% REC - 29.11.2028 1.17 7.85% PFC - 03.04.2028 1.13 9.39% LIC Housing Finance - 23.08.2024 - P - 26.08.15 0.57 8.57% REC - 21.12.2024 0.57 10.08% IOT Utkal Energy Services Limited - 20.03.2025 0.29 10.08% IOT Utkal Energy Services Limited - 20.03.2024 0.29 10.08% IOT Utkal Energy Services Limited - 20.03.2024 0.14 10.08% IOT Utkal Energy Services Limited - 20.03.2027 0.12 MMI 9.46		
G-Sec 23.55 6.18% GOI - 04.11.2024 19.14 8.15% GOI FCI Bonds - 16.10.22 1.39 1.44% INFLATION INDEX GS 2023 1.08 6.67% GOI - 17.12.2050 0.29 8.30% Fertilizer Co GOI - 07.12.23 0.11 6.97% GOI - 06.09.2026 0.06 6.65% Fertilizer Co GOI - 29.01.23 0.05 8.44% RJ SDL - 27.06.2028 0.05 9.72% PN SDL - 28.08.2023 0.05 Others 1.23 Corporate Debt 9.06 7.20% HDFC - 13.04.2023 4.43 8.56% REC - 29.11.2028 1.17 7.85% PFC - 03.04.2028 1.13 9.39% LIC Housing Finance - 23.08.2024 - P - 26.08.15 0.57 8.57% REC - 21.12.2024 0.57 10.08% IOT Utkal Energy Services Limited - 20.03.2025 0.29 10.08% IOT Utkal Energy Services Limited - 20.29 0.29 10.08% IOT Utkal Energy Services Limited - 20.23 0.14 20.03.2024 0.14 10.08% IOT Utkal Energy Services Limited - 20.32.2023 0.12 10.08% IOT Utkal Energy Services Limited - 20.03.2023 0.12		
6.18% GOI - 04.11.2024 19.14 8.15% GOI FCI Bonds - 16.10.22 1.39 1.44% INFLATION INDEX GS 2023 1.08 6.67% GOI - 17.12.2050 0.29 8.30% Fertilizer Co GOI - 07.12.23 0.11 6.97% GOI - 06.09.2026 0.06 6.65% Fertilizer Co GOI - 29.01.23 0.05 8.44% RJ SDL - 27.06.2028 0.05 9.72% PN SDL - 28.08.2023 0.05 Others 1.23 Corporate Debt 9.06 7.20% HDFC - 13.04.2023 4.43 8.56% REC - 29.11.2028 1.17 7.85% PFC - 03.04.2028 1.13 9.39% LIC Housing Finance - 23.08.2024 - P - 26.08.15 0.57 10.08% IOT Utkal Energy Services Limited - 20.03.2025 0.29 10.08% IOT Utkal Energy Services Limited - 20.03.2024 0.29 10.08% IOT Utkal Energy Services Limited - 20.03.2024 0.14 10.08% IOT Utkal Energy Services Limited - 20.03.2024 0.12 10.08% IOT Utkal Energy Services Limited - 20.03.2024 0.12	G-Sec	-
8.15% GOI FCI Bonds - 16.10.22 1.39 1.44% INFLATION INDEX GS 2023 1.08 6.67% GOI - 17.12.2050 0.29 8.30% Fertilizer Co GOI - 07.12.23 0.11 6.97% GOI - 06.09.2026 0.10 8.72% TN SDL -19.09.2026 0.06 6.65% Fertilizer Co GOI - 29.01.23 0.05 8.44% RJ SDL - 27.06.2028 0.05 9.72% PN SDL - 28.08.2023 0.05 Others 1.23 Corporate Debt 9.06 7.20% HDFC - 13.04.2023 4.43 8.56% REC - 29.11.2028 1.17 7.85% PFC - 03.04.2028 1.13 9.39% LIC Housing Finance - 23.08.2024 - P - 26.08.15 0.57 8.57% REC - 21.12.2024 0.57 10.08% IOT Utkal Energy Services Limited - 20.03.2025 0.29 10.08% IOT Utkal Energy Services Limited - 20.03.2024 0.14 10.08% IOT Utkal Energy Services Limited - 20.03.2024 0.14 10.08% IOT Utkal Energy Services Limited - 20.03.2024 0.12 MMI 9.46	6.18% GOI - 04.11.2024	
1.44% INFLATION INDEX GS 2023 1.08 6.67% GOI - 17.12.2050 0.29 8.30% Fertilizer Co GOI - 07.12.23 0.11 6.97% GOI - 06.09.2026 0.10 8.72% TN SDL -19.09.2026 0.06 6.65% Fertilizer Co GOI - 29.01.23 0.05 8.44% RJ SDL - 27.06.2028 0.05 9.72% PN SDL - 28.08.2023 0.05 Others 1.23 Corporate Debt 9.06 7.20% HDFC - 13.04.2023 4.43 8.56% REC - 29.11.2028 1.17 7.85% PFC - 03.04.2028 1.13 9.39% LIC Housing Finance - 23.08.2024 - P - 26.08.15 0.57 10.08% IOT Utkal Energy Services Limited - 0.35 0.29 10.08% IOT Utkal Energy Services Limited - 0.29 0.29 10.08% IOT Utkal Energy Services Limited - 20.03.2024 0.14 10.08% IOT Utkal Energy Services Limited - 20.03.2024 0.12 10.08% IOT Utkal Energy Services Limited - 20.03.2024 0.12		
6.67% GOI - 17.12.2050 0.29 8.30% Fertilizer Co GOI - 07.12.23 0.11 6.97% GOI - 06.09.2026 0.10 8.72% TN SDL -19.09.2026 0.06 6.65% Fertilizer Co GOI - 29.01.23 0.05 8.44% RJ SDL - 27.06.2028 0.05 9.72% PN SDL - 28.08.2023 0.05 Others 1.23 Corporate Debt 9.06 7.20% HDFC - 13.04.2023 4.43 8.56% REC - 29.11.2028 1.17 7.85% PFC - 03.04.2028 1.13 9.39% LIC Housing Finance - 23.08.2024 - P - 26.08.15 0.57 8.57% REC - 21.12.2024 0.57 10.08% IOT Utkal Energy Services Limited - 20.03.2025 0.29 10.08% IOT Utkal Energy Services Limited - 20.03.2024 0.29 10.08% IOT Utkal Energy Services Limited - 20.03.2024 0.14 10.08% IOT Utkal Energy Services Limited - 20.03.2024 0.14 10.08% IOT Utkal Energy Services Limited - 20.03.2024 0.12 MMI 9.46		
8.30% Fertilizer Co GOI - 07.12.23 0.11 6.97% GOI - 06.09.2026 0.10 8.72% TN SDL -19.09.2026 0.06 6.65% Fertilizer Co GOI - 29.01.23 0.05 8.44% RJ SDL - 27.06.2028 0.05 9.72% PN SDL - 28.08.2023 0.05 Others 1.23 Corporate Debt 9.06 7.20% HDFC - 13.04.2023 4.43 8.56% REC - 29.11.2028 1.17 7.85% PFC - 03.04.2028 1.13 9.39% LIC Housing Finance - 23.08.2024 - P - 26.08.15 0.57 10.08% IOT Utkal Energy Services Limited - 20.03.2025 0.29 10.08% IOT Utkal Energy Services Limited - 20.03.2024 0.29 10.08% IOT Utkal Energy Services Limited - 20.03.2024 0.14 10.08% IOT Utkal Energy Services Limited - 20.03.2024 0.14 10.08% IOT Utkal Energy Services Limited - 20.03.2024 0.14		
6.97% GOI - 06.09.2026 0.10 8.72% TN SDL -19.09.2026 0.06 6.65% Fertilizer Co GOI - 29.01.23 0.05 8.44% RJ SDL - 27.06.2028 0.05 9.72% PN SDL - 28.08.2023 0.05 Others 1.23 Corporate Debt 9.06 7.20% HDFC - 13.04.2023 4.43 8.56% REC - 29.11.2028 1.17 7.85% PFC - 03.04.2028 1.13 9.39% LIC Housing Finance - 23.08.2024 - P - 0.57 10.08% IOT Utkal Energy Services Limited - 0.35 10.08% IOT Utkal Energy Services Limited - 0.29 10.08% IOT Utkal Energy Services Limited - 0.14 20.03.2024 0.14		
8.72% TN SDL -19.09.2026 0.06 6.65% Fertilizer Co GOI - 29.01.23 0.05 8.44% RJ SDL - 27.06.2028 0.05 9.72% PN SDL - 28.08.2023 0.05 Others 1.23 Corporate Debt 9.06 7.20% HDFC - 13.04.2023 4.43 8.56% REC - 29.11.2028 1.17 7.85% PFC - 03.04.2028 1.13 9.39% LIC Housing Finance - 23.08.2024 - P - 0.57 26.08.15 0.57 8.57% REC - 21.12.2024 0.57 10.08% IOT Utkal Energy Services Limited - 0.29 10.08% IOT Utkal Energy Services Limited - 0.29 10.08% IOT Utkal Energy Services Limited - 0.29 10.08% IOT Utkal Energy Services Limited - 0.14 20.03.2024 0.14 10.08% IOT Utkal Energy Services Limited - 0.12		
6.65% Fertilizer Co GOI - 29.01.23 0.05 8.44% RJ SDL - 27.06.2028 0.05 9.72% PN SDL - 28.08.2023 0.05 Others 1.23 Corporate Debt 9.06 7.20% HDFC - 13.04.2023 4.43 8.56% REC - 29.11.2028 1.17 7.85% PFC - 03.04.2028 1.13 9.39% LIC Housing Finance - 23.08.2024 - P - 26.08.15 0.57 8.57% REC - 21.12.2024 0.57 10.08% IOT Utkal Energy Services Limited - 20.03.2025 0.29 10.08% IOT Utkal Energy Services Limited - 20.03.2024 0.14 10.08% IOT Utkal Energy Services Limited - 20.03.2024 0.14 10.08% IOT Utkal Energy Services Limited - 20.03.2024 0.14		
8.44% RJ SDL - 27.06.2028 0.05 9.72% PN SDL - 28.08.2023 0.05 Others 1.23 Corporate Debt 9.06 7.20% HDFC - 13.04.2023 4.43 8.56% REC - 29.11.2028 1.17 7.85% PFC - 03.04.2028 1.13 9.39% LIC Housing Finance - 23.08.2024 - P - 26.08.15 0.57 8.57% REC - 21.12.2024 0.57 10.08% IOT Utkal Energy Services Limited - 20.03.2025 0.29 10.08% IOT Utkal Energy Services Limited - 20.03.2024 0.29 10.08% IOT Utkal Energy Services Limited - 20.03.2024 0.14 10.08% IOT Utkal Energy Services Limited - 20.03.2023 0.14 10.08% IOT Utkal Energy Services Limited - 20.03.2023 0.12 10.08% IOT Utkal Energy Services Limited - 20.03.2024 0.14		
9.72% PN SDL - 28.08.2023 0.05 Others 1.23 Corporate Debt 9.06 7.20% HDFC - 13.04.2023 4.43 8.56% REC - 29.11.2028 1.17 7.85% PFC - 03.04.2028 1.13 9.39% LIC Housing Finance - 23.08.2024 - P - 0.57 26.08.15 0.57 8.57% REC - 21.12.2024 0.57 10.08% IOT Utkal Energy Services Limited - 0.29 10.08% IOT Utkal Energy Services Limited - 0.29 10.08% IOT Utkal Energy Services Limited - 0.29 10.08% IOT Utkal Energy Services Limited - 0.14 20.03.2025 0.14 10.08% IOT Utkal Energy Services Limited - 0.12 20.03.2023 0.14		
Others 1.23 Corporate Debt 9.06 7.20% HDFC - 13.04.2023 4.43 8.56% REC - 29.11.2028 1.17 7.85% PFC - 03.04.2028 1.13 9.39% LIC Housing Finance - 23.08.2024 - P - 0.57 26.08.15 0.57 8.57% REC - 21.12.2024 0.57 10.08% IOT Utkal Energy Services Limited - 0.35 10.08% IOT Utkal Energy Services Limited - 0.29 10.08% IOT Utkal Energy Services Limited - 0.29 10.08% IOT Utkal Energy Services Limited - 0.14 20.03.2023 0.14 10.08% IOT Utkal Energy Services Limited - 0.12 MMI 9.46		
Corporate Debt 9.06 7.20% HDFC - 13.04.2023 4.43 8.56% REC - 29.11.2028 1.17 7.85% PFC - 03.04.2028 1.13 9.39% LIC Housing Finance - 23.08.2024 - P - 0.57 26.08.15 0.57 8.57% REC - 21.12.2024 0.57 10.08% IOT Utkal Energy Services Limited - 0.35 10.08% IOT Utkal Energy Services Limited - 0.29 10.08% IOT Utkal Energy Services Limited - 0.29 10.08% IOT Utkal Energy Services Limited - 0.14 20.03.2024 0.14 10.08% IOT Utkal Energy Services Limited - 0.12 20.03.2023 0.14		
7.20% HDFC - 13.04.2023 4.43 8.56% REC - 29.11.2028 1.17 7.85% PFC - 03.04.2028 1.13 9.39% LIC Housing Finance - 23.08.2024 - P - 0.57 26.08.15 0.57 8.57% REC - 21.12.2024 0.57 10.08% IOT Utkal Energy Services Limited - 0.35 10.08% IOT Utkal Energy Services Limited - 0.29 10.08% IOT Utkal Energy Services Limited - 0.14 20.03.2024 0.14 10.08% IOT Utkal Energy Services Limited - 0.12 MMI 9.46		
8.56% REC - 29.11.2028 1.17 7.85% PFC - 03.04.2028 1.13 9.39% LIC Housing Finance - 23.08.2024 - P - 0.57 26.08.15 0.57 8.57% REC - 21.12.2024 0.57 10.08% IOT Utkal Energy Services Limited - 0.35 10.08% IOT Utkal Energy Services Limited - 0.29 10.08% IOT Utkal Energy Services Limited - 0.14 20.03.2024 0.12 MMI 9.46	•	
7.85% PFC - 03.04.2028 1.13 9.39% LIC Housing Finance - 23.08.2024 - P - 0.57 26.08.15 0.57 8.57% REC - 21.12.2024 0.57 10.08% IOT Utkal Energy Services Limited - 0.35 10.08% IOT Utkal Energy Services Limited - 0.29 10.08% IOT Utkal Energy Services Limited - 0.29 10.08% IOT Utkal Energy Services Limited - 0.29 10.08% IOT Utkal Energy Services Limited - 0.14 20.03.2023 0.14 10.08% IOT Utkal Energy Services Limited - 0.12 10.08% IOT Utkal Energy Services Limited - 0.14 20.03.2023 0.12		
9.39% LIC Housing Finance - 23.08.2024 - P - 0.57 26.08.15 0.57 8.57% REC - 21.12.2024 0.57 10.08% IOT Utkal Energy Services Limited - 0.35 10.08% IOT Utkal Energy Services Limited - 0.29 10.08% IOT Utkal Energy Services Limited - 0.14 20.03.2023 0.14 10.08% IOT Utkal Energy Services Limited - 0.12 0.032.0027 0.12		
8.57% REC - 21.12.2024 0.57 10.08% IOT Utkal Energy Services Limited - 0.35 10.08% IOT Utkal Energy Services Limited - 0.29 10.08% IOT Utkal Energy Services Limited - 0.14 20.03.2023 0.14 10.08% IOT Utkal Energy Services Limited - 0.12 MMI 9.46	9.39% LIC Housing Finance - 23.08.2024 - P - 26.08.15	
10.08% IOT Utkal Energy Services Limited - 0.35 20.03.2026 0.29 10.08% IOT Utkal Energy Services Limited - 0.14 10.08% IOT Utkal Energy Services Limited - 0.12 10.08% IOT Utkal Energy Services Limited - 0.12 10.08% IOT Utkal Energy Services Limited - 0.12		0.57
10.08% IOT Utkal Energy Services Limited - 0.29 20.03.2025 0.29 10.08% IOT Utkal Energy Services Limited - 0.29 10.08% IOT Utkal Energy Services Limited - 0.14 20.03.2023 0.12 10.08% IOT Utkal Energy Services Limited - 0.12	10.08% IOT Utkal Energy Services Limited - 20.03.2026	
20.03.2024 0.29 10.08% IOT Utkal Energy Services Limited - 0.14 20.03.2023 0.12 10.08% IOT Utkal Energy Services Limited - 0.12 0.03.2027 9.46	10.08% IOT Utkal Energy Services Limited - 20.03.2025	0.29
20.03.2023 0.14 10.08% IOT Utkal Energy Services Limited - 0.12 20.03.2027 9.46	10.08% IOT Utkal Energy Services Limited - 20.03.2024	0.29
20.03.2027 0.12 MMI 9.46	10.08% IOT Utkal Energy Services Limited - 20.03.2023	0.14
	10.08% IOT Utkal Energy Services Limited - 20.03.2027	0.12
	MMI	9.46







INDIVIDUAL FUND

(ULIF-015-15/04/04-DYBNDFND-107)

🖺 Market Outlook 🔓 Fund Performance 🔓 Contents 🔓 Individual Funds 🔓 Group Funds 🚮 🔇 🔪 🖂

Investment Objective

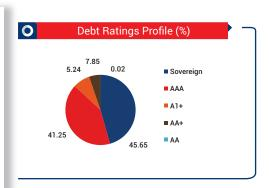
Aims to preserve capital and minimize downside risk, with investment in debt and government instruments.

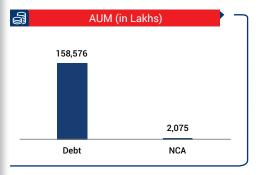
Date of Inception
15 th April 2004
AUM (in Lakhs)
1,60,651.43
₹ NAV
41.8467
👭 Fund Manager
Debt : Manoj Bharadwaj
Debt : Manoj Bharadwaj
Benchmark Details
Benchmark Details

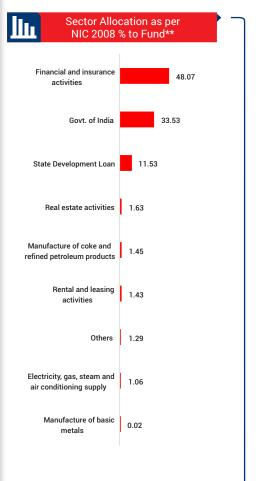
G	Asset Allocation	
	Approved (%)	Actual (%)
Gsec	00 - 75	51
Debt	25 - 100	30
MMI / Others	00 - 40	19

Performance Meter		
	Dynamic Bond Fund (%)	Benchmark (%)
1 month	-0.4	-0.4
3 months	1.5	2.0
6 months	0.0	0.0
1 year	-0.1	1.0
2 years	2.6	3.4
3 years	5.3	6.0
4 years	7.8	7.9
5 years	6.1	6.4
6 years	6.2	6.6
7 years	7.0	7.3
10 years	7.7	7.9
Inception	8.1	6.7
Past performance is not necessarily indicative of future performance		

📄 Portfolio	
Holdings	% to Fund
G-Sec	50.71
6.54% GOI - 17.01.2032	8.61
7.26% GOI - 22.08.2032	7.06
7.38% GOI - 20.06.2027	6.43
7.10% GOI - 18.04.2029	5.28
6.24% MH SDL - 11.08.2026	3.07
8.54% REC - 15.11.2028	1.96
6.45% REC - 07.01.2031	1.65
7.08% MP SDL - 09.03.2029	1.32
1.44% INFLATION INDEX GS 2023	1.30
7.05% AP SDL 01.09.2035	1.16
Others	12.87
Corporate Debt	30.44
7.38% Cholamandalam Invest and Fin co Ltd - 31.07.2024	2.27
5.78% HDFC - 25.11.2025	1.79
8.55% HDFC - 27.03.2029	1.68
7.05% Embassy Office Parks REIT - 18.10.2026	1.63
7.34% NHB - 07.08.2025	1.61
8.56% REC - 29.11.2028	1.55
6.25% Cholamandalam Invest and Fin co ltd - 21.02.2024	1.46
5.65% Bajaj Finance Ltd - 10.05.2024	1.41
7.09% HDB Financial services Ltd - 17.04.2023	1.41
5.10% Sundaram Finance - 01.12.2023	1.38
Others	14.24
MMI	17.55
NCA	1.29







INDIVIDUAL FUND KOTAK DYNAMIC GILT FUND

(ULIF-006-27/06/03-DYGLTFND-107)

📱 Market Outlook 🔓 Fund Performance 🗳 Contents 🗳 Individual Funds 🗳 Group Funds 🚮 🔇 🔪 🖂

Investment Objective

Aims to preserve your capital and minimize your downside risk, with investment in debt and government instruments.

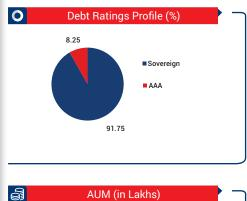
🛗 Date of Incepti	on
27 th June 2003	
AUM (in Lakh:	s)
20,178.99	
₹ NAV	ر
38.4076	
Rund Manage	ir 🦳 🕹
Debt : Manoj Bharad	lwaj
Benchmark Det	ails
Debt - 100% (IBEX)	

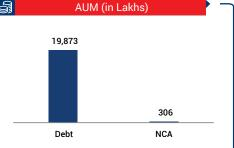
	Modified Durat	tion
Debt	& Money	
Mark	et Instruments :	4.33

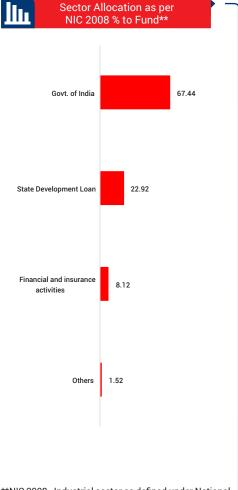
C	Asset Allocation	
	Approved (%)	Actual (%)
Gsec	80 - 100	90
MMI / Others	00 - 40	10

Performance Meter		
	Dynamic Gilt Fund (%)	Benchmark (%)
1 month	-0.4	-0.4
3 months	1.6	2.1
6 months	0.2	0.3
1 year	0.1	0.9
2 years	2.4	3.0
3 years	4.9	5.5
4 years	7.6	7.8
5 years	6.0	6.6
6 years	6.1	6.7
7 years	7.0	7.4
10 years	7.7	8.1
Inception	7.2	7.4
Past performance is not necessarily indicative of future performance		

📋 Portfolio	
Holdings	% to Fund
G-Sec	90.36
7.38% GOI - 20.06.2027	14.10
7.10% GOI - 18.04.2029	13.49
7.26% GOI - 22.08.2032	8.08
6.54% GOI - 17.01.2032	5.90
7.17% GOI - 08.01.2028	4.35
6.24% MH SDL - 11.08.2026	4.04
6.84% GOI - 19.12.2022	3.97
7.08% MP SDL - 09.03.2029	3.76
GOI FRB - 22.09.2033	2.44
6.99% GOI - 15.12.2051	2.08
Others	28.15
MMI	8.12
NCA	1.52









INDIVIDUAL FUND KOTAK DYNAMIC FLOATING RATE FUND

(ULIF-020-07/12/04-DYFLTRFND-107)

🖺 Market Outlook 🔓 Fund Performance 🔓 Contents 🔓 Individual Funds 🔓 Group Funds 🚮 🔇 🔪 🖂



Investment Objective

Aims to preserve capital and minimize downside risk, with investment in debt and government instruments.

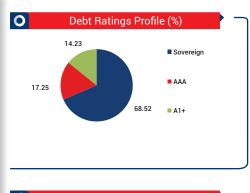
	Date of Inception	ך 🗖
07 th Dece	ember 2004	
¥		_
₹	AUM (in Lakhs)	ך
2,120.72		
₹	NAV	
32,2569		
32.2569		
ж	Fund Manager	ר
Debt :	Manoj Bharadwaj	
æ		
ο <u>Τ</u> ο Ε	Benchmark Details	רי
Debt - 10	00% (CRISIL Liquid)	
(÷))	Modified Duration	

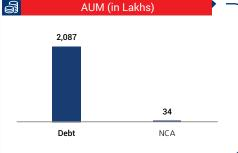
Θ	Modified Dura	tion
Debt	& Money	
Mark	et Instruments :	0.52

C	Asset Allocation	
	Approved (%)	Actual (%)
Gsec	00 - 75	30
Debt	25 - 100	42
MMI / Others	00 - 40	28

Performance Meter		
	Dynamic Floating Rate Fund (%)	Benchmark (%)
1 month	0.3	0.5
3 months	1.2	1.4
6 months	1.1	2.4
1 year	2.1	4.3
2 years	2.8	4.0
3 years	3.9	4.4
4 years	5.2	5.1
5 years	4.7	5.5
6 years	5.0	5.7
7 years	5.4	6.0
10 years	6.8	6.9
Inception	6.8	6.7
Past performance is not necessarily indicative of future performance		

🗐 Portfolio	
Holdings	% to Fund
G-Sec	30.25
9.37% MAH SDL - 04.12.2023	11.32
7.20% MH SDL -09.08.2027	3.24
8.84% PN SDL - 11.06.2024	2.48
8.51% PN SDL - 10.04.2023	2.14
8.92% RJ SDL - 21.11.2022	1.80
9.65% TN SDL - 12.03.2024	1.77
8.85% TN SDL - 17.10.2022	1.70
8.30% Fertilizer Co GOI - 07.12.23	1.57
6.13% GOI - 04.06.2028	0.93
8.68% GJ SDL - 06.02.2023	0.83
Others	2.47
Corporate Debt	41.90
GOI FRB - 07.11.2024	30.57
GOI FRB - 22.09.2033	6.61
HDB Financial services Ltd FBIL MIBOR 3M - 20.10.2022	4.72
MMI	26.25
NCA	1.61







INDIVIDUAL FUND KOTAK GUARANTEED GROWTH FUND

(ULIF-013-27/06/03-GRTGWTFND-107)

🚡 Market Outlook 🔓 Fund Performance 🔓 Contents 🔓 Individual Funds 🔓 Group Funds 🚮 < 🔪 🖂

Holdings

ICICI Bank Ltd.

Equity

Investment Objective

Aims for a high level of capital growth by holding a significant portion in large sized company equities.

% to Fund

19.83

1.73

1.25

1.19

0.87

0.76

0.73 0.68 0.60

0.56 0.55

0.53 0.52 0.51 0.51

0.50

0.49

0.48 0.44 0.40

0.38

6.12 33.59

4.36

3.38 2.97

2.84 1.96

1.83

1.64

1.55

1.37

0.69

11.01

22.93

1.81

1.69

1.23

1.17

0.90

0.85 0.78

0.75 0.75

0.75 12.25 23.14 0.51

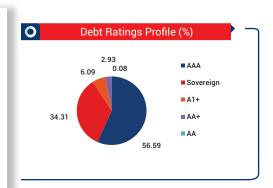
Portfolio

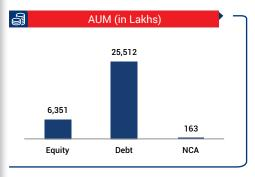
	Date of Inception
27 th June	2003
₹	AUM (in Lakhs)
32,025.6	1
-	
₹	NAV
69.0342	
<u>R</u>	Fund Manager
Equity : Debt :	
Debt .	Manoj Bharadwaj
E	enchmark Details
	0% (BSE 100);
	% (Crisil Composite Bond)
	Modified Duration
Dalato	oney

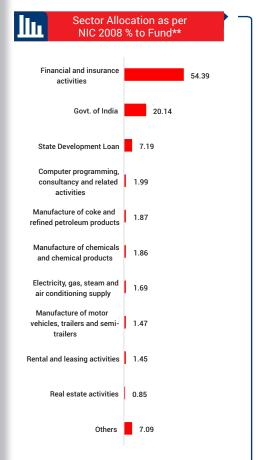
⊕	Asset Allocation	
	Approved (%)	Actual (%)
Equity	00 - 80	20
Gsec / Debt	20 - 60	57
MMI / Others	00 - 40	23

Performance Meter		
	Guaranteed Growth Fund (%)	Benchmark (%)
1 month	-0.7	-1.6
3 months	3.3	5.1
6 months	0.1	-0.2
1 year	0.6	0.3
2 years	5.6	11.6
3 years	-0.6	10.1
4 years	2.1	10.1
5 years	2.1	8.9
6 years	3.5	9.2
7 years	4.7	9.5
10 years	6.9	9.8
Inception	10.5	10.9
Past performance is not necessarily indicative of future performance		

	Reliance Industries Ltd	
	Infosys Ltd.	
	Axis Bank Ltd.	
	State Bank of India.	
	Maruti Suzuki India Ltd	
	Hindustan Unilever Ltd	
	I T C Ltd.	
	Kotak Banking ETF - Dividend Payout Option	
	SBI ETF Nifty Bank	
	UltraTech Cement Ltd.	
	Tata Consultancy Services Ltd.	
	Mahindra & Mahindra Ltd	
	Larsen And Toubro Ltd.	
	HDFC Bank Ltd.	
	SBI Life Insurance Company Ltd.	
	Bajaj Finance Ltd	
	Bharti Airtel Ltd.	
	ICICI Prudential Bank ETF Nifty Bank Index	
ļ	S R F Ltd.	
ļ	Others	
ŀ	G-Sec	
	1.44% INFLATION INDEX GS 2023	
	6.54% GOI - 17.01.2032	
-	7.26% GOI - 22.08.2032	
	7.38% GOI - 20.06.2027	
$\left \right $	7.10% GOI - 18.04.2029	
-	6.85% NABARD - 21.03.2031	
	8.54% REC - 15.11.2028	
-	7.88% GOI - 19.03.2030	
-	6.24% MH SDL - 11.08.2026	
-	6.67% GOI - 17.12.2050	
	Others	
ŀ	Corporate Debt	-
	8.56% REC - 29.11.2028 8.55% HDFC - 27.03.2029	-
	7.38% Cholamandalam Invest and Fin co Ltd - 31.07.2024	
	7.85% PFC - 03.04.2028	-
$\left \right $	5.65% Bajaj Finance Ltd - 10.05.2024	-
$\left \right $	7.05% Embassy Office Parks REIT - 18.10.2026	-
	7.25% HDFC - 17.06.2030	
ŀ	7.50% Sundaram Finance - 07.11.2022	-
$\left \right $	5.78% HDFC - 25.11.2025	-
$\left \right $	7.34% NHB - 07.08.2025	
ŀ	7.34% NHB - 07.08.2025 Others	-
	MMI	
f	NCA	







**NIC 2008 - Industrial sector as defined under National Industrial Classification 2008.

kotak life

INDIVIDUAL FUND KOTAK GUARANTEED BALANCED FUND

(ULIF-010-27/06/03-GRTBALFND-107)

🖫 Market Outlook 🔓 Fund Performance 🗳 Contents 🔓 Individual Funds 🗳 Group Funds 🚮 < 🔪 🖂

kotak life

Investment Objective

Aims for moderate growth by holding a diversified mix of equities and fixed interest instruments.

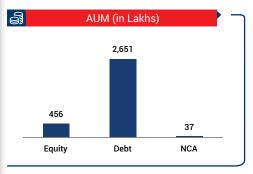
*	Date of Incept	ion 🔷 -
27 th June	2003	
₹	AUM (in Lakh	ns)
3,144.21		
₹	NAV	
62.4650		
Hr.	Fund Manage	er 💽
Equity :	Rohit Agarwa	
Debt :	Manoj Bhara	dwaj
a ja e	Benchmark De	taile
	0% (BSE 100);	talis
	% (Crisil Compo	site Bond)
	, r	,
	Modified Dura	tion
Debt & N	,	
Market Ir	nstruments :	2.72


C	Asset Allocation		
	Approved (%)	Actual (%)	
Equity	00 - 60	15	
Gsec / Debt	20 - 70	61	
MMI / Others	00 - 40	24	

Performance Meter		
	Guaranteed Balanced Fund (%)	Benchmark (%)
1 month	-0.7	-1.3
3 months	2.8	4.3
6 months	-0.1	-0.1
1 year	0.6	0.5
2 years	5.3	9.6
3 years	0.8	9.2
4 years	3.5	9.6
5 years	3.1	8.3
6 years	4.2	8.6
7 years	5.4	9.0
10 years	7.1	9.4
Inception	10.0	9.9
Past performance is not necessarily indicative of future performance		

C Portfolio	
Holdings	% to Fund
Equity	14.51
ICICI Bank Ltd.	1.29
Infosys Ltd.	0.94
Reliance Industries Ltd	0.92
Axis Bank Ltd.	0.60
Maruti Suzuki India Ltd	0.52
State Bank of India.	0.50
I T C Ltd.	0.49
Hindustan Unilever Ltd	0.48
Bajaj Finance Ltd	0.43
Mahindra & Mahindra Ltd	0.41
SBI ETF Nifty Bank	0.41
HDFC Bank Ltd.	0.41
Kotak Banking ETF - Dividend Payout Option	0.41
UltraTech Cement Ltd.	0.39
Larsen And Toubro Ltd.	0.38
Tata Consultancy Services Ltd.	0.36
SBI Life Insurance Company Ltd.	0.30
ICICI Prudential Bank ETF Nifty Bank Index	0.31
S R F Ltd.	0.30
Bharti Airtel Ltd.	0.29
Others	4.34
G-Sec	4.34 29.11
8.54% REC - 15.11.2028	3.35
7.26% GOI - 22.08.2032	2.97
6.54% GOI - 17.01.2032	2.37
1.44% INFLATION INDEX GS 2023	1.98
	1.98
7.43% NABARD - 31.01.2030	
6.45% REC - 07.01.2031	1.49
7.10% GOI - 18.04.2029	1.21
6.67% GOI - 17.12.2050	1.00
7.65% RJ SDL - 29.11.2027	0.83
6.85% NABARD - 21.03.2031	0.61
Others	11.73
	31.60
7.25% HDFC - 17.06.2030	2.73
8.56% REC - 29.11.2028	2.34
8.55% HDFC - 27.03.2029	2.32
7.85% PFC - 03.04.2028	1.93
7.09% HDB Financial services Ltd - 17.04.2023	1.59
10.08% IOT Utkal Energy Services Limited - 20.03.2024	1.57
10.08% IOT Utkal Energy Services Limited - 20.03.2026	1.42
10.08% IOT Utkal Energy Services Limited - 20.03.2025	1.27
7.38% Cholamandalam Invest and Fin co Ltd - 31.07.2024	1.25
	0.98
9.39% LIC Housing Finance - 23.08.2024 - P - 26.08.15	
	14.19 23.60







INDIVIDUAL FUND PENSION CLASSIC OPPORTUNITIES FUND

(ULIF-042-07/01/10-PNCLAOPFND-107)

🖞 Market Outlook 🔓 Fund Performance 🗳 Contents 🗳 Individual Funds 🗳 Group Funds 🚮 🔇 🔪 🖂

kotak life

Investment Objective

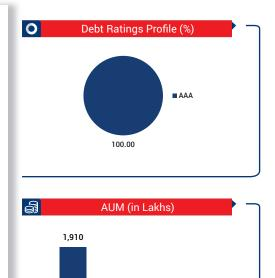
Aims to maximize opportunity for long term capital growth by holding significant portions in a diversified and flexible mix of large/medium sized stocks.

🛗 Da	ate of Incept	ion
07 th Januai	y 2010	J
À 🔊	UM (in Lakh	ns)
2,026.59		J
₹	NAV	ر ا
42.5638		J
<mark>ж</mark> ғ	und Manage	er 🔰
Equity :	Hemant Kana	awala
		awala
Equity : Debt :	Hemant Kana Manoj Bharao	awala dwaj
Equity : Debt : Debt Be	Hemant Kana Manoj Bharad nchmark De	awala dwaj
Equity : Debt : Debt Be	Hemant Kana Manoj Bharao	awala dwaj
Equity : Debt : Debt Be	Hemant Kana Manoj Bharad nchmark De	awala dwaj
Equity : Debt : Equity - 100	Hemant Kana Manoj Bharad nchmark De	awala dwaj tails
Equity : Debt : Equity - 100	Hemant Kana Manoj Bharad nchmark De 0% (BSE 200) odified Dura	awala dwaj tails

C	Asset Allocation	
	Approved (%)	Actual (%)
Equity	75 - 100	94
Gsec / Debt	00 - 25	0
MMI / Others	00 - 25	6

1	Performance	Meter
	Pension Classic Opportunities Fund (%)	Benchmark (%)
1 month	-2.6	-3.6
3 months	9.3	10.4
6 months	2.7	-0.2
1 year	1.4	-1.2
2 years	20.2	25.4
3 years	12.4	16.2
4 years	11.4	12.9
5 years	9.4	11.9
6 years	10.5	12.5
7 years	11.0	12.2
10 years	13.2	12.5
Inception	12.0	10.1
Past performance is not necessarily indicative of future performance		

Portfolio	
Holdings	% to Fund
Equity	94.23
ICICI Bank Ltd.	8.35
Reliance Industries Ltd	7.67
I T C Ltd.	5.93
Infosys Ltd.	5.78
SBI ETF Nifty Bank	5.58
HDFC Bank Ltd.	5.41
Larsen And Toubro Ltd.	4.95
Tata Consultancy Services Ltd.	4.75
Hindustan Unilever Ltd	4.53
Bharti Airtel Ltd.	3.98
Housing Development Finance Corp. Ltd.	3.69
ICICI Prudential Bank ETF Nifty Bank Index	3.32
Maruti Suzuki India Ltd	2.86
Bajaj Finance Ltd	2.86
Kotak Banking ETF - Dividend Payout Option	2.77
Mahindra & Mahindra Ltd	2.76
Titan Industries Ltd	2.19
Axis Bank Ltd.	1.92
UltraTech Cement Ltd.	1.84
Sun Pharmaceuticals Ltd	1.78
Others	11.31
Corporate Debt	0.01
5.50% Britannia Industries Ltd - 03.06.2024	0.01
MMI	5.67
NCA	0.09

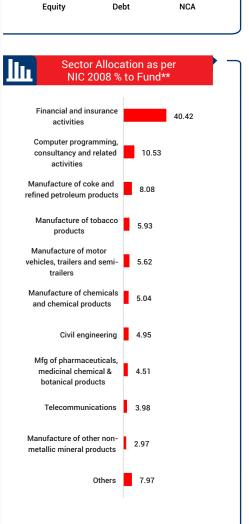


115

Debt

2

NCA



INDIVIDUAL FUND KOTAK PENSION OPPORTUNITIES FUND


(ULIF-032-17/07/09-PNOPPFND-107)

📱 Market Outlook 🔓 Fund Performance 📲 Contents 🗳 Individual Funds 🗳 Group Funds 🚮 🔇 🔪 🖂

kotak life

Investment Objective

Aims to maximize opportunity for long term capital growth by holding significant portions in a diversified and flexible mix of large/medium sized stocks

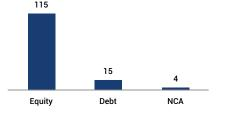



G	Asset Allocation	
	Approved (%)	Actual (%)
Equity	75 - 100	86
Gsec / Debt	00 - 25	0
MMI / Others	00 - 25	14

Performance Meter		
	Pension Opportunities Fund (%)	Benchmark (%)
1 month	-2.7	-3.6
3 months	8.6	10.4
6 months	0.7	-0.2
1 year	-1.3	-1.2
2 years	18.6	25.4
3 years	12.2	16.2
4 years	11.0	12.9
5 years	9.0	11.9
6 years	10.0	12.5
7 years	10.4	12.2
10 years	12.5	12.5
Inception	11.2	11.2
Past performance is not necessarily indicative of future performance		

🛑 Portfolio	
Holdings	% to Fund
Equity	86.08
Reliance Industries Ltd	7.17
ICICI Bank Ltd.	7.01
SBI ETF Nifty Bank	5.24
Infosys Ltd.	5.22
HDFC Bank Ltd.	4.74
Larsen And Toubro Ltd.	4.25
Hindustan Unilever Ltd	4.01
Housing Development Finance Corp. Ltd.	3.70
Bharti Airtel Ltd.	3.66
Mahindra & Mahindra Ltd	3.15
Tata Consultancy Services Ltd.	3.09
Maruti Suzuki India Ltd	2.92
Asian Paints Ltd	2.74
Bajaj Finance Ltd	2.32
State Bank of India.	2.15
Axis Bank Ltd.	2.07
ICICI Prudential Bank ETF Nifty Bank Index	2.05
Titan Industries Ltd	2.04
UltraTech Cement Ltd.	1.83
Cipla Ltd.	1.69
Others	15.02
Corporate Debt	0.01
5.50% Britannia Industries Ltd - 03.06.2024	0.01
MMI	11.27
NCA	2.64







INDIVIDUAL FUND PENSION FRONTLINE EQUITY FUND

(ULIF-044-11/01/10-PNFRLEQFND-107)

🚡 Market Outlook 🔓 Fund Performance 🔓 Contents 🔓 Individual Funds 🔓 Group Funds 🚮 < 🔪 🖂

Investment Objective

Aims for a high level of capital growth by holding a significant portion in large sized company equities.

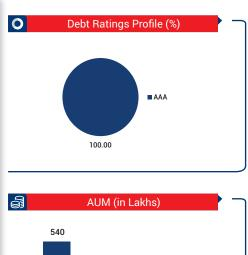
	Date of Inception	ר 📕
11 th Janu	iary 2010	J
ě	AUM (in Lakhs)	ר 🕨
591.43		J
₹	NAV	ר 🕨
42.0027		J
ж,	Fund Manager	ר 🕨
Faulture	Hemant Kanawala	
Equity :	i i ci i	
Debt :	Manoj Bharadwaj	
Debt :	Manoj Bharadwaj	
Debt :	i i ci i	 ר •
Debt :	Manoj Bharadwaj	 ۲
Debt :	Manoj Bharadwaj Benchmark Details	
Debt :	Manoj Bharadwaj Benchmark Details	

Debt & Money Market Instruments : 0.01

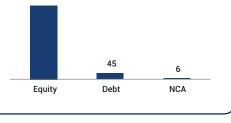
C	Asset Allocation	
	Approved (%)	Actual (%)
Equity	60 - 100	91
Gsec / Debt	00 - 40	0
MMI / Others	00 - 40	9

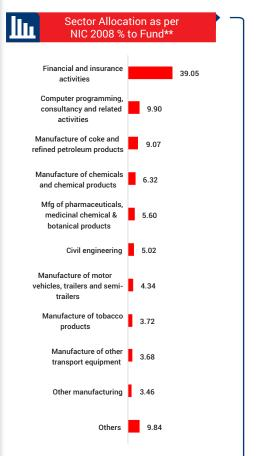
.	Performance	Meter
	Pension Frontline Equity Fund (%)	Benchmark (%)
1 month	-2.0	-3.6
3 months	9.7	9.7
6 months	2.0	-0.8
1 year	1.1	-1.7
2 years	22.0	24.2
3 years	14.1	14.9
4 years	12.5	12.1
5 years	10.9	11.6
6 years	11.4	12.1
7 years	11.7	11.7
10 years	13.4	11.9
Inception	11.9	9.7
	ormance is not of future perfo	

Portfolio	
Holdings	% to Fund
Equity	91.35
Reliance Industries Ltd	7.49
ICICI Bank Ltd.	7.30
Infosys Ltd.	5.50
Larsen And Toubro Ltd.	5.02
SBI ETF Nifty Bank	4.70
HDFC Bank Ltd.	4.44
I T C Ltd.	3.72
Axis Bank Ltd.	3.64
Hindustan Unilever Ltd	3.56
Titan Industries Ltd	3.46
Tata Consultancy Services Ltd.	3.27
Bharti Airtel Ltd.	3.16
Bajaj Finance Ltd	3.03
Asian Paints Ltd	2.76
Mahindra & Mahindra Ltd	2.61
Eicher Motors Ltd.	2.32
Cipla Ltd.	2.31
ICICI Prudential Bank ETF Nifty Bank Index	2.22
Kotak Banking ETF - Dividend Payout Option	2.20
Sun Pharmaceuticals Ltd	2.05
Others	16.62
Corporate Debt	0.01
5.50% Britannia Industries Ltd - 03.06.2024	0.01
MMI	7.61
NCA	1.04



kotak life





INDIVIDUAL FUND PENSION GUARANTEE FUND

(ULIF-038-21/12/09-PNGRTFND-107)

🚡 Market Outlook 🔓 Fund Performance 🔓 Contents 🔓 Individual Funds 🔓 Group Funds 🚮 🔇 🔪 🖂

Investment Objective

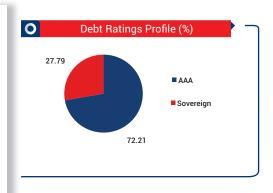
Aims to provide stable, long-term inflation beating growth over medium to long-term and defend capital against short-term capital shocks

🛗 Date of Inception
21 st December 2009
👌 🛛 AUM (in Lakhs)
1,998.14
₹ NAV
24.5284
😃 Fund Manager 🕨 🗖
Equity : Hemant Kanawala Debt : Manoj Bharadwaj
🕂 Benchmark Details –
Equity - 37.5% (Nifty); Debt - 62.5% (Crisil Composite Bond)
Modified Duration
Debt & Money Market Instruments : 1.19
Asset Allocation
Approved (%) Actual (%)

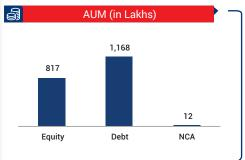
G	ASSEL AIIUCALIUII	
	Approved (%)	Actual (%)
Equity	00 - 75	41
Gsec / Debt	00 - 100	27
MMI / Others	00 - 100	32


A Performance Meter		Meter
	Pension Guarantee Fund (%)	Benchmark (%)
1 month	-1.7	-1.6
3 months	3.5	4.4
6 months	-0.5	-0.6
1 year	-1.6	-0.1
2 years	12.6	10.8
3 years	8.5	9.6
4 years	7.7	9.9
5 years	7.5	8.8
6 years	7.7	9.1
7 years	7.9	9.3
10 years	7.7	9.6
Inception	7.3	9.0
Past perfo	rmance is not of future perfo	necessarily ormance

Holdings	% to Fund
Equity	40.91
Reliance Industries Ltd	3.66
HDFC Bank Ltd.	2.89
Infosys Ltd.	2.85
ICICI Bank Ltd.	2.78
Housing Development Finance Corp. Ltd.	1.92
I T C Ltd.	1.81
Tata Consultancy Services Ltd.	1.72
Hindustan Unilever Ltd	1.57
Larsen And Toubro Ltd.	1.50
Bharti Airtel Ltd.	1.39
Asian Paints Ltd	0.98
State Bank of India.	0.94
Bajaj Finance Ltd	0.90
Maruti Suzuki India Ltd	0.90
Axis Bank Ltd.	0.90
Mahindra & Mahindra Ltd	0.88
Sun Pharmaceuticals Ltd	0.79
Titan Industries Ltd	0.66
National Thermal Power Corporation Ltd	0.59
Power Grid Corporation of India Ltd	0.56
Others	10.74
G-Sec	17.27
1.44% INFLATION INDEX GS 2023	6.61
7.54% GOI - 23.05.2036	1.01
9.72% PN SDL - 28.08.2023	0.64
8.90% KA SDL - 19.12.2022	0.55
8.09% REC - 21.03.2028	0.52
8.06% REC - 27.03.2028	0.51
8.30% Fertilizer Co GOI - 07.12.23	0.48
8.13% GOI - 22.06.2045	0.42
6.67% GOI - 17.12.2050	0.31
8.58% GJ SDL - 23.01.2023	0.25
Others	5.97
Corporate Debt	9.68
8.57% REC - 21.12.2024	1.02
8.83% EXIM- 09.01.2023	1.01
7.83% LIC Housing Finance - 25.09.2026 P 26.11.2020	0.99
8.95% PFC - 10.10.2028	0.53
8.63% REC - 25.08.2028	0.53
9.34% REC - 25.08.2024	0.52
8.13% PGC - 25.04.2029	0.51
7.95% REC - 12.03.2027	0.51
8.52% LIC Housing Finance - 03.03.2025	0.51
8.50% LIC Housing Finance - 29.08.2025	0.51
Others	3.05
MMI	31.52
NCA	0.62



kotak life





INDIVIDUAL FUND KOTAK PENSION GROWTH FUND

(ULIF-030-07/01/09-PNGWTFND-107)

🚡 Market Outlook 🔓 Fund Performance 🔓 Contents 🔓 Individual Funds 🔓 Group Funds 🚮 🔇 🔪 🖂

Investment Objective

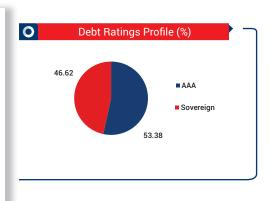
Aims for a high level of capital growth by holding a significant portion in large sized company equities.

	Date of Incepti	on
07 th Janu	ary 2009	
	AUM (in Lakh	
226.86		5)
₹	NAV	
28.4848		
LL .	Fund Manage	r
Equity : Debt :	Hemant Kana Manoj Bharad	
E E	Benchmark Det	ails
	0% (BSE 100);	ite Dand)
Dept - 00	% (Crisil Compos	site bond)
	Modified Durat	ion
Debt & M	loney astruments :	1.68

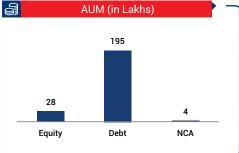
⊕	Asset Allocation		
	Approved (%)	Actual (%)	
Equity	00 - 80	12	
Gsec / Debt	20 - 60	55	
MMI / Others	00 - 40	33	

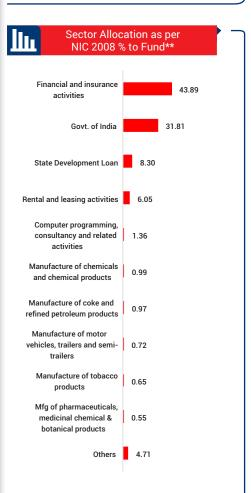
A F	Performance Meter	
	Pension Growth Fund (%)	Benchmark (%)
1 month	-0.4	-1.6
3 months	2.5	5.1
6 months	0.7	-0.2
1 year	1.8	0.3
2 years	4.7	11.6
3 years	-1.5	10.1
4 years	1.5	10.1
5 years	1.6	8.9
6 years	3.0	9.2
7 years	4.3	9.5
10 years	6.5	9.8
Inception	7.9	10.5
	ormance is not of future perfo	

Portfolio		
Holdings	% to Fund	
Equity	12.30	
Reliance Industries Ltd	0.88	
Infosys Ltd.	0.68	
I T C Ltd.	0.65	
SBI ETF Nifty Bank	0.61	
Housing Development Finance Corp. Ltd.	0.57	
ICICI Bank Ltd.	0.54	
HDFC Bank Ltd.	0.50	
Larsen And Toubro Ltd.	0.49	
Hindustan Unilever Ltd	0.49	
ICICI Prudential Bank ETF Nifty Bank Index	0.43	
Bharti Airtel Ltd.	0.42	
Tata Consultancy Services Ltd.	0.40	
Mahindra & Mahindra Ltd	0.32	
Kotak Banking ETF - Dividend Payout Option	0.31	
Asian Paints Ltd	0.29	
State Bank of India.	0.29	
Sun Pharmaceuticals Ltd	0.28	
Maruti Suzuki India Ltd	0.27	
Axis Bank Ltd.	0.26	
Bajaj Finance Ltd	0.23	
Others	3.41	
G-Sec	40.11	
6.79% GOI - 15.05.2027	17.29	
1.44% INFLATION INDEX GS 2023	9.98	
8.30% Fertilizer Co GOI - 07.12.23	0.86	
9.72% PN SDL - 28.08.2023	0.63	
9.39% GJ SDL - 20.11.2023	0.55	
8.13% GOI - 22.06.2045	0.49	
8.72% TN SDL -19.09.2026	0.45	
6.65% Fertilizer Co GOI - 29.01.23	0.41	
9.69% PN SDL - 12.02.2024	0.40	
8.44% RJ SDL - 27.06.2028	0.36	
Others	8.67	
Corporate Debt	15.09	
9.39% LIC Housing Finance - 23.08.2024 - P - 26.08.15	4.52	
8.57% REC - 21.12.2024	4.51	
10.08% IOT Utkal Energy Services Limited - 20.03.2025	4.15	
10.08% IOT Utkal Energy Services Limited - 20.03.2027	1.89	
MMI	30.85	
NCA	1.65	



kotak life





INDIVIDUAL FUND KOTAK PENSION FLOOR FUND

(ULIF-031-13/07/09-PNFLRFND-107)

🚡 Market Outlook 🔓 Fund Performance 🔓 Contents 🔓 Individual Funds 🔓 Group Funds 🚮 🔇 🔪 🖂

Investment Objective

Aims to provide stable, long-term inflation beating growth over medium to long-term and defend capital against short-term capital shocks.

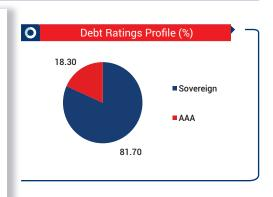
. I	Date of Inceptior	1
13 th July	2009	
	AUM (in Lakhs)	
228.93		
F	NAV	
21.1132	NAV	
Ł	Fund Manager	
Equity : Debt :	Hemant Kanawa Manoj Bharadwa	
e B	enchmark Detai	ls
	7.5% (Nifty); .5% (Crisil Compos	ite Bond
2	Modified Duratio	n
Debt & M	oney	

œ	Asset Allocation	
	Approved (%)	Actual (%)
Equity	00 - 75	15
Gsec / Debt	00 - 100	77
MMI / Others	00 - 40	8

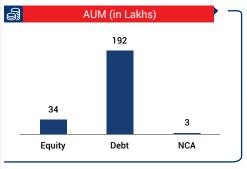
.	Performance Meter	
	Pension Floor Fund (%)	Benchmark (%)
1 month	-0.1	-1.6
3 months	4.2	4.4
6 months	1.5	-0.6
1 year	4.1	-0.1
2 years	7.2	10.8
3 years	2.3	9.6
4 years	4.5	9.9
5 years	3.8	8.8
6 years	4.7	9.1
7 years	5.7	9.3
10 years	6.1	9.6
Inception	5.8	9.4

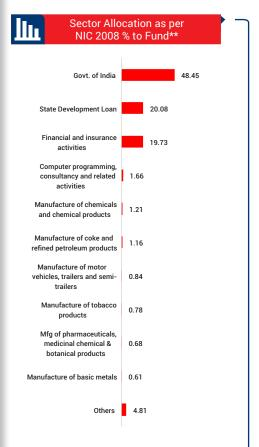
Past performance is not necessarily indicative of future performance

Portfolio		
Holdings	% to Fund	
Equity	14.64	
Reliance Industries Ltd	1.05	
Infosys Ltd.	0.86	
I T C Ltd.	0.78	
SBI ETF Nifty Bank	0.73	
ICICI Bank Ltd.	0.69	
Housing Development Finance Corp. Ltd.	0.62	
Larsen And Toubro Ltd.	0.61	
HDFC Bank Ltd.	0.60	
Hindustan Unilever Ltd	0.59	
Tata Consultancy Services Ltd.	0.52	
ICICI Prudential Bank ETF Nifty Bank Index	0.52	
Bharti Airtel Ltd.	0.51	
Asian Paints Ltd	0.37	
Mahindra & Mahindra Ltd	0.36	
State Bank of India.	0.35	
Sun Pharmaceuticals Ltd	0.34	
Axis Bank Ltd.	0.31	
Maruti Suzuki India Ltd	0.31	
Bajaj Finance Ltd	0.29	
Titan Industries Ltd	0.25	
Others	4.00	
G-Sec	68.53	
1.44% INFLATION INDEX GS 2023	37.33	
8.13% GOI - 22.06.2045	1.29	
8.72% TN SDL -19.09.2026	1.16	
9.50% MAH SDL - 18.12.2023	1.10	
6.65% Fertilizer Co GOI - 29.01.23	1.07	
7.40% GOI 2035 - 09.09.35	0.95	
8.44% RJ SDL - 27.06.2028	0.95	
9.29% PN SDL - 09.10.2023	0.90	
8.17% GOI - 01.12.2044	0.87	
9.87% PN SDL - 14.08.2023	0.83	
Others	22.07	
Corporate Debt	8.80	
7.49% IRFC - 30.05.2027	4.36	
7.83% LIC Housing Finance - 25.09.2026 P 26.11.2020	4.31	
8.49% NTPC - 25.03.2025	0.13	
MMI	6.55	
NCA	1.48	



kotak life





INDIVIDUAL FUND PENSION FLOOR FUND II

(ULIF-043-08/01/10-PNFLRKFND2-107)

📱 Market Outlook 🔓 Fund Performance 📲 Contents 🖺 Individual Funds 🔓 Group Funds 🚮 🔇 🔪 🖂

Investment Objective

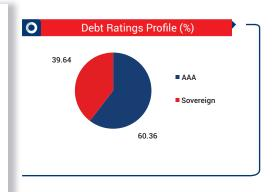
Aims to provide stable, long-term inflation beating growth over medium to long-term and defend capital against short-term capital shocks.

	Date of Inception
08 th Janu	uary 2010
X	
₹	AUM (in Lakhs)
865.20	
₹	NAV
21.0090	
<u>R</u>	Fund Manager
Equity : Debt :	Hemant Kanawala Manoj Bharadwaj
T E	Benchmark Details
	87.5% (Nifty); 5% (Crisil Composite Bond)
<u> </u>	Modified Duration
Debt & N	loney hstruments : 1.52

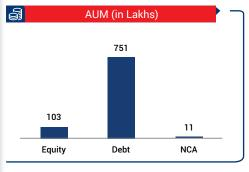
Ċ	Asset Allocation		
	Approved (%)	Actual (%)	
Equity	00 - 75	12	
Gsec / Debt	00 - 100	57	
MMI / Others	00 - 40	31	

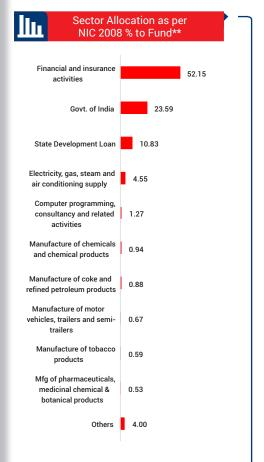
A F	Performance Meter		
	Pension Floor Fund II (%)	Benchmark (%)	
1 month	-0.2	-1.6	
3 months	3.2	4.4	
6 months	1.1	-0.6	
1 year	2.8	-0.1	
2 years	6.2	10.8	
3 years	1.7	9.6	
4 years	4.3	9.9	
5 years	3.7	8.8	
6 years	4.6	9.1	
7 years	5.6	9.3	
10 years	6.1	9.6	
Inception	6.0	8.8	
Past performance is not necessarily indicative of future performance			

📄 Portfolio	
Holdings	% to Fund
Equity	11.91
Reliance Industries Ltd	0.80
ICICI Bank Ltd.	0.69
Infosys Ltd.	0.66
I T C Ltd.	0.59
SBI ETF Nifty Bank	0.55
Housing Development Finance Corp. Ltd.	0.53
Larsen And Toubro Ltd.	0.46
Hindustan Unilever Ltd	0.46
HDFC Bank Ltd.	0.41
Tata Consultancy Services Ltd.	0.40
ICICI Prudential Bank ETF Nifty Bank Index	0.39
Bharti Airtel Ltd.	0.39
Kotak Banking ETF - Dividend Payout Option	0.31
Asian Paints Ltd	0.29
Mahindra & Mahindra Ltd	0.28
Maruti Suzuki India Ltd	0.27
State Bank of India.	0.26
Sun Pharmaceuticals Ltd	0.26
Bajaj Finance Ltd	0.25
Axis Bank Ltd.	0.24
Others	3.44
G-Sec	36.79
1.44% INFLATION INDEX GS 2023	16.84
7.54% GOI - 23.05.2036	2.32
9.72% PN SDL - 28.08.2023	1.43
8.09% REC - 21.03.2028	1.19
8.06% REC - 27.03.2028	1.18
8.30% Fertilizer Co GOI - 07.12.23	0.96
8.58% GJ SDL - 23.01.2023	0.55
8.38% 63 SDL - 23.01.2023 8.72% TN SDL - 19.09.2026	0.33
6.65% Fertilizer Co GOI - 29.01.23	0.47
9.50% Ferlinzer Co GOI - 29.01.23	0.45
Others Corporate Debt	10.96 20.59
7.85% PFC - 03.04.2028	3.51
8.57% REC - 21.12.2024	2.37
3.83% EXIM- 09.01.2023	2.33
9.30% PGC - 28.06.2024	1.49
	-
9.25% PGC - 26.12.2023	1.48
9.34% REC - 25.08.2024	1.19
8.13% PGC - 25.04.2029	1.18
3.40% HDFC - 23.01.2025	1.17
8.50% LIC Housing Finance - 29.08.2025	1.17
8.47% LIC Housing Finance - 15.06.2026 P	1.16
15.07.19	
	3.54 29.46



kotak life





INDIVIDUAL FUND KOTAK PENSION BALANCED FUND

(ULIF-011-27/06/03-PNBALFND-107)

📱 Market Outlook 🔓 Fund Performance 🔓 Contents 🔓 Individual Funds 🚱 Group Funds 🚮 < 📡

Investment Objective

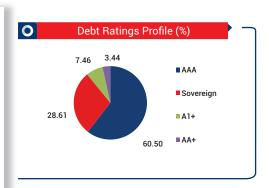
Aims for moderate growth by holding a diversified mix of equities and fixed interest instruments.

	Date of Inception
27 th June	2003
	AUM (in Lakhs)
4,051.03	
7	NAV
61.8013	
Ł	Fund Manager
Equity : Debt :	Hemant Kanawala Manoj Bharadwaj
E E	Benchmark Details
	0% (BSE 100); % (Crisil Composite Bond)
	Modified Duration
Debt & M	loney hstruments : 2.71

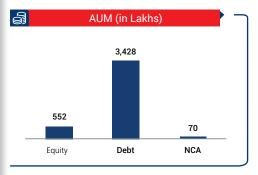
œ	Asset Allocation		
	Approved (%)	Actual (%)	
Equity	00 - 60	14	
Gsec / Debt	20 - 70	61	
MMI / Others	00 - 40	25	


A P	Performance Meter	
	Pension Balanced Fund (%)	Benchmark (%)
1 month	-0.7	-1.3
3 months	2.4	4.3
6 months	0.0	-0.1
1 year	0.4	0.5
2 years	4.1	9.6
3 years	0.1	9.2
4 years	2.9	9.6
5 years	2.6	8.3
6 years	3.8	8.6
7 years	5.0	9.0
10 years	6.8	9.4
Inception	9.9	9.9
	rmance is not of future perfo	

Equity13.63Reliance Industries Ltd1.04Infosys Ltd.0.85ICICI Bank Ltd.0.82SBI ETF Nifty Bank0.66IT C Ltd.0.60HDFC Bank Ltd.0.59Housing Development Finance Corp. Ltd.0.58ICICI Prudential Bank ETF Nifty Bank Index0.58Tata Consultancy Services Ltd.0.51Larsen And Toubro Ltd.0.50Hindustan Unilever Ltd0.44Bharti Airtel Ltd.0.43Asian Paints Ltd0.22Sun Pharmaceuticals Ltd0.23State Bank of India.0.23Others3.73G-Sec30.187.26% GOI - 22.08.20322.947.10% GOI - 18.04.20292.547.38% GOI - 20.06.20272.368.54% REC - 15.11.20280.820.4% MH SDL - 11.08.20261.526.45% REC - 07.01.20311.167.05% AP SDL 01.09.20350.947.25% HDFC - 17.03.20291.807.25% HDFC - 27.03.20291.807.25% HDFC - 27.03.20291.807.25% HDFC - 7.03.20291.807.25% HDFC - 7.03.20291.807.25% HDFC - 7.03.20291.657.38% Cholamandalam Invest and Fin co Itd-1.229.39% LIC Housing Finance - 23.08.2024 - P - 26.08.150.967.35% Cholamandalam Invest and Fin co Itd-2.966.55% KDelamandalam Invest and Fin co Itd-0.967.05% Embassy Office Parks REIT - 18.10.20260.966.75% Cholamandalam Invest and Fin co Itd-2.96 <th>🗐 Portfolio</th> <th></th>	🗐 Portfolio	
Reliance Industries Ltd1.04Infosys Ltd.0.85ICICI Bank Ltd.0.82SBI ETF Nifty Bank0.66IT C Ltd.0.60HDFC Bank Ltd.0.59Housing Development Finance Corp. Ltd.0.51Larsen And Toubro Ltd.0.50Hindustan Unilever Ltd0.44Bharti Airtel Ltd.0.43Kotak Banking ETF - Dividend Payout Option0.44Bharti Airtel Ltd.0.23Manuti Suzuki India Ltd0.25Bajaj Finance Ltd0.23State Bank of India.0.23Others3.73G-Sec30.187.26% GOI - 22.08.20322.947.10% GOI - 18.04.20292.547.38% GOI - 20.06.20272.368.54% REC - 15.11.20282.346.54% GOI - 7.01.20311.167.05% AP SDL 01.09.20350.947.54% GOI - 23.05.20360.876.67% GOI - 17.12.20500.82Others12.59Corporate Debt30.748.56% REC - 29.11.20281.828.55% HDFC - 27.03.20291.807.38% Cholamandalam Invest and Fin co Itd - 2.08.151.017.38% Cholamandalam Invest and Fin co Itd - 2.0050.967.38% Cholamandalam Invest and Fin co Itd - 2.00240.960.95% Cholamandalam Invest and Fin co Itd - 2.00240.960.95% Cholamandalam Invest and Fin co Itd - 2.003.00250.960.95% Cholamandalam Invest and Fin co Itd - 2.0050.960.96% Cholamandalam Invest and Fin co Itd - 2.00	Holdings	% to Fund
Infosys Ltd. 0.85 ICICI Bank Ltd. 0.82 SBI ETF Nifty Bank 0.66 IT C Ltd. 0.60 HDFC Bank Ltd. 0.59 Housing Development Finance Corp. Ltd. 0.58 ICICI Prudential Bank ETF Nifty Bank Index 0.58 Tata Consultancy Services Ltd. 0.51 Larsen And Toubro Ltd. 0.44 Bharti Airtel Ltd. 0.43 Asian Paints Ltd 0.43 Asian Paints Ltd 0.28 Maruti Suzuki India Ltd 0.25 Baja Finance Ltd 0.23 State Bank of India. 0.23 Others 3.73 GeSec 30.18 7.26% GOI - 22.08.2032 2.94 7.10% GOI - 18.04.2029 2.54 7.38% GOI - 20.05.2037 2.36 8.54% REC - 15.11.2028 0.82 0.54% GOI - 17.01.2031 1.16 7.05% AP SDL 01.09.2035 0.94 7.55% AP SDL 01.09.2035 0.84 8.55% HDFC - 27.03.2029 1.80 7.25% Cholamandalam Invest and Fin co Ltd - 1.22	Equity	13.63
CICI Bank Ltd. 0.82 SBI ETF Nifty Bank 0.66 IT C Ltd. 0.60 HDFC Bank Ltd. 0.59 Housing Development Finance Corp. Ltd. 0.58 ICICI Prudential Bank ETF Nifty Bank Index 0.51 Larsen And Toubro Ltd. 0.50 Hindustan Unilever Ltd 0.44 Bharti Airtel Ltd. 0.43 Asian Paints Ltd 0.28 Maruti Suzuki India Ltd 0.25 Baja Finance Ltd 0.23 State Bank of India. 0.23 Others 3.73 GeSec 30.18 7.26% GOI - 22.08.2032 2.94 7.10% GOI - 18.04.2029 2.54 7.38% GOI - 20.06.2027 2.36 8.54% REC - 15.11.2028 2.34 6.54% GOI - 17.01.2031 1.16 7.05% AP SDL 01.09.2035 0.94 7.54% GOI - 22.03.2032 2.94 7.54% GOI - 23.05.2036 0.87 6.67% GOI - 17.12.2050 0.82 Others 1.82 8.55% HDFC - 27.03.2029 1.80 <td>Reliance Industries Ltd</td> <td>1.04</td>	Reliance Industries Ltd	1.04
SBI ETF Nifty Bank 0.66 I T C Ltd. 0.60 HDFC Bank Ltd. 0.59 Housing Development Finance Corp. Ltd. 0.58 ICICI Prudential Bank ETF Nifty Bank Index 0.58 Tata Consultancy Services Ltd. 0.51 Larsen And Toubro Ltd. 0.50 Hindustan Unilever Ltd 0.44 Bharti Airtel Ltd. 0.43 Asian Paints Ltd 0.28 Maruti Suzuki India Ltd 0.25 Bajaj Finance Ltd 0.23 State Bank of India. 0.23 Others 3.73 GSec 30.18 7.26% GOI - 22.08.2032 2.94 7.10% GOI - 18.04.2029 2.54 7.38% GOI - 20.06.2027 2.36 8.54% REC - 15.11.2028 2.34 6.54% GOI - 17.01.2032 0.94 7.55% APSL 01.09.2035 0.94 7.56% GOI - 17.02.030 1.65 7.38% Cholamandalam Invest and Fin co Ltd- 31.07.2024 1.02 9.39% LIC Housing Finance - 23.08.2024 - P - 1.01 1.22 9.39% LIC Housing Finance - 23.08.2024 - P - 1.01 <td>Infosys Ltd.</td> <td>0.85</td>	Infosys Ltd.	0.85
I C Ltd. 0.60 HDFC Bank Ltd. 0.59 Housing Development Finance Corp. Ltd. 0.58 ICICI Prudential Bank ETF Nifty Bank Index 0.58 Tata Consultancy Services Ltd. 0.51 Larsen And Toubro Ltd. 0.50 Hindustan Unilever Ltd 0.44 Bharti Airtel Ltd. 0.43 Asian Paints Ltd 0.30 Mahindra & Mahindra Ltd 0.25 Bajaj Finance Ltd 0.25 Bajaj Finance Ltd 0.23 Others 3.73 GSec 30.18 7.26% GOI - 22.08.2032 2.94 7.10% GOI - 18.04.2029 2.54 7.38% GOI - 20.06.2027 2.36 8.54% REC - 15.11.2028 2.34 6.54% GOI - 17.01.2032 1.10 7.05% AP SDL 01.09.2035 0.94 7.55% APEC - 27.03.2029 1.80 7.25% HDFC - 27.03.2029 1.80 7.38% Cholamandalam Invest and Fin co Ltd - 31.07.2024 1.02 7.38% Cholamandalam Invest and Fin co Ltd - 21.02 0.96 7.35% Cholamandalam Invest and Fin co Ltd - 21.02.02 0.96 7.35% Cholamandalam Invest a	ICICI Bank Ltd.	0.82
HDFC Bank Ltd. 0.159 HOUSING Development Finance Corp. Ltd. 0.58 ICICI Prudential Bank ETF Nifty Bank Index 0.58 Tata Consultancy Services Ltd. 0.51 Larsen And Toubro Ltd. 0.50 Hindustan Unilever Ltd 0.44 Bharti Airtel Ltd. 0.43 Asian Paints Ltd 0.28 Maruti Suzuki India Ltd 0.27 Sun Pharmaceuticals Ltd 0.23 State Bank of India. 0.23 Others 3.73 G-Sec 30.18 7.26% GOI - 22.08.2032 2.94 7.10% GOI - 18.04.2029 2.54 7.38% GOI - 20.06.2027 2.36 8.54% REC - 15.11.2028 2.34 6.54% GOI - 17.01.2031 1.16 7.05% AP SDL 01.09.2035 0.94 7.54% GOI - 27.03.2029 1.80 7.25% HDFC - 27.03.2029 1.80 7.25% HDFC - 17.06.2030 1.65 7.38% Cholamandalam Invest and Fin co Ltd - 31.07.2024 1.22 9.39% LIC Housing Finance - 23.08.2024 - P - 26.08.15 1.00 7.34% NHB - 07.08.	SBI ETF Nifty Bank	0.66
Housing Development Finance Corp. Ltd. 0.58 ICICI Prudential Bank ETF Nifty Bank Index 0.58 Tata Consultancy Services Ltd. 0.51 Larsen And Toubro Ltd. 0.50 Hindustan Unilever Ltd 0.48 Kotak Banking ETF - Dividend Payout Option 0.44 Bharti Airtel Ltd. 0.43 Asian Paints Ltd 0.28 Maruti Suzuki India Ltd 0.27 Sun Pharmaceuticals Ltd 0.23 State Bank of India. 0.23 Others 3.73 G-Sec 30.18 7.26% GOI - 22.08.2032 2.94 7.10% GOI - 18.04.2029 2.54 7.38% GOI - 20.06.2027 2.36 8.54% REC - 15.11.2028 2.34 6.54% GOI - 17.01.2032 2.10 6.24% MH SDL - 11.08.2026 1.52 6.45% GOI - 17.12.2050 0.82 Others 12.59 Corporate Debt 30.74 8.56% REC - 29.11.2028 1.82 8.55% HDFC - 27.03.2029 1.80 7.25% HDFC - 17.06.2030 1.65	I T C Ltd.	0.60
CICICI Prudential Bank ETF Nifty Bank Index 0.58 Tata Consultancy Services Ltd. 0.51 Larsen And Toubro Ltd. 0.50 Hindustan Unilever Ltd 0.48 Kotak Banking ETF - Dividend Payout Option 0.44 Bharti Airtel Ltd. 0.43 Asian Paints Ltd 0.28 Maruti Suzuki India Ltd 0.27 Sun Pharmaceuticals Ltd 0.23 State Bank of India. 0.23 Others 3.73 GeSec 30.18 7.26% GOI - 22.08.2032 2.94 7.10% GOI - 18.04.2029 2.54 6.54% GOI - 17.01.2032 2.10 6.24% MH SDL - 11.08.2026 1.52 6.45% REC - 07.01.2031 1.16 7.05% AP SDL 01.09.2035 0.94 7.54% GOI - 23.05.2036 0.87 6.67% GOI - 17.12.2050 0.82 Others 12.59 Corporate Debt 30.74 8.56% REC - 29.11.2028 1.82 8.55% HDFC - 17.06.2030 1.65 7.38% Cholamandalam Invest and Fin co Ltd - 31.07 1.22	HDFC Bank Ltd.	0.59
Tata Consultancy Services Ltd. 0.51 Larsen And Toubro Ltd. 0.50 Hindustan Unilever Ltd 0.48 Kotak Banking ETF - Dividend Payout Option 0.44 Bharti Airtel Ltd. 0.43 Asian Paints Ltd 0.28 Maruti Suzuki India Ltd 0.27 Sun Pharmaceuticals Ltd 0.23 State Bank of India. 0.23 Others 3.73 G-Sec 30.18 7.26% GOI - 22.08.2032 2.94 7.10% GOI - 18.04.2029 2.54 6.54% GOI - 20.06.2027 2.36 8.54% REC - 15.11.2028 2.34 6.54% GOI - 17.01.2031 1.16 7.05% AP SDL 01.09.2035 0.94 7.54% GOI - 23.05.2036 0.87 6.67% GOI - 17.12.2050 0.82 Others 12.59 Corporate Debt 30.74 8.56% REC - 29.11.2028 1.82 8.55% HDFC - 17.06.2030 1.65 7.38% Cholamandalam Invest and Fin co Ltd - 1.22 9.39% LIC Housing Finance - 23.08.2024 - P - 1.01	Housing Development Finance Corp. Ltd.	0.58
Larsen And Toubro Ltd. 0.50 Hindustan Unilever Ltd 0.48 Kotak Banking ETF - Dividend Payout Option 0.44 Bharti Airtel Ltd. 0.43 Asian Paints Ltd 0.30 Mahindra & Mahindra Ltd 0.28 Maruti Suzuki India Ltd 0.27 Sun Pharmaceuticals Ltd 0.25 Bajaj Finance Ltd 0.23 State Bank of India. 0.23 Others 3.73 G-Sec 30.18 7.26% GOI - 22.08.2032 2.94 7.10% GOI - 18.04.2029 2.54 7.38% GOI - 20.06.2027 2.36 8.54% REC - 15.11.2028 2.34 6.54% GOI - 17.01.2032 2.10 6.45% REC - 07.01.2031 1.16 7.05% AP SDL 01.09.2035 0.94 7.54% GOI - 17.12.2050 0.82 Others 12.59 Corporate Debt 30.74 8.55% HDFC - 27.03.2029 1.80 7.25% HDFC - 17.06.2030 1.65 7.38% Cholamandalam Invest and Fin co Ltd - 31.07 1.22 9.39% LIC Ho	ICICI Prudential Bank ETF Nifty Bank Index	0.58
Hindustan Unilever Ltd 0.48 Kotak Banking ETF - Dividend Payout Option 0.44 Bharti Airtel Ltd. 0.43 Asian Paints Ltd 0.30 Mahindra & Mahindra Ltd 0.28 Maruti Suzuki India Ltd 0.27 Sun Pharmaceuticals Ltd 0.25 Bajaj Finance Ltd 0.23 State Bank of India. 0.23 Others 3.73 G-Sec 30.18 7.26% GOI - 22.08.2032 2.94 7.10% GOI - 18.04.2029 2.54 7.38% GOI - 20.06.2027 2.36 8.54% REC - 15.11.2028 2.34 6.54% GOI - 17.01.2032 2.10 6.24% MH SDL - 11.08.2026 1.52 6.45% REC - 07.01.2031 1.16 7.05% AP SDL 01.09.2035 0.94 7.54% GOI - 17.12.2050 0.82 Others 12.59 Corporate Debt 30.74 8.55% HDFC - 27.03.2029 1.80 7.25% HDFC - 17.06.2030 1.65 7.38% Cholamandalam Invest and Fin co Ltd - 31.07 1.22 9.39% LIC Hou	Tata Consultancy Services Ltd.	0.51
Kotak Banking ETF - Dividend Payout Option 0.44 Bharti Airtel Ltd. 0.43 Asian Paints Ltd 0.30 Mahindra & Mahindra Ltd 0.28 Maruti Suzuki India Ltd 0.27 Sun Pharmaceuticals Ltd 0.25 Bajaj Finance Ltd 0.23 State Bank of India. 0.23 Others 3.73 G-Sec 30.18 7.26% GOI - 22.08.2032 2.94 7.10% GOI - 18.04.2029 2.54 7.38% GOI - 20.06.2027 2.36 8.54% REC - 15.11.2028 2.34 6.54% GOI - 17.01.2032 2.10 6.24% MH SDL - 11.08.2026 1.52 6.45% REC - 07.01.2031 1.16 7.05% AP SDL 01.09.2035 0.94 7.54% GOI - 23.05.2036 0.87 6.67% GOI - 17.12.2050 0.82 Others 12.59 Corporate Debt 30.74 8.56% REC - 29.11.2028 1.82 8.55% HDFC - 17.06.2030 1.65 7.38% Cholamandalam Invest and Fin co Ltd - 31.07.2024 1.001 7.34% NH	Larsen And Toubro Ltd.	0.50
Bharti Airtel Ltd. 0.43 Asian Paints Ltd 0.30 Mahindra & Mahindra Ltd 0.28 Maruti Suzuki India Ltd 0.27 Sun Pharmaceuticals Ltd 0.25 Bajaj Finance Ltd 0.23 State Bank of India. 0.23 Others 3.73 G-Sec 30.18 7.26% GOI - 22.08.2032 2.94 7.10% GOI - 18.04.2029 2.54 7.38% GOI - 20.06.2027 2.36 8.54% REC - 15.11.2028 2.34 6.54% GOI - 17.01.2032 2.10 6.24% MH SDL - 11.08.2026 1.52 6.45% REC - 07.01.2031 1.16 7.05% AP SDL 01.09.2035 0.94 7.54% GOI - 23.05.2036 0.87 6.67% GOI - 17.12.2050 0.82 Others 12.59 Corporate Debt 30.74 8.56% REC - 29.11.2028 1.82 8.55% HDFC - 17.06.2030 1.65 7.38% Cholamandalam Invest and Fin co Ltd - 31.07.2024 1.00 7.38% Cholamandalam Invest and Fin co Itd - 21.02.2024 0.96 6.55% Cholamandalam Invest and Fin co Itd - 21.02.2024 0.96 <td>Hindustan Unilever Ltd</td> <td>0.48</td>	Hindustan Unilever Ltd	0.48
Asian Paints Ltd 0.30 Mahindra & Mahindra Ltd 0.28 Maruti Suzuki India Ltd 0.27 Sun Pharmaceuticals Ltd 0.25 Bajaj Finance Ltd 0.23 Axis Bank Ltd. 0.23 State Bank of India. 0.23 Others 3.73 G-Sec 30.18 7.26% GOI - 22.08.2032 2.94 7.10% GOI - 18.04.2029 2.54 7.38% GOI - 20.06.2027 2.36 8.54% REC - 15.11.2028 2.34 6.54% GOI - 17.01.2032 2.10 6.24% MH SDL - 11.08.2026 1.52 6.45% REC - 07.01.2031 1.16 7.05% AP SDL 01.09.2035 0.94 7.54% GOI - 23.05.2036 0.87 6.67% GOI - 17.12.2050 0.82 Others 12.59 Corporate Debt 30.74 8.56% REC - 29.11.2028 1.80 7.25% HDFC - 17.06.2030 1.65 7.38% Cholamandalam Invest and Fin co Ltd - 31.07.2024 1.00 7.38% Cholamandalam Invest and Fin co Itd - 21.02.2024 0.96 6.55% Cholamandalam Invest and Fin co Itd - 21.02.2024 0.96	Kotak Banking ETF - Dividend Payout Option	0.44
Mahindra & Mahindra Ltd 0.28 Maruti Suzuki India Ltd 0.27 Sun Pharmaceuticals Ltd 0.25 Bajaj Finance Ltd 0.23 Axis Bank Ltd. 0.23 State Bank of India. 0.23 Others 3.73 G-Sec 30.18 7.26% GOI - 22.08.2032 2.94 7.10% GOI - 18.04.2029 2.54 7.38% GOI - 20.06.2027 2.36 8.54% REC - 15.11.2028 2.34 6.54% GOI - 17.01.2032 2.10 6.24% MH SDL - 11.08.2026 1.52 6.45% REC - 07.01.2031 1.16 7.05% AP SDL 01.09.2035 0.94 7.54% GOI - 23.05.2036 0.87 6.67% GOI - 17.12.2050 0.82 Others 12.59 Corporate Debt 30.74 8.55% HDFC - 27.03.2029 1.80 7.25% HDFC - 17.06.2030 1.65 7.38% Cholamandalam Invest and Fin co Ltd - 31.07 1.22 9.39% LIC Housing Finance - 23.08.2024 - P - 26.08.15 1.00 7.34% NHB - 07.08.2025 0.98	Bharti Airtel Ltd.	0.43
Maruti Suzuki India Ltd 0.27 Sun Pharmaceuticals Ltd 0.25 Bajaj Finance Ltd 0.23 Axis Bank Ltd. 0.23 State Bank of India. 0.23 Others 3.73 G-Sec 30.18 7.26% GOI - 22.08.2032 2.94 7.10% GOI - 18.04.2029 2.54 7.38% GOI - 20.06.2027 2.36 8.54% REC - 15.11.2028 2.34 6.54% GOI - 17.01.2032 2.10 6.24% MH SDL - 11.08.2026 1.52 6.45% REC - 07.01.2031 1.16 7.05% AP SDL 01.09.2035 0.94 7.54% GOI - 23.05.2036 0.87 6.67% GOI - 17.12.2050 0.82 Others 12.59 Corporate Debt 30.74 8.56% REC - 29.11.2028 1.82 8.55% HDFC - 17.06.2030 1.65 7.38% Cholamandalam Invest and Fin co Ltd - 31.07.2024 1.22 9.39% LIC Housing Finance - 23.08.2024 - P - 20.08.15 1.01 7.34% NHB - 07.08.2025 0.98 7.05% Embassy Office Parks REIT - 18.10.2026 0.96	Asian Paints Ltd	0.30
Maruti Suzuki India Ltd 0.27 Sun Pharmaceuticals Ltd 0.25 Bajaj Finance Ltd 0.23 Axis Bank Ltd. 0.23 State Bank of India. 0.23 Others 3.73 G-Sec 30.18 7.26% GOI - 22.08.2032 2.94 7.10% GOI - 18.04.2029 2.54 7.38% GOI - 20.06.2027 2.36 8.54% REC - 15.11.2028 2.34 6.54% GOI - 17.01.2032 2.10 6.24% MH SDL - 11.08.2026 1.52 6.45% REC - 07.01.2031 1.16 7.05% AP SDL 01.09.2035 0.94 7.54% GOI - 23.05.2036 0.87 6.67% GOI - 17.12.2050 0.82 Others 12.59 Corporate Debt 30.74 8.56% REC - 29.11.2028 1.82 8.55% HDFC - 17.06.2030 1.65 7.38% Cholamandalam Invest and Fin co Ltd - 31.07.2024 1.22 9.39% LIC Housing Finance - 23.08.2024 - P - 20.08.15 1.01 7.34% NHB - 07.08.2025 0.98 7.05% Embassy Office Parks REIT - 18.10.2026 0.96	Mahindra & Mahindra Ltd	
Sun Pharmaceuticals Ltd 0.25 Bajaj Finance Ltd 0.25 Axis Bank Ltd. 0.23 State Bank of India. 0.23 Others 3.73 G-Sec 30.18 7.26% GOI - 22.08.2032 2.94 7.10% GOI - 18.04.2029 2.54 7.38% GOI - 20.06.2027 2.36 8.54% REC - 15.11.2028 2.34 6.54% GOI - 17.01.2032 2.10 6.24% MH SDL - 11.08.2026 1.52 6.45% REC - 07.01.2031 1.16 7.05% AP SDL 01.09.2035 0.94 7.54% GOI - 23.05.2036 0.87 6.67% GOI - 17.12.2050 0.82 Others 12.59 Corporate Debt 30.74 8.56% REC - 29.11.2028 1.82 8.55% HDFC - 17.06.2030 1.65 7.38% Cholamandalam Invest and Fin co Ltd - 31.07.2024 1.22 9.39% LIC Housing Finance - 23.08.2024 - P - 26.08.15 1.01 7.34% NHB - 07.08.2025 0.98 7.05% Embassy Office Parks REIT - 18.10.2026 0.96 6.25% Cholamandalam Invest and Fin co Itd - 21.02.2024 <td>Maruti Suzuki India Ltd</td> <td></td>	Maruti Suzuki India Ltd	
Bajaj Finance Ltd 0.25 Axis Bank Ltd. 0.23 State Bank of India. 0.23 Others 3.73 G-Sec 30.18 7.26% GOI - 22.08.2032 2.94 7.10% GOI - 18.04.2029 2.54 7.38% GOI - 20.06.2027 2.36 8.54% REC - 15.11.2028 2.34 6.54% GOI - 17.01.2032 2.10 6.24% MH SDL - 11.08.2026 1.52 6.45% REC - 07.01.2031 1.16 7.05% AP SDL 01.09.2035 0.94 7.54% GOI - 23.05.2036 0.87 6.67% GOI - 17.12.2050 0.82 Others 12.59 Corporate Debt 30.74 8.56% REC - 29.11.2028 1.82 8.55% HDFC - 17.06.2030 1.65 7.38% Cholamandalam Invest and Fin co Ltd - 31.07.2024 1.01 7.38% Cholamandalam Invest and Fin co Ltd - 31.07.2024 0.98 9.39% LIC Housing Finance - 23.08.2024 - P - 26.08.15 1.01 7.34% NHB - 07.08.2025 0.98 7.05% Embassy Office Parks REIT - 18.10.2026 0.96 6.25% Cholamandalam Invest and Fin co Itd - 21.02.2024 0.96 7.05%	Sun Pharmaceuticals Ltd	-
Axis Bank Ltd. 0.23 Axis Bank Ltd. 0.23 State Bank of India. 0.23 Others 3.73 G-Sec 30.18 7.26% GOI - 22.08.2032 2.94 7.10% GOI - 18.04.2029 2.54 7.38% GOI - 20.06.2027 2.36 8.54% REC - 15.11.2028 2.34 6.54% GOI - 17.01.2032 2.10 6.24% MH SDL - 11.08.2026 1.52 6.45% REC - 07.01.2031 1.16 7.05% AP SDL 01.09.2035 0.94 7.54% GOI - 23.05.2036 0.87 6.67% GOI - 17.12.2050 0.82 Others 12.59 Corporate Debt 30.74 8.56% REC - 29.11.2028 1.82 8.55% HDFC - 17.06.2030 1.65 7.38% Cholamandalam Invest and Fin co Ltd - 31.07.2024 1.22 9.39% LIC Housing Finance - 23.08.2024 - P - 26.08.15 1.00 7.34% NHB - 07.08.2025 0.98 7.05% Embassy Office Parks REIT - 18.10.2026 0.96 6.25% Cholamandalam Invest and Fin co Itd - 21.02.2024 0.96 7.05% Embassy Office Parks REIT - 18.10.2026 0.96 6.25% Cholamandala		
State Bank of India. 0.23 Others 3.73 G-Sec 30.18 7.26% GOI - 22.08.2032 2.94 7.10% GOI - 18.04.2029 2.54 7.38% GOI - 20.06.2027 2.36 8.54% REC - 15.11.2028 2.34 6.54% GOI - 17.01.2032 2.10 6.24% MH SDL - 11.08.2026 1.52 6.45% REC - 07.01.2031 1.16 7.05% AP SDL 01.09.2035 0.94 7.54% GOI - 23.05.2036 0.87 6.67% GOI - 17.12.2050 0.82 Others 12.59 Corporate Debt 30.74 8.56% REC - 29.11.2028 1.82 8.55% HDFC - 17.06.2030 1.65 7.38% Cholamandalam Invest and Fin co Ltd - 31.07.2024 1.01 9.39% LIC Housing Finance - 23.08.2024 - P - 26.08.15 1.00 7.34% NHB - 07.08.2025 0.98 7.05% Embassy Office Parks REIT - 18.10.2026 0.96 6.25% Cholamandalam Invest and Fin co Itd - 21.02.2024 0.96 7.05% Embassy Office Parks REIT - 18.10.2026 0.96 6.25% Cholamandalam Invest and Fin co Itd - 21.02.2024 0.96 0.086 0.96 0.96 </td <td></td> <td></td>		
Others 3.73 G-Sec 30.18 7.26% GOI - 22.08.2032 2.94 7.10% GOI - 18.04.2029 2.54 7.38% GOI - 20.06.2027 2.36 8.54% REC - 15.11.2028 2.34 6.54% GOI - 17.01.2032 2.10 6.24% MH SDL - 11.08.2026 1.52 6.45% REC - 07.01.2031 1.16 7.05% AP SDL 01.09.2035 0.94 7.54% GOI - 23.05.2036 0.87 6.67% GOI - 17.12.2050 0.82 Others 12.59 Corporate Debt 30.74 8.56% REC - 29.11.2028 1.82 8.55% HDFC - 27.03.2029 1.80 7.25% HDFC - 17.06.2030 1.65 7.38% Cholamandalam Invest and Fin co Ltd - 31.07.2024 1.01 9.39% LIC Housing Finance - 23.08.2024 - P - 26.08.15 1.01 7.35% PFC - 03.04.2028 0.98 7.05% Embassy Office Parks REIT - 18.10.2026 0.96 6.25% Cholamandalam Invest and Fin co Itd - 21.02.2024 0.96 0.55% Cholamandalam Invest and Fin co Itd - 21.02.2024 0.96 0.55% Cholamandalam Invest and Fin co Itd - 21.02.2024		
Gr.Sec 30.18 7.26% GOI - 22.08.2032 2.94 7.10% GOI - 18.04.2029 2.54 7.38% GOI - 20.06.2027 2.36 8.54% REC - 15.11.2028 2.34 6.54% GOI - 17.01.2032 2.10 6.24% MH SDL - 11.08.2026 1.52 6.45% REC - 07.01.2031 1.16 7.05% AP SDL 01.09.2035 0.94 7.54% GOI - 23.05.2036 0.87 6.67% GOI - 17.12.2050 0.82 Others 12.59 Corporate Debt 30.74 8.56% REC - 29.11.2028 1.82 8.55% HDFC - 17.06.2030 1.65 7.38% Cholamandalam Invest and Fin co Ltd - 31.07.2024 1.01 9.39% LIC Housing Finance - 23.08.2024 - P - 26.08.15 1.01 7.34% NHB - 07.08.2025 0.98 7.05% Embassy Office Parks REIT - 18.10.2026 0.96 6.25% Cholamandalam Invest and Fin co Itd - 21.02.2024 0.96 10.08% IOT Utkal Energy Services Limited - 20.03.2025 0.96 Others 18.38 MMI 23.71		
7.26% GOI - 22.08.2032 2.94 7.10% GOI - 18.04.2029 2.54 7.38% GOI - 20.06.2027 2.36 8.54% REC - 15.11.2028 2.34 6.54% GOI - 17.01.2032 2.10 6.24% MH SDL - 11.08.2026 1.52 6.45% REC - 07.01.2031 1.16 7.05% AP SDL 01.09.2035 0.94 7.54% GOI - 23.05.2036 0.87 6.67% GOI - 17.12.2050 0.82 Others 12.59 Corporate Debt 30.74 8.55% HDFC - 27.03.2029 1.80 7.25% HDFC - 17.06.2030 1.65 7.38% Cholamandalam Invest and Fin co Ltd - 31.07.2024 1.01 9.39% LIC Housing Finance - 23.08.2024 - P - 26.08.15 1.01 7.85% PFC - 03.04.2028 1.00 7.34% NHB - 07.08.2025 0.98 7.05% Embassy Office Parks REIT - 18.10.2026 0.96 6.25% Cholamandalam Invest and Fin co Itd - 21.02.2024 0.96 10.08% IOT Utkal Energy Services Limited - 20.03.2025 0.96 Others 18.38 MMI 23.71		
7.10% GOI - 18.04.2029 2.54 7.38% GOI - 20.06.2027 2.36 8.54% REC - 15.11.2028 2.34 6.54% GOI - 17.01.2032 2.10 6.24% MH SDL - 11.08.2026 1.52 6.45% REC - 07.01.2031 1.16 7.05% AP SDL 01.09.2035 0.94 7.54% GOI - 23.05.2036 0.87 6.67% GOI - 17.12.2050 0.82 Others 12.59 Corporate Debt 30.74 8.56% REC - 29.11.2028 1.80 7.25% HDFC - 17.06.2030 1.65 7.38% Cholamandalam Invest and Fin co Ltd - 31.07.2024 1.01 9.39% LIC Housing Finance - 23.08.2024 - P - 26.08.15 1.00 7.34% NHB - 07.08.2025 0.98 7.05% Embassy Office Parks REIT - 18.10.2026 0.96 6.25% Cholamandalam Invest and Fin co Itd - 21.02.2024 0.96 7.05% Embassy Office Parks REIT - 18.10.2026 0.96 0.25% Cholamandalam Invest and Fin co Itd - 21.02.2024 0.96 0.96 0.96 0.96 0.95% IDT Utkal Energy Services Limited - 20.03.2025 0.96 0thers 18.38 MMI 23.71		
7.38% GOI - 20.06.2027 2.36 8.54% REC - 15.11.2028 2.34 6.54% GOI - 17.01.2032 2.10 6.24% MH SDL - 11.08.2026 1.52 6.45% REC - 07.01.2031 1.16 7.05% AP SDL 01.09.2035 0.94 7.54% GOI - 23.05.2036 0.87 6.67% GOI - 17.12.2050 0.82 Others 12.59 Corporate Debt 30.74 8.56% REC - 29.11.2028 1.82 8.55% HDFC - 27.03.2029 1.80 7.25% HDFC - 17.06.2030 1.65 7.38% Cholamandalam Invest and Fin co Ltd - 31.07.2024 1.01 9.39% LIC Housing Finance - 23.08.2024 - P - 26.08.15 1.00 7.34% NHB - 07.08.2025 0.98 7.05% Embassy Office Parks REIT - 18.10.2026 0.96 6.25% Cholamandalam Invest and Fin co Itd - 21.02.2024 0.96 10.08% IOT Utkal Energy Services Limited - 20.03.2025 0.96 0.946 18.38 MMI 23.71		-
8.54% REC - 15.11.2028 2.34 6.54% GOI - 17.01.2032 2.10 6.24% MH SDL - 11.08.2026 1.52 6.45% REC - 07.01.2031 1.16 7.05% AP SDL 01.09.2035 0.94 7.54% GOI - 23.05.2036 0.87 6.67% GOI - 17.12.2050 0.82 Others 12.59 Corporate Debt 30.74 8.56% REC - 29.11.2028 1.82 8.55% HDFC - 27.03.2029 1.80 7.25% HDFC - 17.06.2030 1.65 7.38% Cholamandalam Invest and Fin co Ltd - 31.07.2024 1.01 9.39% LIC Housing Finance - 23.08.2024 - P - 26.08.15 1.00 7.34% NHB - 07.08.2025 0.98 7.05% Embassy Office Parks REIT - 18.10.2026 0.96 6.25% Cholamandalam Invest and Fin co Itd - 21.02.2024 0.96 10.08% IOT Utkal Energy Services Limited - 20.93.2025 0.96 Others 18.38 MMI 23.71		
6.54% GOI - 17.01.2032 2.10 6.54% GOI - 17.01.2031 1.52 6.45% REC - 07.01.2031 1.16 7.05% AP SDL 01.09.2035 0.94 7.54% GOI - 23.05.2036 0.87 6.67% GOI - 17.12.2050 0.82 Others 12.59 Corporate Debt 30.74 8.56% REC - 29.11.2028 1.82 8.55% HDFC - 27.03.2029 1.80 7.25% HDFC - 17.06.2030 1.65 7.38% Cholamandalam Invest and Fin co Ltd - 31.07.2024 1.22 9.39% LIC Housing Finance - 23.08.2024 - P - 26.08.15 1.00 7.34% NHB - 07.08.2025 0.98 7.05% Embassy Office Parks REIT - 18.10.2026 0.96 6.25% Cholamandalam Invest and Fin co Itd - 21.02.2024 0.96 10.08% IOT Utkal Energy Services Limited - 20.03.2025 0.96 Others 18.38 MMI 23.71		
6.24% MH SDL - 11.08.2026 1.52 6.45% REC - 07.01.2031 1.16 7.05% AP SDL 01.09.2035 0.94 7.54% GOI - 23.05.2036 0.87 6.67% GOI - 17.12.2050 0.82 Others 12.59 Corporate Debt 30.74 8.56% REC - 29.11.2028 1.82 8.55% HDFC - 27.03.2029 1.80 7.25% HDFC - 17.06.2030 1.65 7.38% Cholamandalam Invest and Fin co Ltd - 31.07.2024 1.01 9.39% LIC Housing Finance - 23.08.2024 - P - 26.08.15 1.00 7.34% NHB - 07.08.2025 0.98 7.05% Embassy Office Parks REIT - 18.10.2026 0.96 6.25% Cholamandalam Invest and Fin co Itd - 21.02.2024 0.96 10.08% IOT Utkal Energy Services Limited - 20.03.2025 0.96 Others 18.38 MMI 23.71		-
6.45% REC - 07.01.2031 1.16 7.05% AP SDL 01.09.2035 0.94 7.54% GOI - 23.05.2036 0.87 6.67% GOI - 17.12.2050 0.82 Others 12.59 Corporate Debt 30.74 8.56% REC - 29.11.2028 1.82 8.55% HDFC - 27.03.2029 1.80 7.25% HDFC - 17.06.2030 1.65 7.38% Cholamandalam Invest and Fin co Ltd - 31.07.2024 1.01 9.39% LIC Housing Finance - 23.08.2024 - P - 26.08.15 1.00 7.34% NHB - 07.08.2025 0.98 7.05% Embassy Office Parks REIT - 18.10.2026 0.96 6.25% Cholamandalam Invest and Fin co Itd - 21.02.2024 0.96 10.08% IOT Utkal Energy Services Limited - 20.03.2025 0.96 Others 18.38 MMI 23.71		
7.05% AP SDL 01.09.2035 0.94 7.54% GOI - 23.05.2036 0.87 6.67% GOI - 17.12.2050 0.82 Others 12.59 Corporate Debt 30.74 8.56% REC - 29.11.2028 1.82 8.55% HDFC - 27.03.2029 1.80 7.25% HDFC - 17.06.2030 1.65 7.38% Cholamandalam Invest and Fin co Ltd - 31.07.2024 1.01 9.39% LIC Housing Finance - 23.08.2024 - P - 26.08.15 1.00 7.34% NHB - 07.08.2025 0.98 7.05% Embassy Office Parks REIT - 18.10.2026 0.96 6.25% Cholamandalam Invest and Fin co Itd - 21.02.2024 0.96 10.08% IOT Utkal Energy Services Limited - 20.03.2025 0.96 Others 18.38 MMI 23.71		
7.54% GOI - 23.05.2036 0.87 6.67% GOI - 17.12.2050 0.82 Others 12.59 Corporate Debt 30.74 8.56% REC - 29.11.2028 1.82 8.55% HDFC - 27.03.2029 1.80 7.25% HDFC - 17.06.2030 1.65 7.38% Cholamandalam Invest and Fin co Ltd - 31.07.2024 1.22 9.39% LIC Housing Finance - 23.08.2024 - P - 26.08.15 1.00 7.34% NHB - 07.08.2025 0.98 7.05% Embassy Office Parks REIT - 18.10.2026 0.96 6.25% Cholamandalam Invest and Fin co Itd - 21.02.2024 0.96 10.08% IOT Utkal Energy Services Limited - 20.03.2025 0.96 Others 18.38 MMI 23.71		
6.67% GOI - 17.12.2050 0.82 Others 12.59 Corporate Debt 30.74 8.56% REC - 29.11.2028 1.82 8.55% HDFC - 27.03.2029 1.80 7.25% HDFC - 17.06.2030 1.65 7.38% Cholamandalam Invest and Fin co Ltd - 31.07.2024 1.22 9.39% LIC Housing Finance - 23.08.2024 - P - 26.08.15 1.01 7.85% PFC - 03.04.2028 1.00 7.34% NHB - 07.08.2025 0.98 7.05% Embassy Office Parks REIT - 18.10.2026 0.96 6.25% Cholamandalam Invest and Fin co Itd - 21.02.2024 0.96 10.08% IOT Utkal Energy Services Limited - 20.03.2025 0.96 Others 18.38 MMI 23.71		
Others 12.59 Corporate Debt 30.74 8.56% REC - 29.11.2028 1.82 8.55% HDFC - 27.03.2029 1.80 7.25% HDFC - 17.06.2030 1.65 7.38% Cholamandalam Invest and Fin co Ltd - 31.07.2024 1.22 9.39% LIC Housing Finance - 23.08.2024 - P - 26.08.15 1.01 7.85% PFC - 03.04.2028 1.00 7.34% NHB - 07.08.2025 0.98 7.05% Embassy Office Parks REIT - 18.10.2026 0.96 6.25% Cholamandalam Invest and Fin co Itd - 21.02.2024 0.96 10.08% IOT Utkal Energy Services Limited - 20.03.2025 0.96 0thers 18.38 MMI 23.71		
Corporate Debt 30.74 8.56% REC - 29.11.2028 1.82 8.56% REC - 27.03.2029 1.80 7.25% HDFC - 27.03.2029 1.65 7.38% Cholamandalam Invest and Fin co Ltd - 31.07.2024 1.22 9.39% LIC Housing Finance - 23.08.2024 - P - 26.08.15 1.01 7.35% PFC - 03.04.2028 1.00 7.34% NHB - 07.08.2025 0.98 7.05% Embassy Office Parks REIT - 18.10.2026 0.96 6.25% Cholamandalam Invest and Fin co Itd - 21.02.2024 0.96 10.08% IOT Utkal Energy Services Limited - 20.03.2025 0.96 Others 18.38 MMI 23.71		
8.56% REC - 29.11.2028 1.82 8.56% REC - 27.03.2029 1.80 7.25% HDFC - 17.06.2030 1.65 7.38% Cholamandalam Invest and Fin co Ltd - 31.07.2024 1.22 9.39% LIC Housing Finance - 23.08.2024 - P - 26.08.15 1.01 7.85% PFC - 03.04.2028 1.00 7.34% NHB - 07.08.2025 0.98 7.05% Embassy Office Parks REIT - 18.10.2026 0.96 6.25% Cholamandalam Invest and Fin co Itd - 21.02.2024 0.96 10.08% IOT Utkal Energy Services Limited - 20.03.2025 0.96 Others 18.38 MMI 23.71		
8.55% HDFC - 27.03.2029 1.80 7.25% HDFC - 17.06.2030 1.65 7.38% Cholamandalam Invest and Fin co Ltd - 31.07.2024 1.22 9.39% LIC Housing Finance - 23.08.2024 - P - 26.08.15 1.01 7.85% PFC - 03.04.2028 1.00 7.34% NHB - 07.08.2025 0.98 7.05% Embassy Office Parks REIT - 18.10.2026 0.96 6.25% Cholamandalam Invest and Fin co Itd - 21.02.2024 0.96 0.08% IOT Utkal Energy Services Limited - 20.03.2025 0.96 Others 18.38 MMI 23.71	•	
7.25% HDFC - 17.06.2030 1.65 7.38% Cholamandalam Invest and Fin co Ltd - 31.07.2024 1.22 9.39% LIC Housing Finance - 23.08.2024 - P - 26.08.15 1.01 7.85% PFC - 03.04.2028 1.00 7.34% NHB - 07.08.2025 0.98 7.05% Embassy Office Parks REIT - 18.10.2026 0.96 6.25% Cholamandalam Invest and Fin co ltd - 21.02.2024 0.96 10.08% IOT Utkal Energy Services Limited - 20.03.2025 0.96 Others 18.38 MMI 23.71		
7.38% Cholamandalam Invest and Fin co Ltd - 1.22 31.07.2024 1.01 9.39% LIC Housing Finance - 23.08.2024 - P - 1.01 26.08.15 1.00 7.85% PFC - 03.04.2028 1.00 7.34% NHB - 07.08.2025 0.98 7.05% Embassy Office Parks REIT - 18.10.2026 0.96 6.25% Cholamandalam Invest and Fin co ltd - 0.96 10.08% IOT Utkal Energy Services Limited - 0.96 0thers 18.38 MMI 23.71		
31.07.2024 1.01 9.39% LIC Housing Finance - 23.08.2024 - P - 1.01 26.08.15 1.00 7.85% PFC - 03.04.2028 1.00 7.34% NHB - 07.08.2025 0.98 7.05% Embassy Office Parks REIT - 18.10.2026 0.96 6.25% Cholamandalam Invest and Fin co ltd - 0.96 10.08% IOT Utkal Energy Services Limited - 0.96 0thers 18.38 MMI 23.71	7.38% Cholamandalam Invest and Fin co Ltd -	
22.08.15 1.00 7.85% PFC - 03.04.2028 1.00 7.34% NHB - 07.08.2025 0.98 7.05% Embassy Office Parks REIT - 18.10.2026 0.96 6.25% Cholamandalam Invest and Fin co ltd - 21.02.2024 0.96 10.08% IOT Utkal Energy Services Limited - 20.03.2025 0.96 Others 18.38 MMI 23.71	9.39% LIC Housing Finance - 23.08.2024 - P -	
7.34% NHB - 07.08.2025 0.98 7.05% Embassy Office Parks REIT - 18.10.2026 0.96 6.25% Cholamandalam Invest and Fin co ltd - 21.02.2024 0.96 10.08% IOT Utkal Energy Services Limited - 20.03.2025 0.96 Others 18.38 MMI 23.71		
7.05% Embassy Office Parks REIT - 18.10.2026 0.96 6.25% Cholamandalam Invest and Fin co ltd - 21.02.2024 0.96 10.08% IOT Utkal Energy Services Limited - 20.03.2025 0.96 Others 18.38 MMI 23.71		
6.25% Cholamandalam Invest and Fin co ltd - 0.96 21.02.2024 0.96 10.08% IOT Utkal Energy Services Limited - 0.96 Others 18.38 MMI 23.71		
21.02.2024 0.96 10.08% IOT Utkal Energy Services Limited - 0.96 20.03.2025 18.38 MMI 23.71		0.96
20.03.2025 18.38 MMI 23.71	21.02.2024	0.96
MMI 23.71	10.08% IOT Utkal Energy Services Limited - 20.03.2025	0.96
	Others	
NCA 1.74	MMI NCA	



🔀 kotak life





INDIVIDUAL FUND PENSION BALANCED FUND II

(ULIF-046-24/01/10-PNBALFND2-107)

🚡 Market Outlook 🔓 Fund Performance 🔓 Contents 🔓 Individual Funds 🔓 Group Funds 🚮 🔇 🔪 🖂

Investment Objective

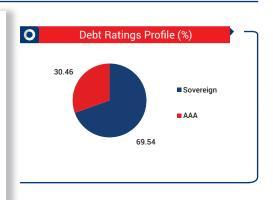
Aims for moderate growth by holding a diversified mix of equities and fixed interest instruments.

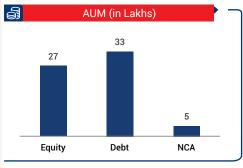
	Date of Inception
24 th Janu	uary 2010
X	
₹	AUM (in Lakhs)
64.11	
₹	NAV
31.1405	
<u>R</u>	Fund Manager
Equity :	
Debt :	Manoj Bharadwaj
ta -	
	Benchmark Details
	50% (BSE 100);
Debt - 40	% (Crisil Composite Bond)
	Modified Duration
2	
Debt & N	loney

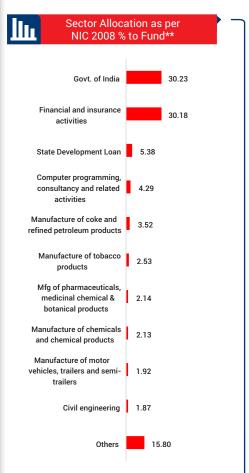
œ	Asset Allocation		
	Approved (%)	Actual (%)	
Equity	30 - 60	42	
Gsec / Debt	20 - 70	36	
MMI / Others	00 - 40	22	

Performance Meter		
	Pension Balanced Fund II (%)	Benchmark (%)
1 month	-1.2	-2.3
3 months	5.2	6.6
6 months	0.7	-0.3
1 year	2.1	-0.2
2 years	10.9	15.8
3 years	9.0	11.9
4 years	9.1	10.9
5 years	7.8	9.9
6 years	8.3	10.3
7 years	8.9	10.4
10 years	10.3	10.6
Inception	9.4	9.4
Past performance is not necessarily indicative of future performance		

Portfolio	
Holdings	% to Fund
Equity	41.69
Reliance Industries Ltd	3.08
ICICI Bank Ltd.	3.05
I T C Ltd.	2.53
SBI ETF Nifty Bank	2.44
Infosys Ltd.	2.29
HDFC Bank Ltd.	2.17
Kotak Banking ETF - Dividend Payout Option	2.12
Larsen And Toubro Ltd.	1.87
Tata Consultancy Services Ltd.	1.59
Titan Industries Ltd	1.55
Bharti Airtel Ltd.	1.48
Axis Bank Ltd.	1.37
Asian Paints Ltd	1.25
UltraTech Cement Ltd.	1.07
Maruti Suzuki India Ltd	0.96
ICICI Prudential Bank ETF Nifty Bank Index	0.92
Bajaj Finance Ltd	0.92
Cipla Ltd.	0.87
Hindalco Industries Ltd.	0.83
Dr Reddys Laboratories Ltd.	0.81
Others	8.50
G-Sec	35.61
5.63% GOI - 12.04.2026	13.35
8.15% GOI FCI Bonds - 16.10.22	7.81
1.44% INFLATION INDEX GS 2023	6.56
8.30% Fertilizer Co GOI - 07.12.23	0.57
9.72% PN SDL - 28.08.2023	0.33
9.39% GJ SDL - 20.11.2023	0.32
8.72% TN SDL -19.09.2026	0.28
6.65% Fertilizer Co GOI - 29.01.23	0.27
8.84% PN SDL - 11.06.2024	0.26
9.69% PN SDL - 12.02.2024	0.24
Others	5.64
Corporate Debt	0.01
5.50% Britannia Industries Ltd - 03.06.2024	0.005
MMI	15.59
NCA	7.10







INDIVIDUAL FUND KOTAK PENSION BOND FUND

(ULIF-017-15/04/04-PNBNDFND-107)

🖺 Market Outlook 🔓 Fund Performance 🔓 Contents 🔓 Individual Funds 🔓 Group Funds 🚮 🔇 🔪 🖂

Investment Objective

Aims to preserve capital and minimize downside risk, with investment in debt and government instruments.

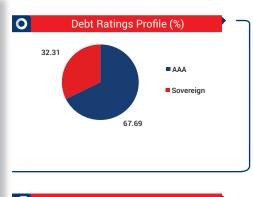
🛗 Date of Inception
15 th April 2004
👌 AUM (in Lakhs)
714.39
₹ NAV
42.5016
😃 Fund Manager
Debt : Manoj Bharadwaj
🕂 Benchmark Details
Equity - 0% (NA); Debt - 100% (Crisil Composite Bond)
Modified Duration
Daht & Manay
Debt & Money Market Instruments : 2.53

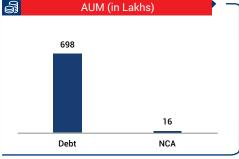
C	Asset Allocation		
	Approved (%)	Actual (%)	
Gsec	00 - 75	42	
Debt	25 - 100	35	
MMI / Others	00 - 40	23	

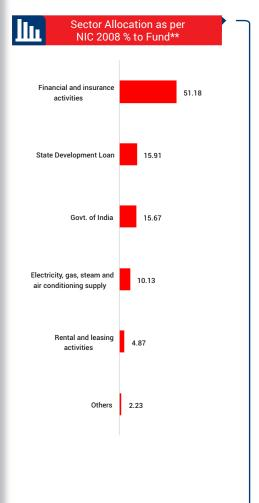
	Pension Bond Fund (%)	Benchmark (%)
1 month	-0.2	-0.4
3 months	1.8	2.0
6 months	-0.2	0.0
1 year	1.1	1.0
2 years	3.4	3.4
3 years	5.8	6.0
4 years	8.1	7.9
5 years	6.3	6.4
6 years	6.4	6.6
7 years	7.2	7.3
10 years	7.8	7.9
Inception	8.1	6.7

Past performance is not necessari indicative of future performance

🗐 Portfolio	
Holdings	% to Fund
G-Sec	41.71
1.44% INFLATION INDEX GS 2023	5.35
8.80% REC - 22.01.2029	2.95
8.06% REC - 27.03.2028	2.86
8.30% Fertilizer Co GOI - 07.12.23	1.86
8.29% NABARD - 24.01.2029	1.46
8.09% REC - 21.03.2028	1.44
8.01% REC - 24.03.2028	1.42
7.54% GOI - 23.05.2036	1.41
9.39% GJ SDL - 20.11.2023	0.90
9.50% MAH SDL - 18.12.2023	0.89
Others	21.19
Corporate Debt	35.06
10.08% IOT Utkal Energy Services Limited - 20.03.2027	2.71
9.33% IRFC - 10.05.2026	1.48
8.90% PFC - 18.03.2028	1.47
8.63% REC - 25.08.2028	1.47
9.35% PGC - 29.08.2025	1.46
8.54% NHPC - 26.11.2028	1.46
8.78% NHPC - 11.02.2026	1.45
8.13% PGC - 25.04.2031	1.45
8.15% EXIM- 21.01.2030	1.44
9.47% LIC Housing Finance - 23.08.2024	1.44
Others	19.21
MMI	20.99
NCA	2.23







INDIVIDUAL FUND KOTAK PENSION GILT FUND

(ULIF-008-27/06/03-PNGLTFND-107)

🖺 Market Outlook 🔓 Fund Performance 🔓 Contents 🗳 Individual Funds 🗳 Group Funds 🚮 🔇 🔪 🖂

Investment Objective

Aims to preserve your capital and minimize your downside risk, with investment in debt and government instruments.

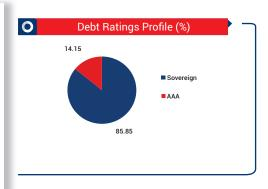
**	Date of Inception	ר 🖊
27 th Jun	e 2003	
₹	AUM (in Lakhs)	ר 🖊
181.30		
Ŧ	NAV	
00 4010		
39.4816)	
<u></u>	Fund Manager	
- <u>~</u>	r unu manager	
Debt :	Manoj Bharadwaj	J
ন্ট	Benchmark Details	ר 🖊
	0% (NA);	
Debt - 1	00% (IBEX)	J

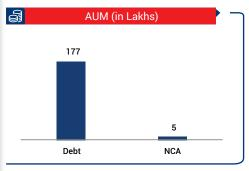
	Modified Durat	tion
Debt	& Money	
Marl	ket Instruments :	2.48

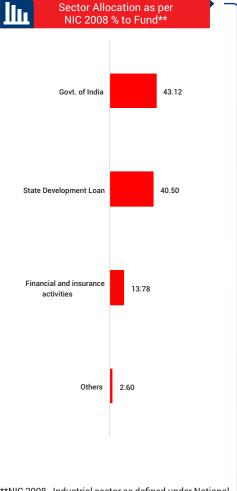
C	Asset Allocation		
	Approved (%)	Actual (%)	
Gsec	80 - 100	84	
MMI / Others	00 - 40	16	

Performance Meter		
	Pension Gilt Fund (%)	Benchmark (%)
1 month	0.0	-0.4
3 months	1.8	2.1
6 months	0.5	0.3
1 year	1.8	0.9
2 years	3.5	3.0
3 years	5.2	5.5
4 years	7.8	7.8
5 years	6.2	6.6
6 years	6.2	6.7
7 years	7.1	7.4
10 years	7.8	8.1
Inception	7.4	7.4
Past performance is not necessarily indicative of future performance		

Portfolio	
Holdings	% to Fund
G-Sec	83.62
1.44% INFLATION INDEX GS 2023	9.10
7.71% GJ SDL - 01.03.2027	6.34
7.38% MP SDL - 14.09.2026	6.26
6.65% Fertilizer Co GOI - 29.01.23	6.14
7.38% GOI - 20.06.2027	5.53
5.22% GOI - 15.06.2025	4.38
9.25% RJ SDL - 09.10.2023	4.28
7.00% GOI Fertilizer Bond - 10.12.22	3.95
7.63% GOI - 17.06.2059	3.60
8.90% KA SDL - 19.12.2022	3.20
Others	30.84
ММІ	13.78
NCA	2.60







**NIC 2008 - Industrial sector as defined under National Industrial Classification 2008.

kotak life

INDIVIDUAL FUND KOTAK PENSION FLOATING RATE FUND

(ULIF-022-07/12/04-PNFLTRFND-107)

🖺 Market Outlook 🔓 Fund Performance 🔓 Contents 🔓 Individual Funds 🔮 Group Funds 🚮 🗶 🔪 🖂



Investment Objective

Aims to preserve capital and minimize downside risk, with investment in debt and government instruments.

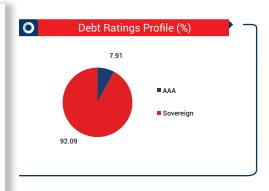
	Date of Inception	ר
07 th Dece	ember 2004	
ě	AUM (in Lakhs)	ך 🛑
68.97		
₹	NAV	ך 🛑
32.3410		
Ж	Fund Manager	ך 📕
Debt :	Manoj Bharadwaj	
<u>ат</u> р – Е	Benchmark Details	
Equity - 0 Debt - 10)% (NA); 0% (CRISIL Liquid)	
	Modified Duration	

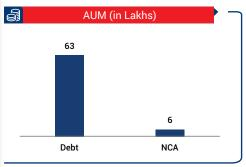
	Modified Duration	
Debt	& Money	
Marl	ket Instruments :	0.58

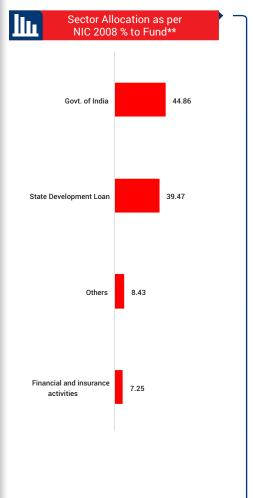
C	Asset Allocation	
	Approved (%)	Actual (%)
Gsec	00 - 75	47
Debt	25 - 100	37
MMI / Others	00 - 40	16

Performance Meter		
	Pension Floating Rate Fund (%)	Benchmark (%)
1 month	0.2	0.5
3 months	0.9	1.4
6 months	0.6	2.4
1 year	1.8	4.3
2 years	2.7	4.0
3 years	3.8	4.4
4 years	5.1	5.1
5 years	4.7	5.5
6 years	5.0	5.7
7 years	5.4	6.0
10 years	6.8	6.9
Inception	6.8	6.7

Portfolio		
Holdings	% to Fund	
G-Sec	47.02	
9.37% MAH SDL - 04.12.2023	20.30	
8.84% PN SDL - 11.06.2024	5.63	
8.90% MH SDL -19.12.2022	2.92	
8.92% RJ SDL - 21.11.2022	2.91	
8.51% PN SDL - 10.04.2023	2.86	
8.15% GOI FCI Bonds - 16.10.22	2.80	
6.13% GOI - 04.06.2028	2.46	
8.30% Fertilizer Co GOI - 07.12.23	2.20	
9.25% HR SDL 09.10.2023	2.10	
9.65% TN SDL - 12.03.2024	1.20	
Others	1.64	
Corporate Debt	37.31	
GOI FRB - 07.11.2024	37.31	
MMI	7.25	
NCA	8.43	







INDIVIDUAL FUND PENSION MONEY MARKET FUND II

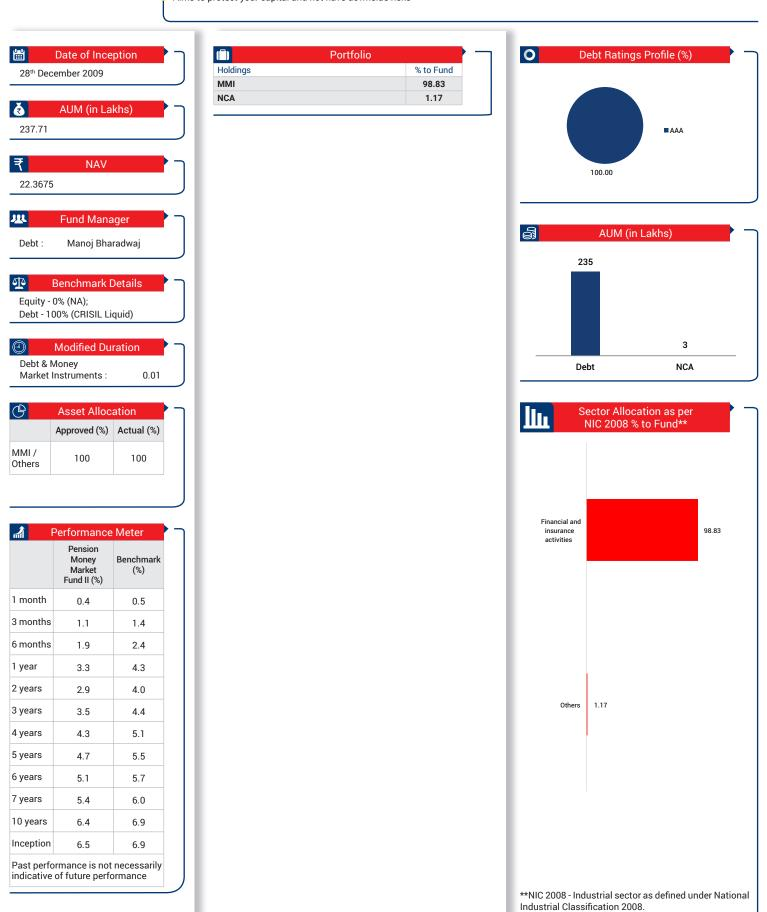
(ULIF-039-28/12/09-PNMNMKFND-107)

📱 Market Outlook 🔓 Fund Performance 🔓 Contents 🔓 Individual Funds 🔓 Group Funds 🚮 < 🔪 🖂



Investment Objective

Aims to protect your capital and not have downside risks



INDIVIDUAL FUND KOTAK ADVANTAGE MULTIPLIER FUND II

(ULIF-026-21/04/06-ADVMULFND2-107)



🖺 Market Outlook 🔓 Fund Performance 🔓 Contents 🗳 Individual Funds 🗳 Group Funds 🚮 🔇 🔪 🖂

Investment Objective

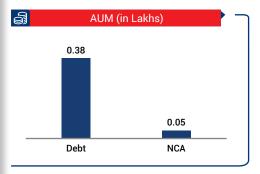
Aims for a high level of capital growth by holding a significant portion in equities. May experience high levels of shorter term volatility (downside risk).

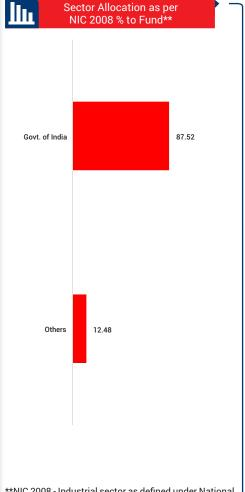
¨	Date of Ince	ption 🔹 🏲
21 st Ap	ril 2006	
ě	AUM (in La	khs)
0.44		
₹	NAV	
19.333	9	
Ж	Fund Mana	9
Equity : Debt :	Rohit Agar Manoj Bha	
Dest.	interioj bria	laanaj
শ্রু	Benchmark [Details
Equity -	50% (Nifty);	
	50% (Nifty); 0% (Crisil Com	posite Bond)
Debt - 5	i0% (Crisil Com	
Debt - 5	0% (Crisil Com Modified Du	
Debt - 5	0% (Crisil Com Modified Du	
Debt - 5	i0% (Crisil Com Modified Du Money	ration
Debt - 5	i0% (Crisil Com Modified Du Money	ration 3.89
Debt - 5	Modified Du Money Instruments :	ration 3.89
Debt - 5	Modified Du Modified Du Money Instruments : Asset Alloc	ration 3.89 ation
Debt - 5 Debt & Debt & Market	Modified Du Modified Du Money Instruments : Asset Alloc Approved (%)	ration 3.89 ation Actual (%)

Performance Meter		
	Kotak Advantage Multiplier Fund II (%)	Benchmark (%)
1 month	-0.7	-2.1
3 months	0.7	5.2
6 months	-1.7	-0.9
1 year	-2.7	-0.6
2 years	-0.7	13.3
3 years	0.6	10.7
4 years	2.2	10.4
5 years	1.8	9.5
6 years	2.1	9.8
7 years	2.3	9.8
10 years	3.3	10.1
Inception	4.1	9.3
	ormance is not of future perfo	

	Portfolio	
Holdings		% to Fund
G-Sec		87.52
7.17% GOI - 08.01.2028	}	79.89
9.20% GOI - 30.09.2030)	7.63
MMI		0.00
NCA		12.48







INDIVIDUAL FUND DISCONTINUED POLICY FUND

(ULIF-050-23/03/11-DISPOLFND-107)

🖺 Market Outlook 🔓 Fund Performance 🔓 Contents 🔓 Individual Funds 🔓 Group Funds 🚮 🔇 🔪 🖂

Investment Objective

Aims to provide secure returns to policies in the discontinued state, by investing in low-risk debt instruments.

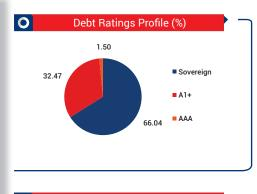
(Jal)	Data of Incention	-
23 rd Mar	Date of Inception	
ě	AUM (in Lakhs)	ך 🛑
61,145.2	8	
Ŧ	NAV	
20.6887	NAV	
Ж	Fund Manager	ך 🛑
Debt :	Manoj Bharadwaj	
	Benchmark Details	ך 📕
Debt - 10	00% (CRISIL Liquid)	J

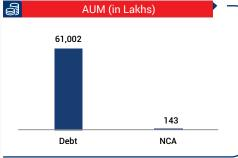
	Modified Dura	tion
Debt	& Money	
Mark	et Instruments :	0.41

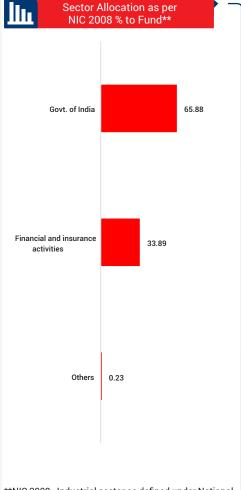
C	Asset Allocation	
	Approved (%)	Actual (%)
Gsec	60 - 100	66
MMI / Others	00 - 40	34

Performance Meter			
	Discontinued Policy Fund (%)	Benchmark (%)	
1 month	0.4	0.5	
3 months	1.1	1.4	
6 months	1.8	2.4	
1 year	2.5	4.3	
2 years	3.3	4.0	
3 years	3.7	4.4	
4 years	4.4	5.1	
5 years	4.7	5.5	
6 years	4.9	5.7	
7 years	5.2	6.0	
10 years	6.2	6.9	
Inception	6.5	7.1	
Past performance is not necessarily indicative of future performance			

Holdings	% to Fund
G-Sec	65.88
364 Days T Bill - 02.03.2023	17.49
6.84% GOI - 19.12.2022	11.87
364 Days T Bill - 20.04.2023	10.01
364 Days T Bill - 04.05.2023	5.57
364 Days T Bill - 25.05.2023	5.52
364 Days T Bill - 27.04.2023	4.78
364 Days T Bill - 05.01.2023	4.03
364 Days T Bill - 15.06.2023	2.35
364 Days T Bill - 12.04.2023	1.60
364 Days T Bill - 20.07.2023	1.56
Others	1.11
MMI	33.89
NCA	0.23









GROUP FUNDS

KOTAK GROUP PRUDENT FUND



🖺 Market Outlook 🔓 Fund Performance 🔓 Contents 🔓 Individual Funds 🗳 Group Funds 🚮 🔇 🔪 🖂 **KOTAK GROUP KOTAK GROUP KOTAK GROUP KOTAK GROUP** DYNAMIC FLOOR FUND **BALANCED FUND BOND FUND GILT FUND KOTAK GROUP MONEY KOTAK GROUP KOTAK GROUP SECURE KOTAK GROUP SHORT** MARKET FUND **TERM BOND FUND FLOATING RATE FUND CAPITAL FUND**

GROUP FUND KOTAK GROUP DYNAMIC FLOOR FUND

(ULGF-015-07/01/10-DYFLRFND-107)

🚡 Market Outlook 🔓 Fund Performance 🔓 Contents 🔓 Individual Funds 🔓 Group Funds 🚮 🔇 🔪 🖂

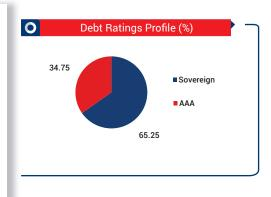
Investment Objective

Aims to provide stable long term inflation beating growth over the medium to longer term and defend capital against short term capital shocks. Is likely to out-perform traditional balanced or equity funds during sideways or falling markets and shadow the rising equity markets.

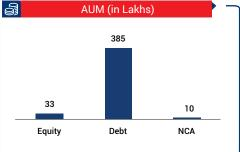
	Date of Ince	ntion	
	nuary 2010	ption	
428.61	AUM (in La	khs)	
428.01			_
₹	NAV		- (
33.093	2		
ж	Fund Mone		-
Equity:		anawala	[
Debt :	Manoj Bha	radwaj	
শ্রু	Benchmark [)etails	
	/ - 30% (Nifty)		
Debt -	70% (Crisil Cor	nposite Bon	d)
	Modified Du	ration	
Debt & Market	Money Instruments :	1.65	
IVIAIKEL	instruments .	1.05	_
C	Asset Alloc	ation	- (
	Approved (%)	Actual (%)	
Equity	00 - 60	8	
Gsec / Debt	00 - 100	71	
MMI / Others	00 - 40	21	


.	Performance Meter		
	Kotak Group Dynamic Floor Fund (%)	Benchmark (%)	
1 month	-0.3	-1.4	
3 months	1.8	3.9	
6 months	0.1	-0.5	
1 year	1.0	0.1	
2 years	3.6	9.3	
3 years	1.4	9.0	
4 years	4.0	9.5	
5 years	3.5	8.4	
6 years	4.3	8.6	
7 years	5.3	8.9	
10 years	6.0	9.3	
Inception	5.8	8.6	
Past performance is not necessarily indicative of future performance			

🗐 Portfolio	
Holdings	% to Fund
Equity	7.74
Reliance Industries Ltd	0.54
ICICI Bank Ltd.	0.49
Infosys Ltd.	0.44
I T C Ltd.	0.38
SBI ETF Nifty Bank	0.36
Housing Development Finance Corp. Ltd.	0.34
HDFC Bank Ltd.	0.32
Larsen And Toubro Ltd.	0.32
Hindustan Unilever Ltd	0.29
Bharti Airtel Ltd.	0.27
Tata Consultancy Services Ltd.	0.27
ICICI Prudential Bank ETF Nifty Bank Index	0.26
Kotak Banking ETF - Dividend Payout Option	0.22
Asian Paints Ltd	0.19
Maruti Suzuki India Ltd	0.19
Sun Pharmaceuticals Ltd	0.17
Axis Bank Ltd.	0.17
Bajaj Finance Ltd	0.15
Mahindra & Mahindra Ltd	0.15
Titan Industries Ltd	0.13
Others	2.09
G-Sec	58.65
7.37% GOI - 16.04.2023	23.42
6.18% GOI - 04.11.2024	11.47
6.79% GOI - 15.05.2027	11.44
8.15% GOI FCI Bonds - 16.10.22	4.67
9.20% GOI - 30.09.2030	2.58
1.44% INFLATION INDEX GS 2023	1.56
7.65% RJ SDL - 29.11.2027	0.41
6.67% GOI - 17.12.2050	0.36
7.62% KA SDL - 01.11.2027	0.26
7.26% HR SDL 28.06.2027	0.25
Others	2.24
Corporate Debt	12.57
9.30% PGC - 28.06.2023	2.96
8.90% PFC - 18.03.2028	2.46
8.63% REC - 25.08.2028	2.45
7.85% PFC - 03.04.2028	2.36
7.62% EXIM- 01.09.2026	2.34
MMI	18.66
NCA	2.38



kotak life





GROUP FUND KOTAK GROUP BALANCED FUND

(ULGF-003-27/06/03-BALFND-107)

🖺 Market Outlook 🔓 Fund Performance 🔓 Contents 🔓 Individual Funds 🔓 Group Funds 🚮 🔇 🔪 🖂

Investment Objective

Aims for moderate growth by holding a diversified mix of equities and fixed interest instruments. May also be susceptible to moderate levels of shorter-term volatility (downside risk).

*	Date of Ince	ption	-
27 th Ju	ne 2003		
			_
ě	AUM (in La	khs)	-
1,45,55	5.86		
₹	NAV		-
102.21	46		
Щ	Fund Mana	<u> </u>	
Equity Debt :	: Rohit Agar Manoj Bha		
			_
ন্ত	Benchmark [Details	-
	y - 60% (BSE 10		
Debt	- 40% (Crisil Cor	nposite Bon	d)
\bigcirc	Modified Du	ration	-
	Money	lation	
	Instruments :	3.58	
Ÿ	Asset Alloc	ation	-
	Approved (%)	Actual (%)	
Equity	30 - 60	58	
Gsec /	20 - 70	33	

Performance Meter			
	Kotak Group Balanced Fund (%)	Benchmark (%)	
1 month	-1.6	-2.3	
3 months	7.1	6.6	
6 months	-0.1	-0.3	
1 year	0.1	-0.2	
2 years	16.0	15.8	
3 years	12.1	11.9	
4 years	11.9	10.9	
5 years	10.1	9.9	
6 years	10.3	10.3	
7 years	10.6	10.4	
10 years	11.7	10.6	
Inception	12.8	11.5	
Past performance is not necessarily indicative of future performance			

20 - 70

00 - 40

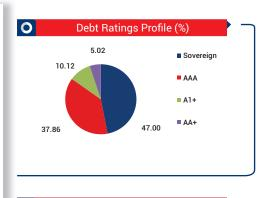
Debt

MML/

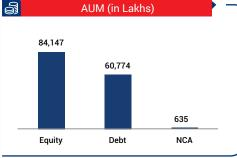
Others

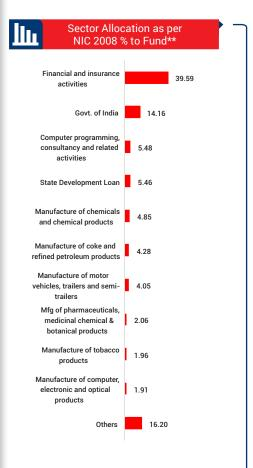
9

Doutfalia	
Dertfolio Portfolio Holdings	% to Fund
Equity	57.81
ICICI Bank Ltd.	4.81
Reliance Industries Ltd	3.81
Infosys Ltd.	3.46
Axis Bank Ltd.	2.37
Maruti Suzuki India Ltd	2.07
State Bank of India.	1.97
I T C Ltd.	1.96
Hindustan Unilever Ltd	1.78
Bajaj Finance Ltd	1.74
HDFC Bank Ltd.	1.69
SBI ETF Nifty Bank	1.62
UltraTech Cement Ltd.	1.58
Larsen And Toubro Ltd.	1.38
ICICI Prudential Bank ETF Nifty Bank Index	1.49
Mahindra & Mahindra Ltd	1.48
	1.43
Kotak Banking ETF - Dividend Payout Option	1.41
Tata Consultancy Services Ltd. Bharti Airtel Ltd.	1.33
SBI Life Insurance Company Ltd.	1.19
S R F Ltd.	1.14
Others G-Sec	18.21 22.19
7.26% GOI - 22.08.2032	3.10
7.38% GOI - 20.06.2027	3.09
6.54% GOI - 17.01.2032	2.90
	1.75
6.24% MH SDL - 11.08.2026	
7.10% GOI - 18.04.2029	1.50
7.61% GOI - 09.05.2030	1.04
8.54% REC - 15.11.2028	0.67
1.44% INFLATION INDEX GS 2023	0.59
7.08% MP SDL - 09.03.2029	0.58
6.45% REC - 07.01.2031	0.57
Others Corporate Debt	6.40
7.38% Cholamandalam Invest and Fin co Ltd -	10.62
31.07.2024	1.06
6.99% IRFC - 04.06.2041	0.98
5.65% Bajaj Finance Ltd - 10.05.2024	0.80
7.05% Embassy Office Parks REIT - 18.10.2026	0.71
8.56% REC - 29.11.2028	0.67
7.34% NHB - 07.08.2025	0.60
8.55% HDFC - 27.03.2029	0.59
7.28% HDFC - 01.03.2024	0.50
7.40% Muthoot Finance Ltd - 05.01.2024	0.46
6.25% Cholamandalam Invest and Fin co Itd - 21.02.2024	0.40
Others	3.84
MMI	8.94



kotak life





GROUP FUND

KOTAK GROUP BOND FUND (ULGF-004-15/04/04-BNDFND-107)

🔓 Market Outlook 🔓 Fund Performance 🔓 Contents 🔓 Individual Funds 🔓 Group Funds 🚮 🔇 🔪 🖂

NCA

kotak life

Investment Objective

Returns will be in line with those of fixed interest instruments, and may provide little protection against unexpected inflation increases. Will preserve capital and minimize downside risk, with investment in debt and government instruments.

1.37


🛗 Date of Inception
15 th April 2004
AUM (in Lakhs)
2,45,568.97
45.8307
👭 Fund Manager
Debt : Manoj Bharadwaj
Benchmark Details
Equity - 0% (NA) Debt - 100% (Crisil Composite Bond)
Modified Duration
Debt & Money
Market Instruments : 3.44

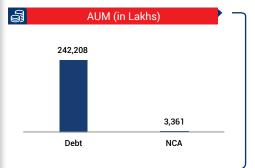
C	Asset Allocation		
	Approved (%)	Actual (%)	
Gsec	00 - 75	51	
Debt	25 - 100	28	
MMI / Others	00 - 40	21	

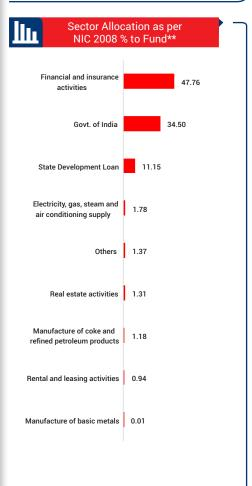
1	Performance Meter		
	Kotak Group Bond Fund (%)	Benchmark (%)	
1 month	-0.4	-0.4	
3 months	1.6	2.0	
6 months	0.3	0.0	
1 year	0.4	1.0	
2 years	3.1	3.4	
3 years	5.9	6.0	
4 years	8.3	7.9	
5 years	6.6	6.4	
6 years	6.7	6.6	
7 years	7.5	7.3	
10 years	8.2	7.9	
Inception	8.6	6.7	

	Holdings	% to Fund
·	G-Sec	50.70
	6.54% GOI - 17.01.2032	9.38
	7.38% GOI - 20.06.2027	7.55
)	7.26% GOI - 22.08.2032	6.85
	7.10% GOI - 18.04.2029	5.56
וו	6.24% MH SDL - 11.08.2026	2.61
J	8.54% REC - 15.11.2028	1.64
	6.45% REC - 07.01.2031	1.49
1	7.08% MP SDL - 09.03.2029	1.42
	6.99% UP SDL - 27.10.2031	1.18
J	7.05% AP SDL 01.09.2035	0.96
	Others	12.05
1	Corporate Debt	27.79
	7.38% Cholamandalam Invest and Fin co Ltd - 31.07.2024	2.22
·	8.55% HDFC - 27.03.2029	1.57
1	7.09% HDB Financial services Ltd - 17.04.2023	1.54
	8.56% REC - 29.11.2028	1.52
J	7.34% NHB - 07.08.2025	1.50
	5.65% Bajaj Finance Ltd - 10.05.2024	1.47
۱.	6.25% Cholamandalam Invest and Fin co ltd - 21.02.2024	1.47
	7.05% Embassy Office Parks REIT - 18.10.2026	1.31
	5.10% Sundaram Finance - 01.12.2023	1.10
	7.40% Muthoot Finance Ltd - 05.01.2024	0.90
	Others	13.18
	MMI	20.14

Portfolio







GROUP FUND

KOTAK GROUP GILT FUND (ULGF-002-27/06/03-GLTFND-107)

🔓 Market Outlook 🔓 Fund Performance 🔓 Contents 🗳 Individual Funds 🗳 Group Funds 🚮 🔇 🔪 🖂

kotak life

Investment Objective

Returns will be in line with those of fixed interest instruments, and may provide little protection against unexpected inflation increases. Will preserve capital and minimize downside risk, with investment in debt and government instruments.

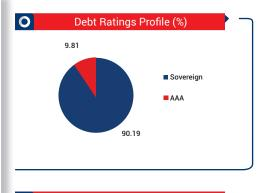
	Date of Inception	ר
27 th June	2003	
ě	AUM (in Lakhs)	• ר
12,048.02	2	
₹	NAV	ר 🕨
40.4298		
Ж	Fund Manager	ך ا
Debt :	Manoj Bharadwaj	J
STA B	enchmark Details	
Equity -	0% (NA) 00% (IBEX)	

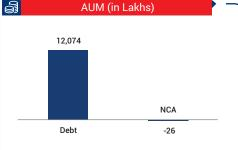
	Modified Durat	tion
Debt	: & Money	
Mar	ket Instruments :	4.43

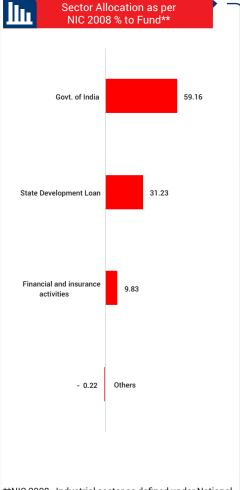
\bigcirc	Asset Allocation	
	Approved (%)	Actual (%)
Gsec	80 - 100	90
MMI / Others	00 - 20	10

Performance Meter		
	Kotak Group Gilt Fund (%)	Benchmark (%)
1 month	-0.3	-0.4
3 months	1.9	2.1
6 months	0.5	0.3
1 year	0.6	0.9
2 years	2.7	3.0
3 years	5.2	5.5
4 years	7.9	7.8
5 years	6.2	6.6
6 years	6.3	6.7
7 years	7.2	7.4
10 years	8.0	8.1
Inception	7.5	7.4
	rmance is not of future perfo	

Portfolio	
Holdings	% to Fund
G-Sec	90.38
7.38% GOI - 20.06.2027	12.97
7.26% GOI - 22.08.2032	8.25
6.54% GOI - 17.01.2032	7.15
6.24% MH SDL - 11.08.2026	5.29
7.08% MP SDL - 09.03.2029	4.44
7.10% GOI - 18.04.2029	4.36
7.69% GOI - 17.06.2043	4.24
GOI FRB - 22.09.2033	4.20
7.16% GOI - 20.09.2050	3.27
7.65% TN SDL -06.12.2027	3.25
Others	32.96
MMI	9.83
NCA	-0.22







GROUP FUND KOTAK GROUP FLOATING RATE FUND

(ULGF-005-07/12/04-FLTRFND-107)

🖞 Market Outlook 🖞 Fund Performance 🗳 Contents 🖞 Individual Funds 🗳 Group Funds 🚮 🔇 🔪 🖂

kotak life

Investment Objective

Returns will be in line with those of fixed interest instruments, and may provide little protection against unexpected inflation increases Will preserve capital and minimize downside risk, with investment in debt and government instruments.

(Unit)	Data of Incention	
	Date of Inception	
07 Dec		
ě	AUM (in Lakhs)	
10,180.	50	
₹	NAV	ר 🖊
34.8013	3	
Ж	Fund Manager	ך י
Debt :	Manoj Bharadwaj	
<u>1</u>	Benchmark Details	
	- 0% (NA)	
	r - 0% (NA) 100% (CRISIL Liquid)	
	r - 0% (NA) 100% (CRISIL Liquid) Modified Duration	

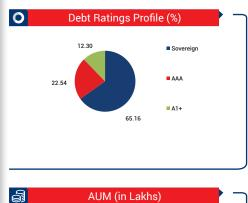
Asset Allocation		
	Approved (%)	Actual (%)
Gsec	00 - 75	27
Debt	25 - 100	45
MMI / Others	00 - 40	28

0.38

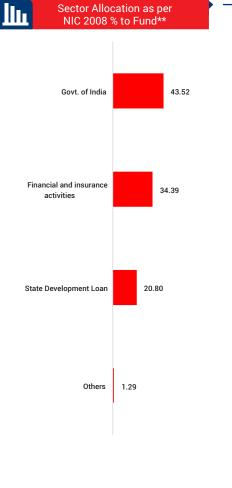
Market Instruments :

Performance Meter		
	Kotak Group Floating Rate Fund (%)	Benchmark (%)
1 month	0.4	0.5
3 months	1.3	1.4
6 months	1.3	2.4
1 year	2.6	4.3
2 years	3.3	4.0
3 years	4.3	4.4
4 years	5.6	5.1
5 years	5.2	5.5
6 years	5.5	5.7
7 years	5.9	6.0
10 years	7.3	6.9
Inception	7.2	6.7

Portfolio	
Holdings	% to Fund
G-Sec	26.64
9.37% MAH SDL - 04.12.2023	9.74
8.92% RJ SDL - 21.11.2022	4.04
8.62% MAH SDL - 20.02.2023	1.98
8.84% PN SDL - 11.06.2024	1.84
8.30% Fertilizer Co GOI - 07.12.23	1.42
8.15% GOI FCI Bonds - 16.10.22	1.07
8.68% GJ SDL - 06.02.2023	1.05
8.28% GOI - 21.09.2027	1.02
6.84% GOI - 19.12.2022	0.98
5.22% GOI - 15.06.2025	0.87
Others	2.62
Corporate Debt	44.55
GOI FRB - 07.11.2024	30.33
GOI FRB - 22.09.2033	7.34
HDB Financial services Ltd FBIL MIBOR 3M - 20.10.2022	6.88
MMI	27.51
NCA	1.29








GROUP FUND KOTAK GROUP MONEY MARKET FUND

(ULGF-001-27/06/03-MNMKFND-107)

🖺 Market Outlook 🔓 Fund Performance 🔓 Contents 🗳 Individual Funds 🗳 Group Funds 🚮 🔇 🔪 🖂





≙ <u>∎</u>	Benchmark Details
Equ	uity - 0% (NA)
Del	ot - 100% (CRISIL Liquid)

	Modified Duration	
Deb	ot & Money	
Ma	rket Instruments :	0.00
Ivia	ket instruments .	0.00

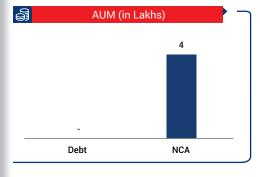
œ	Asset Allocation	
	Approved (%)	Actual (%)
MMI / Others	100	100


Performance Meter		
	Kotak Group Money Market Fund (%)	Benchmark (%)
1 month	-0.1	0.5
3 months	-0.2	1.4
6 months	0.4	2.4
1 year	0.6	4.3
2 years	6.0	4.0
3 years	9.0	4.4
4 years	7.4	5.1
5 years	6.9	5.5
6 years	6.5	5.7
7 years	6.4	6.0
10 years	n.a	n.a
Inception	6.9	6.8
	ormance is not of future perfo	

Will protect capital and not have downside risks.

	Portfolio
Holdings	% to Fund
MMI	0.00
NCA	100.00

0	Debt Ratings Profile (%)	_
	■AAA 100.00	





GROUP FUND KOTAK GROUP SECURE CAPITAL FUND


(ULGF-016-12/04/11-SECCAPFND-107)

📱 Market Outlook 🔓 Fund Performance 📲 Contents 🔓 Individual Funds 🗳 Group Funds 🚮 < 📡

kotak life

Investment Objective

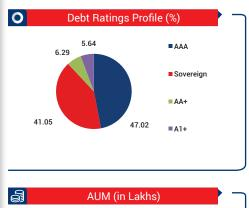
The portfolio will consist of highly rated debt instruments including corporate debt and infrastructure debt assets as defined in the IRDA regulations, Government securities and short term investments.

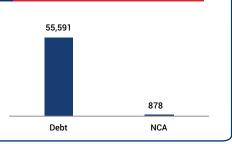


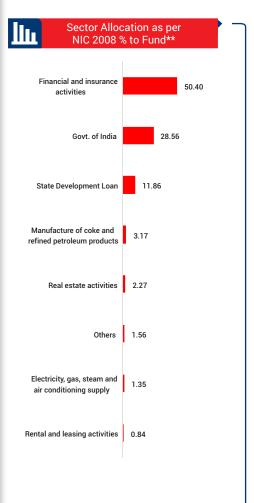
Ċ	Asset Alloc	ation	
	Approved (%)	Actual (%)	
Gsec	00 - 75	47	
Debt	25 - 100	36	
MMI / Others	00 - 40	17	

	Kotak Group Secure Capital Fund (%)	Benchmark (%)
1 month	-0.4	-0.4
3 months	1.6	2.0
6 months	0.2	0.0
1 year	0.2	1.0
2 years	2.9	3.4
3 years	5.7	6.0
4 years	8.1	7.9
5 years	6.4	6.4
6 years	6.6	6.6
7 years	7.3	7.3
10 years	8.0	7.9
Inception	8.4	7.9

Portfolio	
Holdings	% to Fund
G-Sec	46.62
7.26% GOI - 22.08.2032	8.52
7.10% GOI - 18.04.2029	6.97
6.54% GOI - 17.01.2032	6.51
6.24% MH SDL - 11.08.2026	2.50
6.45% REC - 07.01.2031	2.16
6.99% UP SDL - 27.10.2031	1.89
8.54% REC - 15.11.2028	1.88
7.38% GOI - 20.06.2027	1.57
7.05% AP SDL 01.09.2035	0.96
7.05% TS SDL -01.09.2035	0.85
Others	12.81
Corporate Debt	36.43
7.09% HDB Financial services Ltd - 17.04.2023	3.05
6.83% HDFC - 08.01.2031	2.53
7.05% Embassy Office Parks REIT - 18.10.2026	2.27
7.38% Cholamandalam Invest and Fin co Ltd - 31.07.2024	2.23
6.25% Cholamandalam Invest and Fin co ltd - 21.02.2024	2.17
7.34% NHB - 07.08.2025	2.07
5.65% Bajaj Finance Ltd - 10.05.2024	1.95
8.55% HDFC - 27.03.2029	1.90
8.56% REC - 29.11.2028	1.55
5.78% HDFC - 25.11.2025	1.15
Others	15.56
MMI	15.40
NCA	1.56







GROUP FUND KOTAK GROUP SHORT TERM BOND FUND

(ULGF-018-18/12/13-SHTRMBND-107)

🖞 Market Outlook 🔓 Fund Performance 🔓 Contents 🗳 Individual Funds 🗳 Group Funds 🚮 🔇 🔪 🖂



Investment Objective

Will generate stable returns through investments in a suitable mix of debt and money market instruments.

Date of Inception
19 th October 2015
AUM (in Lakhs)
46,024.53
15.1709
😃 Fund Manager
Debt : Manoj Bharadwaj
At Banchmark Dataila
Benchmark Details
Modified Duration

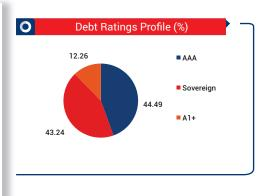
Debt & Money Market Instruments : 1.24

C	Asset Allocation	
	Approved (%)	Actual (%)
Gsec	00 - 50	30
Debt	25 - 75	40
MMI / Others	10 - 75	30

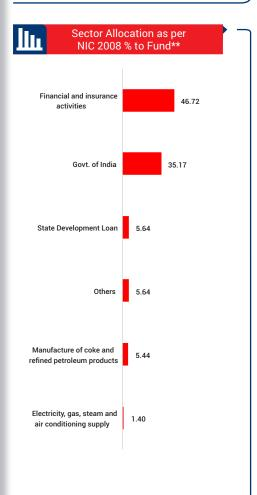
Kotak Group	
Short Term Bond Fund (%)	Benchmark (%)
0.0	-0.1
1.2	1.5
0.6	0.7
1.6	2.7
3.1	4.3
4.6	6.2
6.1	7.3
5.5	6.7
5.8	6.8
n.a	n.a
n.a	n.a
6.2	7.2
	1.2 0.6 1.6 3.1 4.6 6.1 5.5 5.8 n.a n.a

Past performance is not necessarily indicative of future performance

🗐 Portfolio	
Holdings	% to Fund
G-Sec	30.02
5.74% GOI - 15.11.2026	9.25
7.32% GOI - 28.01.2024	5.45
6.18% GOI - 04.11.2024	4.27
8.22% TN SDL - 13.05.2025	3.32
5.63% GOI - 12.04.2026	1.96
GOI FRB - 22.09.2033	1.92
7.38% GOI - 20.06.2027	1.09
9.37% MAH SDL - 04.12.2023	0.89
9.50% GJ SDL - 11.09.2023	0.44
7.59% GOI - 11.01.2026	0.44
Others	0.98
Corporate Debt	39.57
07.17% RIL - 07.11.22	5.44
7.40% REC - 26.11.2024	5.44
6.65% HUDCO - 15.06.2023	5.40
5.44% NABARD - 05.02.2024	4.55
5.14% NABARD - 31.01.2024	4.22
7.35% Bajaj Finance Ltd - 10.11.2022	3.64
5.10% Sundaram Finance - 01.12.2023	1.69
7.09% HDB Financial services Ltd - 17.04.2023	1.50
5.45% NTPC - 15.10.2025	1.40
7.85% PFC - 03.04.2028	1.34
Others	4.96
ММІ	24.77
NCA	5.64







GROUP FUND KOTAK GROUP PRUDENT FUND

(ULGF-019-04/07/17-KGPFFND-107)

🚡 Market Outlook 🔓 Fund Performance 🔓 Contents 🔓 Individual Funds 🔓 Group Funds 🚮 🔇 🔪 🖂

Investment Objective

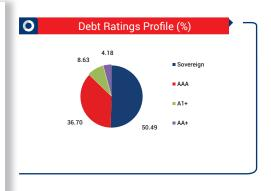
Aims to provide enhanced long term returns by taking a moderate exposure to equity and equity related securities and active management of a fixed income portfolio.

	Date of Incept	tion 🔰 🗖
01 st June	2018	
₹	AUM (in Lakh	ıs)
23,139.6	2	
₹	NAV	
14.4226		
<u>111</u>	Fund Manage	er 🔁 🗖
Equity :	Rohit Agarwa	
Debt :	Manoj Bhara	idwaj
	on ohm orly Do	toilo
<u>₽</u> ₽ E	lenchmark De	talls
20% BSE 10	00 & 80% Crisil Co	omposite Bond
	Modified Dura	tion 🔷 🗖
Debt & M		
Market Ir	nstruments :	3.30

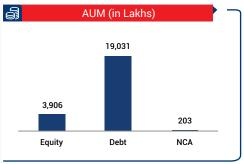
B	Asset Allocation	
	Approved (%)	Actual (%)
Equity	00 - 20	17
Gsec / Debt	40 - 100	58
MMI / Others	00 - 40	25

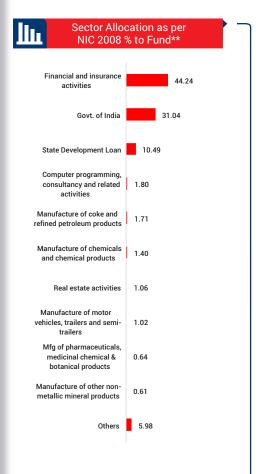
Performance Meter		
	Kotak Group Prudent Fund (%)	Benchmark (%)
1 month	-0.8	-1.0
3 months	3.2	3.5
6 months	0.5	-0.1
1 year	0.3	0.7
2 years	6.7	7.5
3 years	7.3	8.1
4 years	9.2	9.1
5 years	ears n.a n.a	
6 years	n.a	n.a
7 years	n.a	n.a
10 years	n.a	n.a
Inception	8.8	8.6
Past performance is not necessarily indicative of future performance		

📄 Portfolio	
loldings	% to Fund
Equity	16.88
ICICI Bank Ltd.	1.40
Reliance Industries Ltd	1.07
Infosys Ltd.	1.06
Axis Bank Ltd.	0.75
T C Ltd.	0.61
State Bank of India.	0.59
Maruti Suzuki India Ltd	0.59
HDFC Bank Ltd.	0.57
Bajaj Finance Ltd	0.53
UltraTech Cement Ltd.	0.52
SBI ETF Nifty Bank	0.49
Tata Consultancy Services Ltd.	0.46
Hindustan Unilever Ltd	0.44
Larsen And Toubro Ltd.	0.42
Kotak Banking ETF - Dividend Payout Option	0.41
Mahindra & Mahindra Ltd	0.35
Bharti Airtel Ltd.	0.34
ICICI Prudential Bank ETF Nifty Bank Index	0.33
S R F Ltd.	0.32
SBI Life Insurance Company Ltd.	0.31
Others	5.31
G-Sec	43.41
7.38% GOI - 20.06.2027	10.42
7.10% GOI - 18.04.2029	7.99
7.26% GOI - 22.08.2032	5.11
6.24% MH SDL - 11.08.2026	3.72
6.54% GOI - 17.01.2032	3.66
7.17% GOI - 08.01.2028	1.78
6.99% UP SDL - 27.10.2031	1.41
9.50% GJ SDL - 27.10.2023	1.41
6.85% NABARD - 21.03.2031	0.91
7.08% MP SDL - 09.03.2029	0.90
Others Corporate Debt	6.19 14.90
6.99% IRFC - 04.06.2041	3.26
6.25% Cholamandalam Invest and Fin co ltd -	1.35
21.02.2024	
7.34% NHB - 07.08.2025 7.38% Cholamandalam Invest and Fin co Ltd -	1.25
31.07.2024 7.05% Embassy Office Parks REIT - 18.10.2026	1.06
5.65% Bajaj Finance Ltd - 10.05.2024	1.00
7.40% Muthoot Finance Ltd - 05.01.2024	0.69
9.24% LIC Housing Finance - 30.09.2024	0.53
5.78% HDFC - 25.11.2025	0.55
8.56% REC - 29.11.2028	0.45
Others MMI	3.76 23.93
	23.93



kotak life





ANNEXURE



🖺 Market Outlook 🔓 Fund Performance 🔓 Contents 🔓 Individual Funds 🗳 Group Funds 🚮 🔇 🔪 🖂

The Break-up of Others is as given below

Equity	Classic Opportunities Fund
Others	31.93
SBI ETF Nifty Bank	1.45
Housing Development Finance Corp. Ltd.	1.32
Hero Honda Motors Ltd.	1.25
Asian Paints Ltd	1.16
J B Chemicals & Pharmaceuticals Ltd	1.06
Torrent Pharmaceuticals Ltd.	1.03
United Spirits Ltd	1.01
Sun Pharmaceuticals Ltd	1.01
V I P Industries Ltd.	1.00
Cummins India Ltd	0.99
Honeywell Automation India Ltd	0.99
Tata Steel Ltd.	0.99
Sharat Electronics Ltd.	0.98
P I Industries Ltd	0.97
HCL Technologies Ltd	0.97
Brigade Enterprises Ltd.	0.97
Apollo Hospitals Enterprise Ltd	0.95
Century Plyboards India Ltd	0.91
Wipro Ltd.	0.87
Cipla Ltd.	0.81
Astral Poly Technik Ltd	0.78
United Breweries LTD	0.77
Bandhan Bank Limited.	0.73
Balrampur Chini Mills Ltd	0.73
Tata Motors Ltd.	0.70
P N C Infratech Ltd	0.70
Tata Power Company Ltd	0.66
Dixon Technologies India Ltd	0.59
Jubilant Foodworks Ltd.	0.59
Vedant Fashions Ltd	0.55
	0.52
Ashok Leyland Ltd Polycab India Limited.	0.51
Angel Broking Ltd	0.49
Kotak IT ETF	0.46
CICI Prudential IT ETF	0.42
Zomato Ltd	0.34
Interglobe Aviation Ltd.	0.31
PVRLtd.	0.31
nfo Edge (India) Limited.	0.27
Navin Fluorine Intl. Ltd.	0.24
akshmi Machine Works Ltd.	0.23
Ambuja Cements Ltd	0.19
IndusInd Bank Ltd	0.19
Zensar Technologies Limited.	0.12

Equity	Balanced Fund
Others	17.93
Asian Paints Ltd	0.83
P I Industries Ltd	0.79
Sun Pharmaceuticals Ltd	0.77
J B Chemicals & Pharmaceuticals Ltd	0.76
Hero Honda Motors Ltd.	0.74
Titan Industries Ltd	0.73
V I P Industries Ltd.	0.71
Bandhan Bank Limited.	0.67
Honeywell Automation India Ltd	0.66
Cummins India Ltd	0.65
Venus Pipes and Tubes Ltd	0.64
Jindal Steel and Power Ltd	0.62
Bharat Electronics Ltd.	0.61
Bata India Ltd	0.57
United Breweries LTD	0.56
Crompton Greaves Consumer Electricals Limited.	0.54
Ashok Leyland Ltd	0.53
United Spirits Ltd	0.52
Somany Ceramics Ltd	0.51
Dixon Technologies India Ltd	0.48
Brigade Enterprises Ltd.	0.48
Housing Development Finance Corp. Ltd.	0.46
Balrampur Chini Mills Ltd	0.45
Apollo Hospitals Enterprise Ltd	0.45
Godrej Consumer Products Limited.	0.44
P V R Ltd.	0.44
Wipro Ltd.	0.40
Zomato Ltd	0.39
Hindalco Industries Ltd.	0.38
Cipla Ltd.	0.33
Ambuja Cements Ltd	0.30
Torrent Pharmaceuticals Ltd.	0.19
HCL Technologies Ltd	0.16
Zensar Technologies Limited.	0.14
Lakshmi Machine Works Ltd.	0.03

Equity	Frontline Equity Fund
Others	29.60
Venus Pipes and Tubes Ltd	1.38
Asian Paints Ltd	1.35
P I Industries Ltd	1.25
Hero Honda Motors Ltd.	1.24
Honeywell Automation India Ltd	1.21
J B Chemicals & Pharmaceuticals Ltd	1.20
V I P Industries Ltd.	1.18
Bandhan Bank Limited.	1.14
Sun Pharmaceuticals Ltd	1.14
Housing Development Finance Corp. Ltd.	1.09
Titan Industries Ltd	1.07
Cummins India Ltd	0.97
Bharat Electronics Ltd.	0.92
United Breweries LTD	0.92
United Spirits Ltd	0.85
Jindal Steel and Power Ltd	0.83
Bata India Ltd	0.82
Crompton Greaves Consumer Electricals Limited.	0.81
Ashok Leyland Ltd	0.80
Brigade Enterprises Ltd.	0.77
PVRLtd.	0.75
Somany Ceramics Ltd	0.73
Apollo Hospitals Enterprise Ltd	0.72
Balrampur Chini Mills Ltd	0.72
Dixon Technologies India Ltd	0.69
Godrej Consumer Products Limited.	0.67
Zomato Ltd	0.67
Hindalco Industries Ltd.	0.65
Wipro Ltd.	0.62
HCL Technologies Ltd	0.59
Cipla Ltd.	0.56
Ambuja Cements Ltd	0.52
Torrent Pharmaceuticals Ltd.	0.30
Zensar Technologies Limited.	0.22
Tata Motors Ltd.	0.21
Lakshmi Machine Works Ltd.	0.05

Equity	Kotak Opportunities Fund
Others	32.39
SBI ETF Nifty Bank	1.48
Housing Development Finance Corp. Ltd.	1.35
Hero Honda Motors Ltd.	1.26
Asian Paints Ltd	1.16
J B Chemicals & Pharmaceuticals Ltd	1.07
Torrent Pharmaceuticals Ltd.	1.04
United Spirits Ltd	1.02
Sun Pharmaceuticals Ltd	1.01
Cummins India Ltd	1.01
HCL Technologies Ltd	1.00
V I P Industries Ltd.	1.00
Honeywell Automation India Ltd	0.99
Tata Steel Ltd.	0.99
Bharat Electronics Ltd.	0.99
P I Industries Ltd	0.95
Brigade Enterprises Ltd.	0.97
Apollo Hospitals Enterprise Ltd	0.95
Century Plyboards India Ltd	0.93
Wipro Ltd.	0.90
United Breweries LTD	0.87
Cipla Ltd.	0.82
Astral Poly Technik Ltd	0.78
P N C Infratech Ltd	0.75
Bandhan Bank Limited.	0.75
Tata Motors Ltd.	0.71
Balrampur Chini Mills Ltd	0.71
Tata Power Company Ltd	0.64
Dixon Technologies India Ltd	0.60
Jubilant Foodworks Ltd.	0.56
Polycab India Limited.	0.54
Ashok Leyland Ltd	0.54
Angel Broking Ltd	0.48
Kotak IT ETF	0.48
Vedant Fashions Ltd	0.47
ICICI Prudential IT ETF	0.44
Zomato Ltd	0.34
Interglobe Aviation Ltd.	0.34
P V B Ltd.	0.31
Info Edge (India) Limited.	0.31
Navin Fluorine Intl. Ltd.	0.24
Lakshmi Machine Works Ltd.	0.24
Ambuja Cements Ltd IndusInd Bank Ltd	0.19
	0.19
Zensar Technologies Limited.	0.13

ANNEXURE



🖺 Market Outlook 🔓 Fund Performance 🔓 Contents 🗳 Individual Funds 🗳 Group Funds 🚮 🗶 🔪 🖂

The Break-up of Others is as given below

Equity K	otak Aggressive Growth Fund
Others	26.00
SBI Life Insurance Company Ltd.	1.96
Sun Pharmaceuticals Ltd	1.75
Housing Development Finance Corp. Ltd.	1.67
Asian Paints Ltd	1.62
P I Industries Ltd	1.31
Ashok Leyland Ltd	1.29
Godrej Consumer Products Limited.	1.24
Bharat Electronics Ltd.	1.23
Hero Honda Motors Ltd.	1.23
United Breweries LTD	1.16
Bandhan Bank Limited.	1.11
Bata India Ltd	1.11
Honeywell Automation India Ltd	1.09
Hindalco Industries Ltd.	1.08
Crompton Greaves Consumer Electricals	Limited. 1.04
Jindal Steel and Power Ltd	0.94
Apollo Hospitals Enterprise Ltd	0.82
Cummins India Ltd	0.80
Zomato Ltd	0.55
HCL Technologies Ltd	0.50
Torrent Pharmaceuticals Ltd.	0.47
ICICI Prudential IT ETF	0.46
Tata Steel Ltd.	0.39
TATA CONSUMER PRODUCTS LIMITED	0.38
Ambuja Cements Ltd	0.29
Tech Mahindra Ltd.	0.18
Wipro Ltd.	0.18
Cipla Ltd.	0.13

Equity	Kotak Dynamic Balanced Fund
Others	11.79
Brigade Enterprises Ltd.	1.03
Eicher Motors Ltd.	0.98
Dr Reddys Laboratories Ltd.	0.96
Max Financial Services Ltd	0.82
Shree Cement Ltd	0.81
Hindalco Industries Ltd.	0.78
HCL Technologies Ltd	0.76
Hero Honda Motors Ltd.	0.71
Bharat Petroleum Corporation Ltd	0.71
National Thermal Power Corporation L	td 0.65
HDFC Standard Life Insurance Compa	ny Ltd. 0.62
Nestle (India) Ltd	0.56
SBI Life Insurance Company Ltd.	0.51
ICICI Lombard General Insurance Com	pany Ltd. 0.48
P N C Infratech Ltd	0.47
Bajaj Auto Ltd	0.33
TATA CONSUMER PRODUCTS LIMITE	0.22
P I Industries Ltd	0.21
Britannia Industries Ltd	0.19

Equity	Pension Class	sic Opportunities Fund
Others		11.31
National Thermal Power Corpora	ation Ltd	1.66
Britannia Industries Ltd		1.56
Dr Reddys Laboratories Ltd.		1.50
Hero Honda Motors Ltd.		1.29
Cipla Ltd.		1.23
Jindal Steel and Power Ltd		1.17
Shree Cement Ltd		1.13
HDFC Standard Life Insurance C	ompany Ltd.	0.85
Asian Paints Ltd		0.51
Bharat Petroleum Corporation L	td	0.41

Equity	Guarantee Fund
Others	9.33
UltraTech Cement Ltd.	0.49
HCL Technologies Ltd	0.48
Nestle (India) Ltd	0.44
Tata Steel Ltd.	0.43
J S W Steel Ltd	0.42
Bajaj Finserv Ltd.	0.41
Cipla Ltd.	0.41
Adani Ports and Special Economic Zone Ltd	0.40
Hindalco Industries Ltd.	0.39
Tata Motors Ltd.	0.39
Grasim Industries Ltd.	0.36
Dr Reddys Laboratories Ltd.	0.35
Eicher Motors Ltd.	0.34
Oil & Natural Gas Corporation Ltd	0.34
Divis Laboratories Ltd	0.32
IndusInd Bank Ltd	0.31
Britannia Industries Ltd	0.31
Tech Mahindra Ltd.	0.31
Apollo Hospitals Enterprise Ltd	0.30
Bajaj Auto Ltd	0.29
Wipro Ltd.	0.28
TATA CONSUMER PRODUCTS LIMITED	0.25
SBI Life Insurance Company Ltd.	0.23
Hero Honda Motors Ltd.	0.22
UPL Ltd.	0.21
HDFC Standard Life Insurance Company Ltd.	0.20
Coal India Ltd	0.18
Shree Cement Ltd	0.16
Bharat Petroleum Corporation Ltd	0.15

Equity	Kotak Dynamic Growth Fund
Others	22.70
Asian Paints Ltd	1.11
Sun Pharmaceuticals Ltd	1.11
Titan Industries Ltd	1.00
J B Chemicals & Pharmaceuticals Ltd	1.00
Kotak Banking ETF - Dividend Payout Opt	ion 1.00
Hero Honda Motors Ltd.	0.95
V I P Industries Ltd.	0.94
Cummins India Ltd	0.92
Bandhan Bank Limited.	0.86
Somany Ceramics Ltd	0.82
Bharat Electronics Ltd.	0.81
United Breweries LTD	0.78
Jindal Steel and Power Ltd	0.78
Housing Development Finance Corp. Ltd.	0.77
Bata India Ltd	0.74
Dixon Technologies India Ltd	0.70
United Spirits Ltd	0.67
Honeywell Automation India Ltd	0.65
Venus Pipes and Tubes Ltd	0.64
Brigade Enterprises Ltd.	0.62
Balrampur Chini Mills Ltd	0.60
Crompton Greaves Consumer Electricals	Limited. 0.58
Godrej Consumer Products Limited.	0.57
PVRLtd.	0.56
Apollo Hospitals Enterprise Ltd	0.56
Zomato Ltd	0.50
Hindalco Industries Ltd.	0.49
Cipla Ltd.	0.42
Ambuja Cements Ltd	0.39
Wipro Ltd.	0.35
Torrent Pharmaceuticals Ltd.	0.24
Ashok Leyland Ltd	0.23
Zensar Technologies Limited.	0.20
HCL Technologies Ltd	0.09
Lakshmi Machine Works Ltd.	0.03

ANNEXURE



🖺 Market Outlook 🔓 Fund Performance 🔓 Contents 🗳 Individual Funds 🗳 Group Funds 🚮 < 🔪 🖂

The Break-up of Others is as given below

Equity	Pension Frontline Equity Fund
Others	16.62
State Bank of India.	1.83
Hindalco Industries Ltd.	1.75
Maruti Suzuki India Ltd	1.73
Bharat Petroleum Corporation Ltd	1.58
UltraTech Cement Ltd.	1.45
Shree Cement Ltd	1.42
Hero Honda Motors Ltd.	1.36
Dr Reddys Laboratories Ltd.	1.24
HCL Technologies Ltd	1.13
Housing Development Finance Corp. Ltd	l. 1.11
Britannia Industries Ltd	1.02
IndusInd Bank Ltd	0.63
HDFC Standard Life Insurance Company	Ltd. 0.37

Equity	Kotak Pension Opportunities Fund
Others	15.02
National Thermal Power Corporat	ion Ltd 1.68
Hindalco Industries Ltd.	1.49
Nestle (India) Ltd	1.44
Dr Reddys Laboratories Ltd.	1.43
Kotak Banking ETF - Dividend Pay	vout Option 1.19
Britannia Industries Ltd	1.16
Brigade Enterprises Ltd.	1.09
HCL Technologies Ltd	1.00
Eicher Motors Ltd.	0.97
Shree Cement Ltd	0.79
Hero Honda Motors Ltd.	0.69
Bharat Petroleum Corporation Ltd	0.68
Tech Mahindra Ltd.	0.62
HDFC Standard Life Insurance Co	mpany Ltd. 0.45
I T C Ltd.	0.35

Equity	Pension Guarantee Fund
Others	10.74
UltraTech Cement Ltd.	0.56
HCL Technologies Ltd	0.54
Nestle (India) Ltd	0.53
Tata Steel Ltd.	0.49
J S W Steel Ltd	0.47
Bajaj Finserv Ltd.	0.47
Cipla Ltd.	0.47
Adani Ports and Special Economic Zone Ltd	0.46
Hindalco Industries Ltd.	0.44
Tata Motors Ltd.	0.44
Grasim Industries Ltd.	0.41
Dr Reddys Laboratories Ltd.	0.41
Eicher Motors Ltd.	0.40
Oil & Natural Gas Corporation Ltd	0.38
Divis Laboratories Ltd	0.37
IndusInd Bank Ltd	0.36
Tech Mahindra Ltd.	0.35
Britannia Industries Ltd	0.35
Apollo Hospitals Enterprise Ltd	0.35
Bajaj Auto Ltd	0.33
Wipro Ltd.	0.32
TATA CONSUMER PRODUCTS LIMITED	0.29
SBI Life Insurance Company Ltd.	0.26
Hero Honda Motors Ltd.	0.26
UPL Ltd.	0.24
HDFC Standard Life Insurance Company Ltd.	0.23
Shree Cement Ltd	0.21
Coal India Ltd	0.21
Bharat Petroleum Corporation Ltd	0.17

Equity	Pension Balanced Fund II
Others	8.50
Bharat Petroleum Corporation Ltd	0.26
Power Grid Corporation of India Ltd	0.26
J S W Steel Ltd	0.21
Adani Ports and Special Economic Zone Ltd	0.20
Tata Motors Ltd.	0.18
Indian Oil Corporation Ltd.	0.18
Oil & Natural Gas Corporation Ltd	0.18
Grasim Industries Ltd.	0.16
IndusInd Bank Ltd	0.15
Divis Laboratories Ltd	0.12
TATA CONSUMER PRODUCTS LIMITED	0.11
Bajaj Auto Ltd	0.11
SBI Life Insurance Company Ltd.	0.10
UPL Ltd.	0.09
HDFC Standard Life Insurance Company Ltd.	0.09
Coal India Ltd	0.09

Equity	Kotak Group Balanced Fund
Others	18.21
J B Chemicals & Pharmaceuticals Ltd	0.89
Asian Paints Ltd	0.76
Titan Industries Ltd	0.76
Hero Honda Motors Ltd.	0.75
V I P Industries Ltd.	0.75
P I Industries Ltd	0.74
Honeywell Automation India Ltd	0.73
United Breweries LTD	0.70
Bandhan Bank Limited.	0.68
Crompton Greaves Consumer Electricals I	Limited. 0.67
Sun Pharmaceuticals Ltd	0.66
Venus Pipes and Tubes Ltd	0.63
Somany Ceramics Ltd	0.63
Cummins India Ltd	0.62
Dixon Technologies India Ltd	0.59
Bharat Electronics Ltd.	0.59
Bata India Ltd	0.56
Ashok Leyland Ltd	0.55
United Spirits Ltd	0.52
Balrampur Chini Mills Ltd	0.50
Jindal Steel and Power Ltd	0.50
Apollo Hospitals Enterprise Ltd	0.49
Brigade Enterprises Ltd.	0.47
P V R Ltd.	0.44
Godrej Consumer Products Limited.	0.43
Wipro Ltd.	0.39
Housing Development Finance Corp. Ltd.	0.39
Hindalco Industries Ltd.	0.38
Cipla Ltd.	0.33
Zomato Ltd	0.32
Ambuja Cements Ltd	0.31
Torrent Pharmaceuticals Ltd.	0.18
Zensar Technologies Limited.	0.16
HCL Technologies Ltd	0.14
Lakshmi Machine Works Ltd.	0.03

Disclaimer

🖫 Market Outlook 🔓 Fund Performance 🔓 Contents 🖺 Individual Funds 🖺 Group Funds 🚮 🔇 🔪 🖂



Disclaimer :

Though document is thoroughly researched & prepared by our fund experts, Kotak Mahindra Life Insurance Company Ltd however makes no warranties, representations, promises or statements that the information contained herein is clear, correct, precise or accurate. This document has been prepared for the purpose of providing an overview of KLI funds without taking account of any particular investor's objectives, financial situation or needs. You are therefore requested not to substitute this document with any professional opinion/advice and to use your discretion basis your financial objectives.

Risk factors :

- Unit Linked Life Insurance Products are different from traditional insurance products and are subject to the risk factors.
- The premium paid in Unit Linked Life Insurance Products are subject to investment risk associated with capital markets and the NAVs of the units may go up or down based on the performance of the fund and factors influencing the capital market and insured is responsible for his/her decisions.
- Kotak Life Insurance is only the name of the Insurance Company and the specified Unit Linked funds do not in any way indicate the quality of the contract, its future prospects or returns.
- · Please know the associated risks and the applicable charges from your insurance agent or the intermediary or policy document of the insurer.
- · Past performance of any of the funds is not indicative of their future prospects or returns.

About Us :

Kotak Mahindra Life Insurance Company Ltd.

Kotak Mahindra Life Insurance Company Limited (Kotak Life Insurance) is a 100% owned subsidiary of Kotak Mahindra Bank (Kotak). Kotak Life Insurance provides world-class insurance products with high customer empathy. Its product suite leverages the combined provess of protection and long term savings. Kotak Life Insurance is one of the fastest growing insurance companies in India and has covered over several million lives. For more information, please visit the company's website at https://www.kotaklife.com

Kotak Mahindra Group

Established in 1985, Kotak Mahindra Group is one of India's leading financial services conglomerate. In February 2003, Kotak Mahindra Finance Ltd. (KMFL), the Group's flagship company, received banking license from the Reserve Bank of India (RBI), becoming the first nonbanking finance company in India to convert into a bank - Kotak Mahindra Bank Ltd. The Group offers a wide range of financial services that encompass every sphere of life. From commercial banking, to stock broking, mutual funds, insurance and investment banking, the Group caters to the diverse financial needs of individuals and the corporate sector. The Group has a wide distribution network through branches and franchisees across India, and International Business Units. For more information, please visit the company's website at www.kotak.com

Trade Logo Disclaimer

Trade Logo displayed above belongs to Kotak Mahindra Bank Limited and is used by Kotak Mahindra Life Insurance Company Ltd. under license.

Kotak Mahindra Life Insurance Company Ltd; Regn. No.: 107, CIN: U66030MH2000PLC128503, Regd. Office: 2nd Floor, Plot # C- 12, G- Block, BKC, Bandra (E), Mumbai - 400 051.

Website: https://www.kotaklife.com WhatsApp: 9321003007 I Toll Free No. - 1800 209 8800